UNITED STATES SECURITIES AND EXCHANGE COMMISSION

Washington, D.C. 20549

FORM 10-K

x ANNUAL REPORT PURSUANT TO SECTION 13 OR 15(d) OF THE SECURITIES EXCHANGE ACT OF 1934

For the Fiscal Year Ended September 30, 2017

o TRANSITION REPORT PURSUANT TO SECTION 13 OR 15(d) OF THE SECURITIES EXCHANGE ACT OF 1934

For the transition period from to

Commission File Number 000-23554

INTL FCStone Inc.

(Exact name of registrant as specified in its charter)

Delaware

(State or other jurisdiction of incorporation or organization)

59-2921318

(I.R.S. Employer Identification No.)

708 Third Avenue, Suite 1500 New York, NY 10017 (Address of principal executive offices) (Zip Code)

(212) 485-3500

(Registrant's telephone number, including area code)
Securities registered under Section 12(b) of the Act:

Title of each class

Common Stock, \$0.01 par value

Name of each exchange on which registered

NASDAQ Global Market

Securities registered under Section 12(g) of the Act: None

Indicate by check mark if the registrant is a well-known seasoned issuer, as defined in Rule 405 of the Securities Act. Yes o No x

Indicate by check mark if the registrant is not required to file reports pursuant to Section 13 or Section 15(d) of the Act. Yes o No x

Indicate by check mark whether the registrant (1) has filed all reports required to be filed by Section 13 or 15(d) of the Securities Exchange Act of 1934 during the preceding 12 months (or for such shorter period that the registrant was required to file such reports), and (2) has been subject to such filing requirements for the past 90 days. Yes x No o

Indicate by check mark whether the registrant has submitted electronically and posted on its corporate Web site, if any, every Interactive Data File required to be submitted and posted pursuant to Rule 405 of Regulation S-T (§ 232.405 of this chapter) during the preceding 12 months (or for such shorter period that the registrant was required to submit and post such files). Yes x No o

Indicate by check mark if disclosure of delinquent filers pursuant to Item 405 of Regulation S-K (§ 229.405 of this chapter) is not contained herein, and will not be contained, to the best of registrant's knowledge, in definitive proxy or information statements incorporated by reference in Part III of this Form 10-K or any amendment to this Form 10-K. x

Indicate by check mark whether the registrant is a large accelerated filer, an accelerated filer, a non-accelerated filer, or smaller reporting company. See the definitions of "large accelerated filer," "accelerated filer" and "smaller reporting company" in Rule 12b-2 of the Exchange Act.

Large accelerated filer o Accelerated filer

Non-accelerated filer o Smaller reporting company o

Indicate by check mark whether the registrant is a shell company (as defined in Rule 12b-2 of the Exchange Act). Yes o No x

As of March 31, 2017, the aggregate market value of the common stock held by non-affiliates of the registrant was approximately \$496.2 million.

As of December 12, 2017, there were 18,766,085 shares of the registrant's common stock outstanding.

Document Incorporated by Reference

Certain portions of the definitive Proxy Statement for the Registrant's Annual Meeting of Stockholders to be held on February 14, 2018 are incorporated by reference into Part III of this Annual Report on Form 10-K.

INTL FCStone Inc.

Annual Report on Form 10-K for the Fiscal Year Ended September 30, 2017 $\,$

Table of Contents

	<u>Page</u>
<u>Business</u>	<u>3</u>
Risk Factors	<u>11</u>
Unresolved Staff Comments	<u>23</u>
<u>Properties</u>	<u>23</u>
<u>Legal Proceedings</u>	<u>23</u>
Mine Safety Disclosures	<u>24</u>
Market for Registrant's Common Equity, Related Stockholder Matters and Issuer Purchases of Equity Securities	<u>25</u>
Selected Financial Data	<u>27</u>
Management's Discussion and Analysis of Financial Condition and Results of Operations	<u>28</u>
Quantitative and Qualitative Disclosures about Market Risk	<u>60</u>
Financial Statements and Supplementary Data	<u>62</u>
Changes in and Disagreements with Accountants on Accounting and Financial Disclosure	<u>118</u>
Controls and Procedures	<u>118</u>
Other Information	<u>119</u>
Directors, Executive Officers and Corporate Governance	<u>120</u>
Executive Compensation	<u>120</u>
Security Ownership of Certain Beneficial Owners and Management and Related Stockholder Matters	<u>120</u>
Certain Relationships and Related Transactions, and Director Independence	<u>120</u>
Principal Accountant Fees and Services	<u>120</u>
Exhibits and Financial Statement Schedules	<u>121</u>
	<u>124</u>
	Risk Factors Unresolved Staff Comments Properties Legal Proceedings Mine Safety Disclosures Market for Registrant's Common Equity. Related Stockholder Matters and Issuer Purchases of Equity. Securities Selected Financial Data Management's Discussion and Analysis of Financial Condition and Results of Operations Quantitative and Qualitative Disclosures about Market Risk Financial Statements and Supplementary. Data Changes in and Disagreements with Accountants on Accounting and Financial Disclosure Controls and Procedures Other Information Directors, Executive Officers and Corporate Governance Executive Compensation Security Ownership of Certain Beneficial Owners and Management and Related Stockholder Matters Certain Relationships and Related Transactions, and Director Independence Principal Accountant Fees and Services

Cautionary Statement about Forward-Looking Statements

Certain statements in this report, other than purely historical information, including estimates, projections, statements relating to our business plans, objectives and expected operating results, and the assumptions upon which those statements are based, are "forward-looking statements" within the meaning of the Private Securities Litigation Reform Act of 1995, Section 27A of the Securities Act of 1933 and Section 21E of the Securities Exchange Act of 1934. Forward-looking statements are based on current expectations and assumptions that are subject to risks and uncertainties which may cause actual results to differ materially from the forward-looking statements. A detailed discussion of these and other risks and uncertainties that could cause actual results and events to differ materially from such forward-looking statements is included in the section entitled "Risk Factors" (refer to Part I, Item 1A). We undertake no obligation to update or revise publicly any forward-looking statements, whether as a result of new information, future events or otherwise.

PART I

Item 1. Business

Overview of Business and Strategy

We are a diversified global financial services organization providing execution, risk management and advisory services, market intelligence and clearing services across asset classes and markets around the world. Our global platform has a physical presence in key financial markets with regulatory approvals to execute both exchange-listed as well as over-the-counter instruments in the asset classes we are active in. These businesses are supported by our global infrastructure of regulated operating subsidiaries, our advanced technology platform and our team of more than 1,600 employees. Our customer-first approach differentiates us from large banking institutions, engenders trust, and has enabled us to establish leadership positions in a number of complex fields in financial markets around the world.

We serve more than 20,000 customers located in more than 130 countries on five continents. Our customers include commercial customers, asset managers, regional, national and introducing broker-dealers, insurance companies, brokers, institutional and professional investors, commercial and investment banks and governmental and non-governmental organizations. We believe our customers value us for our focus on their needs, our expertise and flexibility, our global reach, our ability to provide access to liquidity in hard to reach markets and opportunities, and our status as a well-capitalized and regulatory-compliant organization. Our 2016 acquisition of the Sterne Agee correspondent clearing and independent wealth management businesses has further expanded our ability to serve customers by providing us with a clearing capability in securities markets and a valuable foothold in the growing independent wealth management industry.

We believe we are well positioned to capitalize on key trends impacting the financial services sector. Among others, these trends include the impact of increased regulation on banking institutions and other financial services providers; increased consolidation, especially of smaller sub-scale financial services providers and independent securities clearing firms; the growing importance and complexity of conducting secure cross-border transactions; and the demand among financial institutions to transact with well-capitalized counterparties.

We engage in direct sales efforts to seek new customers, with a strategy of extending our services to potential customers who are similar in size and operations to our existing customer base. In executing this plan, we intend to both target new geographic locations and expand the services offered in current locations, where there is an unmet demand for our services particularly in areas where commodity price controls have been recently lifted. In addition, in select instances we pursue small to medium sized acquisitions in which we target customer-centric organizations to expand our product offerings and/or geographic presence.

Our strategy is to utilize a centralized and disciplined process for capital allocation, risk management and cost control, while delegating the execution of strategic objectives and day-to-day management to experienced individuals. This requires high quality managers, a clear communication of performance objectives and strong financial and compliance controls. We believe this strategy will enable us to build a scalable and significantly larger organization that embraces an entrepreneurial approach to business, supported and underpinned by strong central controls.

INTL FCStone Inc. is a Delaware corporation formed in October 1987.

Available Information

Our internet address is www.intlfcstone.com. Our annual reports on Form 10-K, quarterly reports on Form 10-Q, current reports on Form 8-K, statements of changes in beneficial ownership and press releases are available free of charge in the Investor Relations section of this website. Our website also includes information regarding our corporate governance, including our Code of Ethics, which governs our directors, officers and employees.

Capabilities

Clearing and Execution

We provide competitive and efficient clearing in all major futures and securities exchanges globally, as well as prime brokerage in all major foreign currency pairs and swap transactions. We provide "high touch" execution as well as electronic access through a wide variety of technology platforms in a number of critically important global markets. Asset and product types include listed futures and options on futures, equities, mutual funds, equity options, corporate, government and municipal bonds and unit investment trusts. We also provide global payments and treasury services in more than 175 countries to a broad array of commercial customers, including financial institutions, multi-national corporations, and governmental and charitable organizations. Finally, we provide clearing of foreign exchange transactions as well as for a wide range of over-the-counter products.

Advisory Services

We provide value-added advisory services across a variety of financial markets, including commodities, foreign currencies, interest rates, institutional asset management, and independent wealth management.

For commercial customers with exposure to commodities, foreign currencies and interest rates, we work through our proprietary Integrated Risk Management Program ("IRMP®") to systematically identify and quantify their risks and then develop strategic plans to effectively manage these risks with a view to protecting their margins and ultimately improving their bottom lines.

We also participate in the underwriting and trading of municipal securities in domestic markets as well as asset-backed securities in our Argentinean operations. Through our asset management activities, we leverage our specialist expertise in niche markets to provide institutional investors with tailored investment products. Through our acquisition of the Sterne Agee independent wealth management business, we provide advisory services to the growing retail investor market.

Physical Trading

We trade in a variety of physical commodities, primarily precious metals, as well as across the commodity complex, including energy commodities, grains, oil seeds, cotton, coffee, cocoa, edible oils and feed products. Through these trading activities, we have the ability to offer complex hedging structures as part of each physical contract to provide customers with enhanced price risk mitigation. We also offer customers efficient off-take or supply services, as well as logistics management.

OTC / Market-Making

We offer customers access to the over-the-counter ("OTC") markets for virtually all traded commodities, foreign currencies and interest rates, as well as for foreign securities in the U.S. For customers with commodity price and financial risk, our customized and complex OTC structures help mitigate those risks by integrating the processes of product design, execution of the underlying components of the structured risk product, transaction reporting and valuation.

By providing market-making and execution in a variety of financial products including commodity options, unlisted American Depository Receipts ("ADRs") and Global Depository Receipts ("GDRs"), foreign ordinary shares, and foreign currencies. In addition, we are an institutional dealer in fixed income securities including United States ("U.S.") Treasury, U.S. government agency, agency mortgage-backed and asset-backed securities.

Trading Revenues

In our business, we may act as principal in the purchase and sale of individual securities, currencies, commodities, or derivative instruments with our customers. These transactions may be offset simultaneously with another customer or counterparty, offset with similarly but not identical positions on an exchange, made from inventory, or aggregated with other purchases to provide liquidity intra-day, for a number of days, or in some cases even longer periods (during which fair value may fluctuate). In addition, in our Clearing and Execution Services segment, we operate a proprietary foreign exchange desk which arbitrages the futures and cash markets.

Operating Segments

We organize our business activities into five functional areas: Commercial Hedging, Global Payments, Securities, Physical Commodities and Clearing and Execution Services.

Commercial Hedging

We serve our commercial customers through our team of risk management consultants, providing a high-value-added service that we believe differentiates us from our competitors and maximizes the opportunity to retain our customers. Our risk management consulting services are designed to quantify and monitor commercial entities' exposure to commodity and financial risk. Upon assessing this exposure, we develop a plan to control and hedge these risks with post-trade reporting

against specific customer objectives. Our customers are assisted in the execution of their hedging strategies through a wide range of products from listed exchange-traded futures and options, to basic OTC instruments that offer greater flexibility and structured OTC products designed for customized solutions.

Our services span virtually all traded commodity markets, with the largest concentrations in agricultural and energy commodities (consisting primarily of grains, energy and renewable fuels, coffee, sugar, cotton, and food service) and base metals products listed on the London Metals Exchange ("LME"). Our base metals business includes a position as a Category One ring dealing member of the LME, providing execution, clearing and advisory services in exchange-traded futures and OTC products. We also provide execution of foreign currency forwards and options and interest rate swaps as well as a wide range of structured product solutions to our commercial customers who are seeking cost-effective hedging strategies. Generally, our customers direct their own trading activity, and our risk management consultants do not have discretionary authority to transact trades on behalf of our customers.

Within this segment, our risk management consultants organize their marketing efforts into customer industry product lines, and currently serve customers in the following areas:

Financial Agricultural & Energy

Agricultural -

- Grain elevator operators, grain merchandisers, traders, processors, manufacturers and end-users.
- Livestock production, feeding and processing, dairy and users of agricultural commodities in the food industry.
- Coffee, sugar and cocoa producers, processors and end-users.
- Global fiber, textile and apparel industry.

• Energy and renewable fuels -

- Producers, refiners, wholesalers, transportation companies, convenience store chains, automobile and truck fleet operators, industrial companies, railroads, and municipalities.
- Consumers of natural gas including some of the largest natural gas consumers in North America, including municipalities and large manufacturing firms, as well as major utilities.
- Ethanol and biodiesel producers and end-users.

Other -

- Lumber mills, wholesalers, distributors and end-users.
- Commercial entities seeking to hedge their foreign exchange exposures.

LME Metals

Commercial -

• Producers, consumers and merchants of copper, aluminum, zinc, lead, nickel, tin and other ferrous products.

Institutional -

Commodity trading advisors and hedge funds seeking clearing and execution of LME and NYMEX/COMEX base metal products.

Global Payments

We provide global payment solutions to banks and commercial businesses as well as charities and non-governmental organizations and government organizations. We offer payments services in more than 175 countries and 140 currencies, which we believe is more than any other payments solution provider, and provide competitive and transparent pricing.

Our proprietary FXecute global payments platform is integrated with a financial information exchange ("FIX") protocol. This FIX protocol is an electronic communication method for the real-time exchange of information, and we believe it represents one of the first FIX offerings for cross-border payments in exotic currencies. FIX functionality allows customers to view real time market rates for various currencies, execute and manage orders in real-time, and view the status of their payments through the easy-to-use portal.

Additionally, as a member of the Society for Worldwide Interbank Financial Telecommunication ("SWIFT"), we are able to offer our services to large money center and global banks seeking more competitive international payments services.

Through this single comprehensive platform and our commitment to customer service, we believe we are able to provide simple and fast execution, ensuring delivery of funds in any of these countries quickly through our global network of

approximately 300 correspondent banks. In this business, we primarily act as a principal in buying and selling foreign currencies on a spot basis. We derive revenue from the difference between the purchase and sale prices.

We believe our customers value our ability to provide exchange rates that are significantly more competitive than those offered by large international banks, a competitive advantage that stems from our years of foreign exchange expertise focused on smaller, less liquid currencies.

Securities

We provide value-added solutions that facilitate cross-border trading and believe our customers value our ability to manage complex transactions, including foreign exchange, utilizing our local understanding of market convention, liquidity and settlement protocols around the world. Our customers include U.S.-based regional and national broker-dealers and institutions investing or executing customer transactions in international markets and foreign institutions seeking access to the U.S. securities markets. We are one of the leading market makers in foreign securities, including unlisted ADRs, GDRs and foreign ordinary shares. We make markets in over 3,600 ADRs, GDRs and foreign ordinary shares, of which over 2,000 trade in the OTC market. In addition, we will, on request, make prices in more than 10,000 unlisted foreign securities. We are also a broker-dealer in Argentina where we are active in providing institutional executions in the local capital markets.

We act as an institutional dealer in fixed income securities, including U.S. Treasury, U.S. government agency, agency mortgage-backed and asset-backed securities to a customer base including asset managers, commercial bank trust and investment departments, broker-dealers and insurance companies.

We originate, structure and place debt instruments in the international and domestic capital markets. These instruments include complex asset-backed securities (primarily in Argentina) and domestic municipal securities. On occasion, we may invest our own capital in debt instruments before selling them. We also actively trade in a variety of international debt instruments as well as operate an asset management business in which we earn fees, commissions and other revenues for management of third party assets and investment gains or losses on our investments in funds and proprietary accounts managed either by our investment managers or by independent investment managers.

Physical Commodities

This segment consists of our physical Precious Metals trading and Physical Agricultural ("Ag") and Energy commodity businesses. In Precious Metals, we provide a full range of trading and hedging capabilities, including OTC products, to select producers, consumers, and investors. In our trading activities, we act as a principal, committing our own capital to buy and sell precious metals on a spot and forward basis.

In our Physical Ag & Energy commodity business, we act as a principal to facilitate financing, structured pricing and logistics services to clients across the commodity complex, including energy commodities, grains, oil seeds, cotton, coffee, cocoa, edible oils and feed products. We provide financing to commercial commodity-related companies against physical inventories. We use sale and repurchase agreements to purchase commodities evidenced by warehouse receipts, subject to a simultaneous agreement to sell such commodities back to the original seller at a later date.

Transactions where the sale and repurchase price are fixed upon execution, and meet additional required conditions, are accounted for as product financing arrangements, and accordingly no commodity inventory, purchases or sales are recorded. Transactions where the repurchase price is not fixed upon execution do not meet all the criteria to be accounted for as product financing arrangements and therefore are recorded as commodity inventory and purchases and sales.

We generally mitigate the price risk associated with commodities held in inventory through the use of derivatives. We do not elect hedge accounting under accounting principles generally accepted in the United States of America ("U.S. GAAP") in accounting for this price risk mitigation.

Clearing and Execution Services ("CES")

We provide competitive and efficient clearing and execution in all major futures and securities exchanges globally as well as prime brokerage in all major foreign currency pairs and swap transactions. Through our platform, customer orders are accepted and directed to the appropriate exchange for execution. We then facilitate the clearing of customers' transactions. Clearing involves the matching of customer' trades with the exchange, the collection and management of customer margin deposits to support the transactions, and the accounting and reporting of the transactions to customers.

As of September 30, 2017, we held \$2.2 billion in required customer segregated assets, which we believe makes us the third largest independent futures commission merchant ("FCM") in the United States not affiliated with a major financial institution or commodity intermediary, end-user or producer, as measured by required customer segregated assets. We seek to leverage our capabilities and capacity by offering facilities management or outsourcing solutions to other FCM's.

Following our acquisition of the Sterne Agee correspondent securities clearing business, we are an independent full-service provider to introducing broker-dealers ("IBD's") of clearing, custody, research, syndicated and security-based lending products

and services, including a proprietary technology platform which offers seamless connectivity to ensure a positive customer experience through the clearing and settlement process. Also as part of this transaction, we acquired Sterne Agee's independent wealth management business which offers a comprehensive product suite to retail customers nationwide. As a result we are one of the leading mid-market clearer's in the securities industry, with approximately 50 correspondent clearing relationships with over \$15 billion in assets under management or administration as of September 30, 2017.

In addition, we believe we are one of the largest non-bank prime brokers and swap dealers in the world. Through this offering, we provide prime brokerage foreign exchange ("FX") services to financial institutions and professional traders. We provide our customers with the full range of OTC products, including 24-hour a day execution of spot, forwards and options as well as non-deliverable forwards in both liquid and exotic currencies. We also operate a proprietary foreign exchange desk that arbitrages the exchange-traded foreign exchange markets with the cash markets.

Following the October 1, 2016 acquisition of ICAP plc's London-based EMEA oil voice brokerage business, we employ over 30 employees providing brokerage services across the fuel, crude and middle distillates markets with over 200 well known commercial and institutional customers throughout Europe, the Middle East and Africa.

Acquisition and Internal Subsidiary Consolidation during Fiscal Year 2017

ICAP's EMEA Oils Broking Business

Effective October 1, 2016, our wholly owned subsidiary, INTL FCStone Ltd ("IFL"), acquired the London-based EMEA oils business of ICAP plc. The business included over 30 front office employees across the fuel, crude, middle distillates, futures and options desks that have relationships with over 200 commercial and institutional customers throughout Europe, the Middle East and Africa. The purchase price included cash consideration of \$6.0 million paid directly to ICAP as well as incentive amounts payable to employees acquired based upon their continued employment.

Internal Subsidiary Consolidation

Effective July 1, 2017, we merged our wholly-owned regulated U.S. subsidiary, Sterne Agee & Leach, Inc., into our wholly owned regulated U.S. subsidiary, INTL FCStone Financial Inc. ("INTL FCStone Financial"), which is registered as both a broker-dealer and a FCM. As such, the assets, liabilities and equity of Sterne Agee & Leach, Inc. were transferred into INTL FCStone Financial.

Acquisition during Fiscal Year 2016

Sterne Agee

Effective July 1, 2016, we acquired all of the legacy independent brokerage and clearing businesses of Sterne Agee, LLC, a wholly-owned subsidiary of Stifel Financial Corp. Effective August 1, 2016, we acquired all of the legacy Registered Investment Advisor ("RIA") business of Sterne Agee, LLC. Pursuant to the two stock purchase agreements, we acquired Sterne Agee & Leach, Inc.; Sterne Agee Clearing, Inc.; Sterne Agee Financial Services, Inc.; Sterne Agee Asset Management, Inc. and Sterne Agee Investment Advisor Services, Inc. for cash consideration. The purchase price of \$45.0 million represents a discount to the allocation of fair value to the net assets of the Sterne entities acquired. The \$6.2 million discount in the purchase price as compared to the allocation of fair value to the net assets at closing has been reflected as a bargain purchase gain on the transaction within "gain on acquisition" in the Consolidated Income Statement for the year ended September 30, 2016.

Acquisition and Internal Subsidiary Consolidation during Fiscal Year 2015

G.X. Clarke & Co.

Effective January 1, 2015, we acquired all of the partnership interests of G.X. Clarke & Co. ("G.X. Clarke"), an SEC registered institutional dealer in fixed income securities. G.X. Clarke was based in New Jersey, transacted in U.S. Treasury, U.S. government agency and agency mortgage-backed securities, and was a member of the Financial Industry Regulatory Authority ("FINRA") with an institutional customer base consisting of asset managers, commercial bank trust and investment departments, broker-dealers, and insurance companies. The purchase price was equal to G.X. Clarke's net tangible book value at closing of \$25.9 million plus a premium of \$1.5 million, and up to an additional \$1.5 million over the next three years, subject to the achievement of certain profitability thresholds. In conjunction with the acquisition, the name of G.X. Clarke was changed to INTL FCStone Partners L.P.

Internal Subsidiary Consolidation

Effective July 1, 2015, we merged three of our wholly-owned regulated U.S. subsidiaries into our wholly owned regulated U.S. subsidiary, INTL FCStone Securities Inc., and the surviving entity was renamed INTL FCStone Financial Inc. As such, the assets, liabilities and equity of FCStone, LLC, INTL FCStone Partners L.P., and FCC Investments, Inc. were transferred into INTL FCStone Financial.

Competition

The international commodities and financial markets are highly competitive and rapidly evolving. In addition, these markets are dominated by firms with significant capital and personnel resources that are not matched by our resources. We expect these competitive conditions to continue in the future, although the nature of the competition may change as a result of ongoing changes in the regulatory environment. We believe that we can compete successfully with other commodities and financial intermediaries in the markets we seek to serve, based on our expertise, products and quality of consulting and execution services.

We compete with a large number of firms in the exchange-traded futures and options on futures execution sector and in the OTC derivatives sector. We compete primarily on the basis of diversity and value of services offered, and to a lesser extent on price. Our competitors in the exchange-traded futures and options sector include international, national and regional brokerage firms as well as local introducing brokers, with competition driven by price level and quality of service. Many of these competitors also offer OTC trading programs. In addition, there are a number of financial firms and physical commodities firms that participate in the OTC markets, both directly in competition with us and indirectly through firms like us. We compete in the OTC market by making specialized OTC transactions available to our customers in contract sizes that are smaller than those usually available from major counterparties.

Investor interest in the markets we serve impact and will continue to impact our activities. The instruments traded in these markets compete with a wide range of alternative investment instruments. We seek to counterbalance changes in demand in specified markets by undertaking activities in multiple uncorrelated markets.

Technology has increased competitive pressures on commodities and financial intermediaries by improving dissemination of information, making markets more transparent and facilitating the development of alternative execution mechanisms. In certain instances, we compete by providing technology-based solutions to facilitate customer transactions and solidify customer relationships.

Administration and Operations

We employ operations personnel to supervise and, for certain products, complete the clearing and settlement of transactions.

INTL FCStone Financial is a self-clearing broker-dealer which holds customer funds and maintains deposits with the National Securities Clearing Corporation, Inc. ("NSCC"), MBS Clearing Corporation, Inc., Depository Trust & Clearing Corporation, Inc. ("DTCC") and the Options Clearing Corporation ("OCC"). In addition, it clears a portion of its securities transactions through Broadcort, a division of Merrill Lynch, Pierce, Fenner & Smith, Inc and Pershing LLC, a subsidiary of The Bank of New York Mellon Corporation.

We utilize front-end electronic trading, back office and accounting systems to process transactions on a daily basis. In some cases these systems are integrated. The systems provide record keeping, trade reporting to exchange clearing organizations, internal risk controls, and reporting to government and regulatory entities, corporate managers, risk managers and customers. A third-party service bureau located in Hopkins, MN maintains our futures and options back office system. It has a disaster recovery site in Salem, NH.

We hold customer funds in relation to certain of our activities. In regulated entities, these customer funds are segregated, but in unregulated entities they are not. For a further discussion of customer segregated funds in our regulated entities, please see the "Customer Segregated Assets" discussion below.

Our administrative staff manages our internal financial controls, accounting functions, office services and compliance with regulatory requirements.

Governmental Regulation and Exchange Membership

Our activities are subject to significant governmental regulation, both in the U.S. and overseas. Failure to comply with regulatory requirements could result in administrative or court proceedings, censure, fines, issuance of cease-and-desist orders, or suspension or disqualification of the regulated entity, its officers, supervisors or representatives. The regulatory environment in which we operate is subject to frequent change and these changes directly impact our business and operating results.

The commodities industry in the U.S. is subject to extensive regulation under federal law. We are required to comply with a wide range of requirements imposed by the Commodity Futures Trading Commission (the "CFTC"), the National Futures Association (the "NFA") and the Chicago Mercantile Exchange, which is our designated self-regulatory organization. We are also a member of the Chicago Mercantile Exchange's divisions: the Chicago Board of Trade, the New York Mercantile Exchange and COMEX, ICE Futures US, ICE Europe Ltd, the New Zealand Exchange and the Minneapolis Grain Exchange. These regulatory bodies protect customers by imposing requirements relating to capital adequacy, licensing of personnel, conduct of business, protection of customer assets, record-keeping, trade-reporting and other matters.

The securities industry in the U.S. is subject to extensive regulation under federal and state securities laws. We must comply with a wide range of requirements imposed by the Securities and Exchange Commission (the "SEC"), state securities commissions, the Municipal Securities Rulemaking Board ("MSRB") and FINRA. These regulatory bodies safeguard the integrity of the financial markets and protect the interests of investors in these markets. They also impose minimum capital requirements on regulated entities.

The Financial Conduct Authority ("FCA"), the regulator of the financial services industry in the United Kingdom, regulates our subsidiary, INTL FCStone Ltd, as a Financial Services Firm under part IV of the Financial Services and Markets Act 2000. The regulations impose regulatory capital, as well as conduct of business, governance, and other requirements. The conduct of business rules include those that govern the treatment of customer money and other assets which, under certain circumstances for certain classes of customers must be segregated from the firm's own assets. INTL FCStone Ltd is a member of the LME, ICE Europe Ltd, LCH Enclear, Euronext, the European Energy Exchange, Eurex and Norexco ASA.

The Dodd-Frank Wall Street Reform and Consumer Protection Act (the "Dodd-Frank Act") created a comprehensive new regulatory regime governing over-the-counter derivatives ("swaps") and further regulations on listed derivatives. The Dodd-Frank Act also created a registration regime for new categories of market participants, such as "swap dealers", among others. Our wholly owned subsidiary, INTL FCStone Markets, LLC is a CFTC provisionally registered swap dealer, whose business is overseen by the National Futures Association ("NFA"), the self-regulatory organization for the U.S. derivatives industry.

The Dodd-Frank Act generally introduced a framework for (i) swap data reporting and record keeping on counterparties and data repositories; (ii) centralized clearing for swaps, with limited exceptions for end-users; (iii) the requirement to execute swaps on regulated swap execution facilities; (iv) imposition on swap dealers to exchange margin on uncleared swaps with counterparties; and (v) the requirement to comply with new capital rules.

Effective September 2016, CFTC margin rules came into effect, imposing new requirements to exchange initial and variation margin, depending upon aggregate daily notional transactions outstanding, with an implementation period ending in 2020. CFTC capital rules have not been finalized and therefore it is too early to predict with any degree of certainty how we will be affected. We will continue to monitor all applicable developments in the ongoing implementation of the Dodd-Frank Act. The legislation and implementing regulations affect not only us, but also our customers and counterparties.

The European Markets Infrastructure Regulation ("EMIR") is the European regulations on OTC derivatives, central counterparties and trade repositories. The EMIR has been implemented across the European Economic Area member states by the European Banking Authority ("EBA") and Markets Authority ("ESMA"). ESMA is continuing to evaluate and set clearing obligations for certain OTC derivatives. We will continue to monitor all applicable developments in the ongoing implementation of EMIR.

The EMIR has imposed new requirements on our European operations, including (a) reporting derivatives to a trade repository; (b) putting in place certain risk management procedures for OTC derivative transactions that are not cleared; (c) changes to our clearing account models and increased central counterparty margin requirements. Reporting requirements came into effect in February 2014 and most risk mitigation procedures were set at the end of 2013. Implementation of collateral obligations applicable to non-cleared OTC transactions came into force during 2017. Contractual and operational changes have been implemented to accommodate the new requirements. ESMA is continuing to evaluate and set clearing obligations for certain OTC derivatives. These obligations are due to be rolled out with some complementary MiFID provisions in 2018. We comply with the enacted provisions and will do so when pending EMIR provisions are finalized as relevant to its activities.

In addition to the EMIR, the FCA will be enforcing additional European Union issued regulations such as the Markets in Financial Instruments Directive II ("MIFID II") and the Markets in Financial Instruments Regulation ("MIFIR"), for which implementation is scheduled for 2018,. Principal areas of impact related to these regulatory texts will involve emergence and oversight of organized trade facilities ("OTF's") for trading OTC non-equity products, customer type re-assessment, investor protection, enhanced conflict of interest and execution policies, transparency obligations and extended transaction reporting requirements. We will continue to monitor all applicable developments in the ongoing implementation of MIFID II.

The USA PATRIOT Act contains anti-money laundering and financial transparency laws and mandates the implementation of various regulations applicable to broker-dealers and other financial services companies. The USA PATRIOT Act seeks to promote cooperation among financial institutions, regulators and law enforcement entities in identifying parties that may be involved in terrorism or money laundering. Anti-money laundering laws outside of the U.S. contain similar provisions. We believe that we have implemented, and that we maintain, appropriate internal practices, procedures and controls to enable us to comply with the provisions of the USA PATRIOT Act and other anti-money laundering laws.

The U.S. maintains various economic sanctions programs administered by the U.S. Treasury Department's Office of Foreign Assets Control ("OFAC"). The OFAC administered sanctions take many forms, but generally prohibit or restrict trade and investment in and with sanctions targets, and in some cases require blocking of the target's assets. Violations of any of the OFAC-administered sanctions are punishable by civil fines, criminal fines, and imprisonment. We established policies and

procedures designed to comply with applicable OFAC requirements. Although we believe that our policies and procedures are effective, there can be no assurance that our policies and procedures will effectively prevent us from violating the OFAC-administered sanctions in every transaction in which we may engage.

Net Capital Requirements

INTL FCStone Financial is a dually registered broker-dealer/FCM and is subject to minimum capital requirements under Section 4(f)(b) of the Commodity Exchange Act, Part 1.17 of the rules and regulations of the CFTC and the SEC Uniform Net Capital Rule 15c3-1 under the Securities Exchange Act of 1934. These rules specify the minimum amount of capital that must be available to support our customers' open trading positions, including the amount of assets that INTL FCStone Financial must maintain in relatively liquid form, and are designed to measure general financial integrity and liquidity. Net capital and the related net capital requirement may fluctuate on a daily basis. Compliance with minimum capital requirements may limit our operations if we cannot maintain the required levels of capital and restrict the ability of INTL FCStone Financial to make distributions to us. Moreover, any change in these rules or the imposition of new rules affecting the scope, coverage, calculation or amount of capital we are required to maintain could restrict our ability to operate our business and adversely affect our operations.

INTL Custody & Clearing Solutions Inc. (formerly Sterne Agee Clearing, Inc.) and SA Stone Wealth Management Inc. (formerly Sterne Agee Financial Services, Inc.) are subject to the SEC Uniform Net Capital Rule 15c3-1 under the Securities Exchange Act of 1934.

INTL FCStone Ltd, a Financial Services Firm regulated by the FCA is subject to a net capital requirement.

The Australian Securities and Investment Commission regulates INTL FCStone Pty. Ltd. It is subject to a net tangible asset capital requirement.

The Brazilian Central Bank and Securities and Exchange Commission of Brazil regulates INTL FCStone DTVM Ltda. ("INTL FCStone DTVM"). It is a registered broker-dealer and is subject to a capital adequacy requirement.

The Comision Nacional de Valores regulates INTL Gainvest S.A. and INTL CIBSA S.A. and they are subject to net capital and capital adequacy requirements. The Rosario Futures Exchange and the General Inspector of Justice regulate INTL Capital, S.A. It is subject to a capital adequacy requirement.

Certain of our other non-U.S. subsidiaries are also subject to capital adequacy requirements promulgated by authorities of the countries in which they operate.

All of our subsidiaries are in compliance with all of their capital regulatory requirements as of September 30, 2017. Additional information on these net capital and minimum net capital requirements can be found in Note 13 to the Consolidated Financial Statements.

Segregated Customer Assets

INTL FCStone Financial maintains customer segregated deposits from its customers relating to their trading of futures and options on futures on U.S. commodities exchanges held with INTL FCStone Financial, making it subject to CFTC regulation 1.20, which specifies that such funds must be held in segregation and not commingled with the firm's own assets. INTL FCStone Financial maintains acknowledgment letters from each depository at which it maintains customer segregated deposits in which the depository acknowledges the nature of funds on deposit in the account. In addition, CFTC regulations require filing of a daily segregation calculation which compares the assets held in customers segregated depositories ("segregated assets") to the firm's total segregated assets held on deposit from customers ("segregated liabilities"). The amount of customer segregated assets must be in excess of the segregated liabilities owed to customers and any shortfall in such assets must be immediately communicated to the CFTC. As of September 30, 2017, INTL FCStone Financial maintained \$52.3 million in segregated assets in excess of its segregated liabilities.

In addition, INTL FCStone Financial is subject to CFTC regulation 1.25, which governs the acceptable investment of customer segregated assets. This regulation allows for the investment of customer segregated assets in readily marketable instruments including U.S. Treasury securities, municipal securities, government sponsored enterprise securities, certificates of deposit, commercial paper and corporate notes or bonds which are guaranteed by the U.S. under the Temporary Liquidity Guarantee Program, interest in money market mutual funds, and repurchase transactions with unaffiliated entities in otherwise allowable securities. INTL FCStone Financial predominately invests its customer segregated assets in U.S. Treasury securities and money market mutual funds.

In addition, INTL FCStone Financial maintains deposits from its customers related to its status as a self-clearing broker-dealer registered with the SEC and FINRA making it subject to Rule 15c3-3 under the Securities Exchange Act of 1934, which specifies that under certain circumstances a broker-dealer must maintain cash or qualified securities in a segregated reserve account for the exclusive benefit of its customers and proprietary accounts of broker-dealers. As of September 30, 2017, INTL

FCStone Financial maintained \$20.7 million in a special reserve bank account for the exclusive benefit of its customers and proprietary accounts of broker-dealers.

INTL FCStone Ltd is subject to certain business rules, including those that govern the treatment of customer money and other assets which under certain circumstances for certain classes of customer must be segregated from the firm's own assets. As of September 30, 2017, INTL FCStone Ltd was in compliance with the applicable segregated funds requirements.

Secured Customer Assets

INTL FCStone Financial maintains customer secured deposits from its customers funds relating to their trading of futures and options on futures traded on, or subject to the rules of, a foreign board of trade held with INTL FCStone Financial, making it subject to CFTC Regulation 30.7, which requires that such funds must be carried in separate accounts in an amount sufficient to satisfy all of INTL FCStone Financial's current obligations to customers trading foreign futures and foreign options on foreign commodity exchanges or boards of trade, which are designated as secured customers' accounts. As of September 30, 2017, INTL FCStone Financial maintained \$16.4 million in secured assets in excess of its secured liabilities.

Foreign Operations

We operate in a number of foreign jurisdictions, including Canada, Ireland, the United Kingdom, Argentina, Brazil, Colombia, Uruguay, Paraguay, Mexico, Nigeria, Dubai, China, South Korea, Hong Kong, Australia and Singapore. We established wholly owned subsidiaries in Uruguay and Nigeria but do not have offices or employees in those countries.

INTL FCStone Ltd is domiciled in the United Kingdom, and subject to regulation by the FCA.

In Argentina, the activities of INTL Gainvest S.A. and INTL CIBSA S.A. are subject to regulation by the Comision Nacional de Valores and the activities of INTL Capital, S.A. are subject to regulation by the Rosario Futures Exchange and the General Inspector of Justice.

In Brazil, the activities of FCStone do Brasil are subject to regulation by BM&F Bovespa, and the activities of INTL FCStone DTVM Ltda. are regulated by the Brazilian Central Bank and Securities and Exchange Commission of Brazil.

The activities of INTL Commodities DMCC are subject to regulation by the Dubai Multi Commodities Centre.

INTL FCStone Pte. Ltd. is subject to regulation by the Monetary Authority of Singapore.

INTL FCStone Pty. Ltd. is subject to regulation by the Australian Securities and Investments Commission.

INTL FCStone (Hong Kong) Limited holds a type 2 derivatives license and is subject to regulation by the Securities & Futures Commission of Hong Kong.

Business Risks

We seek to mitigate the market and credit risks arising from our financial trading activities through an active risk management program. The principal objective of this program is to limit trading risk to an acceptable level while maximizing the return generated on the risk assumed.

We have a defined risk policy administered by our risk management committee, which reports to the risk committee of our board of directors. We established specific exposure limits for inventory positions in every business, as well as specific issuer limits and counterparty limits. We designed these limits to ensure that in a situation of unexpectedly large or rapid movements or disruptions in one or more markets, systemic financial distress, the failure of a counterparty or the default of an issuer, the potential estimated loss will remain within acceptable levels. The risk committee of our board of directors reviews the performance of the risk management committee on a quarterly basis to monitor compliance with the established risk policy.

Employees

As of September 30, 2017, we employed 1,607 people globally: 1,047 in the U.S., 260 in the United Kingdom, 123 in Brazil, 75 in Argentina, 54 in Singapore, 11 in Dubai, 10 in Australia, 9 in Paraguay, 10 in China, 4 in Hong Kong and 4 in Mexico. None of our employees operate under a collective bargaining agreement, and we have not suffered any work stoppages or labor disputes. Many of our employees are subject to employment agreements, certain of which contain non-competition provisions.

Item 1A. Risk Factors

We face a variety of risks that could adversely impact our financial condition and results of operations, including the following:

Our ability to achieve consistent profitability is subject to uncertainty due to the nature of our businesses and the markets in which we operate. During the fiscal year ended September 30, 2017 we recorded net income of \$6.4 million, compared to net income of \$54.7 million in fiscal 2016 and \$55.7 million in fiscal 2015.

Our revenues and operating results may fluctuate significantly in the future because of the following factors:

- Market conditions, such as price levels and volatility in the commodities, securities and foreign exchange markets in which we operate;
- Changes in the volume of our market-making and trading activities;
- Changes in the value of our financial instruments, currency and commodities positions and our ability to manage related risks;
- The level and volatility of interest rates;
- The availability and cost of funding and capital;
- Our ability to manage personnel, overhead and other expenses;
- · Changes in execution and clearing fees;
- The addition or loss of sales or trading professionals;
- · Changes in legal and regulatory requirements; and
- General economic and political conditions.

Although we continue our efforts to diversify the sources of our revenues, it is likely that our revenues and operating results will continue to fluctuate substantially in the future and such fluctuations could result in losses. These losses could have a material adverse effect on our business, financial condition and operating results.

The manner in which we account for certain of our precious metals commodities inventory may increase the volatility of our reported earnings. Our net income is subject to volatility due to the manner in which we report our precious metals commodities inventory held by subsidiaries that are not broker-dealers. Our precious metals inventory held in subsidiaries which are not broker-dealers is stated at the lower of cost or market value. We generally mitigate the price risk associated with our commodities inventory through the use of derivatives. We do not elect hedge accounting under U.S. GAAP for this price risk mitigation. In such situations, any unrealized gains in our precious metals inventory in our non-broker-dealer subsidiaries are not recognized under U.S. GAAP, but unrealized gains and losses in related derivative positions are recognized under U.S. GAAP. As a result, our reported earnings from these business segments are subject to greater volatility than the earnings from our other business segments.

Our indebtedness could adversely affect our financial condition. As of September 30, 2017, our total consolidated indebtedness was \$230.2 million, and we may increase our indebtedness in the future as we continue to expand our business. Our indebtedness could have important consequences, including:

- increasing our vulnerability to general adverse economic and industry conditions;
- requiring that a portion of our cash flow from operations be used for the payment of interest on our debt, thereby reducing our ability to use our cash flow to fund working capital, capital expenditures, acquisitions and general corporate requirements;
- limiting our ability to obtain additional financing to fund future working capital, capital expenditures, acquisitions and general corporate requirements;
- · limiting our flexibility in planning for, or reacting to, changes in our business and the securities industry; and
- restricting our ability to pay dividends or make other payments.

We may be able to incur additional indebtedness in the future, including secured indebtedness. If new indebtedness is added to our current indebtedness levels, the related risks that we now face could intensify.

Committed credit facilities currently available to us might not be renewed. We currently have four committed credit facilities under which we may borrow up to \$532.0 million, consisting of:

- a \$262.0 million facility available to INTL FCStone Inc., for general working capital requirements, committed until March 18, 2019.
- a \$75.0 million facility available to our wholly owned subsidiary, INTL FCStone Financial, for short-term funding of margin to commodity
 exchanges, committed until April 5, 2018.
- a \$170.0 million committed facility available to our wholly owned subsidiary, FCStone Merchant Services, LLC, for commodity financing arrangements and commodity repurchase agreements, committed until May 1, 2018.
- a \$25.0 million facility available to our wholly owned subsidiary, INTL FCStone Ltd, for short-term funding of margin to commodity exchanges, committed until November 7, 2018.

During fiscal 2018, \$245 million of our committed credit facilities are scheduled to expire. There is no guarantee that we will be successful in renewing, extending or rearranging these facilities.

It is possible that these facilities might not be renewed at the end of their commitment periods and that we will be unable to replace them with other facilities. If our credit facilities are unavailable or insufficient to support future levels of business activities, we may need to raise additional funds externally, either in the form of debt or equity. If we cannot raise additional funds on acceptable terms, we may not be able to develop or enhance our business, take advantage of future opportunities or respond to competitive pressure or unanticipated requirements, leading to reduced profitability.

Our failure to successfully integrate the operations of businesses acquired could have a material adverse effect on our business, financial condition and operating results. We have a history of making acquisitions to expand our product offerings and /or geographic presence and may continue to do so in the future. We will need to meet challenges to realize the expected benefits and synergies of these acquisitions, including:

- integrating the management teams, strategies, cultures, technologies and operations of the acquired companies;
- retaining and assimilating the key personnel of acquired companies;
- retaining existing customers of the acquired companies;
- · creating uniform standards, controls, procedures, policies and information systems; and
- achieving revenue growth because of risks involving (1) the ability to retain customers, (2) the ability to sell the services and products of the acquired companies to the existing customers of our other business segments, and (3) the ability to sell the services and products of our other business segments to the existing customers of the acquired companies.

The accomplishment of these objectives will involve considerable risk, including:

- · the potential disruption of each company's ongoing business and distraction of their respective management teams;
- · unanticipated expenses related to technology integration; and
- · potential unknown liabilities associated with the acquisitions.

It is possible that the integration process could result in the loss of the technical skills and management expertise of key employees, the disruption of the ongoing businesses or inconsistencies in standards, controls, procedures and policies due to possible cultural conflicts or differences of opinions on technical decisions and product road maps that adversely affect our ability to maintain relationships with customers, counterparties, and employees or to achieve the anticipated benefits of the acquisition.

We face risks associated with our market-making and trading activities. We conduct our market-making and trading activities predominantly as a principal, which subjects our capital to significant risks. These activities involve the purchase, sale or short sale for customers and for our own account of financial instruments, including equity and debt securities, commodities and foreign exchange. These activities are subject to a number of risks, including risks of price fluctuations, rapid changes in the liquidity of markets and counterparty creditworthiness.

These risks may limit our ability to either resell financial instruments we purchased or to repurchase securities we sold in these transactions. In addition, we may experience difficulty borrowing financial instruments to make delivery to purchasers to whom we sold short, or lenders from whom we have borrowed. From time to time, we have large position concentrations in securities of a single issuer or issuers in specific countries and markets. This concentration could result in higher trading losses than would occur if our positions and activities were less concentrated.

The success of our market-making activities depends on:

- · the price volatility of specific financial instruments, currencies and commodities,
- · our ability to attract order flow;
- the skill of our personnel;
- · the availability of capital; and
- general market conditions.

To attract market-trading, market-making and trading business, we must be competitive in:

- providing enhanced liquidity to our customers;
- the efficiency of our order execution;
- the sophistication of our trading technology; and
- the quality of our customer service.

In our role as a market maker and trader, we attempt to derive a profit from the difference between the prices at which we buy and sell financial instruments, currencies and commodities. However, competitive forces often require us to:

- · match the quotes other market makers display; and
- hold varying amounts of financial instruments, currencies and commodities in inventory.

By having to maintain inventory positions, we are subject to a high degree of risk. We cannot ensure that we will be able to manage our inventory risk successfully or that we will not experience significant losses, either of which could materially adversely affect our business, financial condition and operating results.

We operate as a principal in the OTC derivatives markets which involves the risks associated with commodity derivative instruments. We offer OTC derivatives to our customers in which we act as a principal counterparty. We endeavor to simultaneously offset the commodity price risk of the instruments by establishing corresponding offsetting positions with commodity counterparties, or alternatively we may offset those transactions with similar but not identical positions on an exchange. To the extent that we are unable to simultaneously offset an open position or the offsetting transaction is not fully

effective to eliminate the commodity derivative risk, we have market risk exposure on these unmatched transactions. Our exposure varies based on the size of the overall positions, the terms and liquidity of the instruments brokered, and the amount of time the positions remain open.

To the extent an unhedged position is not disposed of intra-day, adverse movements in the commodities underlying these positions or a downturn or disruption in the markets for these positions could result in a substantial loss. In addition, any principal gains and losses resulting from these positions could on occasion have a disproportionate effect, positive or negative, on our financial condition and results of operations for any particular reporting period.

Transactions involving OTC derivative contracts may be adversely affected by fluctuations in the level, volatility, correlation or relationship between market prices, rates, indices and/or other factors. These types of instruments may also suffer from illiquidity in the market or in a related market.

OTC derivative transactions are subject to unique risks. OTC derivative transactions are subject to the risk that, as a result of mismatches or delays in the timing of cash flows due from or to counterparties in OTC derivative transactions or related hedging, trading, collateral or other transactions, we or our counterparty may not have adequate cash available to fund its current obligations.

We could incur material losses pursuant to OTC derivative transactions because of inadequacies in or failures of our internal systems and controls for monitoring and quantifying the risk and contractual obligations associated with OTC derivative transactions and related transactions or for detecting human error, systems failure or management failure.

OTC derivative transactions may be modified or terminated only by mutual consent of the original parties and subject to agreement on individually negotiated terms. Accordingly it may not be possible to modify, terminate or offset obligations or exposure to the risk associated with a transaction prior to its scheduled termination date.

Proposed changes to the U.S. corporate tax system may have a significant effect on the carrying value of our net deferred tax assets and could result in additional U.S. corporate tax liabilities on unremitted earnings of our foreign subsidiaries. The current administration and members of the U.S. Congress are currently pursuing reform of the U.S. tax system and have proposed sweeping changes to the U.S. tax system. These reforms may include changes to corporate tax rates, limitations on deductibility of interest and other expenses, changes in the taxation of income earned outside the United States and taxing previously unremitted foreign earnings at concessional tax rates.

A decrease in the U.S. corporate tax rate could have a material adverse effect on earnings in the quarter in which the legislation is enacted due to our net deferred tax asset position. It also remains uncertain as to the level of conformity and consistency to the U.S. federal income tax changes that shall be applied by the state and local income tax jurisdictions. Given the number of uncertainties relating to the ultimate form any corporate tax reform may take, it is not possible to quantify the potential negative impact to the carrying value of our deferred tax assets or future tax liabilities.

We may have difficulty managing our growth. We have experienced significant growth in our business. Our operating revenues grew from \$468.2 million in fiscal 2013 to \$784.0 million in fiscal 2017.

This growth required, and will continue to require, us to increase our investment in management personnel, financial and management systems and controls, and facilities. In the absence of continued revenue growth, the costs associated with our expected growth would cause our operating margins to decline from current levels. In addition, as is common in the financial industry, we are and will continue to be highly dependent on the effective and reliable operation of our communications and information systems.

The scope of procedures for assuring compliance with applicable rules and regulations changes as the size and complexity of our business increases. In response, we have implemented and continue to revise formal compliance procedures.

It is possible that we will not be able to manage our growth successfully. Our inability to do so could have a material adverse effect on our business, financial condition and operating results.

Lapses in disclosure controls and procedures or internal control over financial reporting could materially and adversely affect our operations, profitability or reputation. We are committed to maintaining high standards of internal control over financial reporting and disclosure controls and procedures. Nevertheless, lapses or deficiencies in disclosure controls and procedures or in our internal control over financial reporting may occur from time to time. We reported management's conclusion that material weaknesses existed in our internal control over financial reporting at September 30, 2017.

This determination related to one of our physical trading businesses based in Singapore which we subsequently closed and exited. As a result of the material weaknesses, management also concluded that our disclosure controls and procedures were not effective at September 30, 2017. Management is taking steps to remediate the internal control deficiency, including enhancing controls and monitoring of new businesses.

There can be no assurance that our disclosure controls and procedures will be effective in the future or that a material weakness in internal control over financial reporting will not again exist. Any such lapses or deficiencies may materially and adversely affect our business and results of operations or financial condition, require us to expend significant resources to correct the lapses or deficiencies, expose us to regulatory or legal proceedings, subject us to fines, penalties, judgments or losses not covered by insurance, harm our reputation, or otherwise cause a decline in investor confidence.

Our risk management policies and procedures may leave us exposed to unidentified or unanticipated risk, which could harm our business. We have devoted significant resources to develop our risk management policies and procedures and expect to continue to do so in the future. However, our risk management policies and procedures may not be fully effective in mitigating our risk exposure in all market environments or against all types of risk, including risks that are unidentified or unanticipated. Our risk management policies and procedures require, among other things, that we properly record and verify many thousands of transactions and events each day, and that we continuously monitor and evaluate the size and nature of our or our customers' positions and the associated risks. In light of the high volume of transactions, it is impossible for us to review and assess every single transaction or to monitor at every moment in time our or our customers' positions and the associated risks.

Our policies and procedures used to identify, monitor and control a variety of risks, including risks related to human error, customer defaults, market movements, fraud and money-laundering, are established and reviewed by the Risk Committee of our Board of Directors. Some of our methods for managing risk are discretionary by nature and are based on internally developed controls and observed historical market behavior, and also involve reliance on standard industry practices. These methods may not adequately prevent losses, particularly as they relate to extreme market movements, which may be significantly greater than historical fluctuations in the market. Our risk management policies and procedures also may not adequately prevent losses due to technical errors if our testing and quality control practices are not effective in preventing software or hardware failures. In addition, we may elect to adjust our risk management policies and procedures to allow for an increase in risk tolerance, which could expose us to the risk of greater losses. Our risk management policies and procedures rely on a combination of technical and human controls and supervision that are subject to error and failure. These policies and procedures may not protect us against all risks or may protect us less than anticipated, in which case our business, financial condition and results of operations and cash flows may be materially adversely affected.

We are exposed to the credit risk of our customers and counterparties and their failure to meet their financial obligations could adversely affect our business. We have substantial credit risk in both our securities and commodities businesses. As a market-maker of OTC and listed securities and a dealer in fixed income securities, we conduct the majority of our securities transactions as principal with institutional counterparties. We clear the majority of our principal securities transactions through unaffiliated clearing brokers. The majority of our principal equity and debt securities are held by these clearing brokers. Our clearing brokers have the right to charge us for losses that result from a counterparty's failure to fulfill its contractual obligations. We borrow securities from, and lend securities to, other broker-dealers, and may also enter into agreements to repurchase and agreements to resell securities. A sharp change in the security market values utilized in these transactions may result in losses if counterparties to these transactions fail to honor their commitments.

In our correspondent securities clearing and independent wealth management businesses, we permit customers to purchase securities on margin, subject to various regulatory and internal margin requirements. During periods of significant price declines, the value of collateral securing the customer's margin loan may decline below the customer's obligation to us. In the event, the customer is unable to deposit additional collateral for these margin loans, we may incur credit losses on these transactions or additional costs in attempting to secure additional collateral. While introducing broker-dealers and independent representatives are generally responsible for the credit losses of their customers, we may incur losses if they do not fulfill their obligations.

As a clearing broker in futures and option transactions, we act on behalf of our customers for all trades consummated on exchanges. We must pay initial and variation margin to the exchanges before we receive the required payments from our customers. Accordingly, we are responsible for our customers' obligations with respect to these transactions, including margin payments, which exposes us to significant credit risk. Customer positions which represent a significant percentage of open positions in a given market or concentrations in illiquid markets may expose us to the risk that we are not able to liquidate a customer's position in a manner which does not result in a deficit in that customers account. A substantial part of our working capital is at risk if customers default on their obligations to us and their account balances and security deposits are insufficient to meet all of their obligations.

We act as a principal for OTC commodity and foreign exchange derivative transactions, which exposes us to both the credit risk of our customers and the counterparties with which we offset the customer's position. As with exchange-traded transactions, our OTC transactions require that we meet initial and variation margin payments on behalf of our customers before we receive the required payment from our customers. In addition, with OTC transactions, there is a risk that a counterparty will fail to meet its obligations when due. We would then be exposed to the risk that a settlement of a transaction which is due a customer will not be collected from the respective counterparty with which the transaction was offset.

Customers and counterparties that owe us money, securities or other assets may default on their obligations to us due to bankruptcy, lack of liquidity, operational failure or other reasons.

We act as a principal in our physical commodities trading activities which exposes us to the credit risk of our counterparties and customers in these activities. Any metals or other physical commodities positions are held by third party custodians.

Although we have procedures for reviewing credit exposures to specific customers and counterparties to address present credit concerns, default risk may arise from events or circumstances that are difficult to detect or foresee, including rapid changes in securities, commodity and foreign exchange price levels. Some of our risk management methods depend upon the evaluation of information regarding markets, customers or other matters that are publicly available or otherwise accessible by us. That information may not, in all cases, be accurate, complete, up-to-date or properly evaluated. In addition, concerns about, or a default by, one institution could lead to significant liquidity problems, losses or defaults by other institutions, which in turn could adversely affect us. We may be materially and adversely affected in the event of a significant default by our customers and counterparties.

In our securities and commodities businesses we rely on the ability of our clearing brokers to adequately discharge their obligations on a timely basis. We also depend on the solvency of our clearing brokers and custodians. Any failure by a clearing broker to adequately discharge its obligations on a timely basis, or insolvency of a clearing broker or custodian, or any event adversely affecting our clearing brokers or custodians, could have a material adverse effect on our business, financial condition and operating results.

As a clearing member firm of commodities clearing houses in the U.S. and abroad, we are also exposed to clearing member credit risk. Commodities clearing houses require member firms to deposit cash and/or government securities to a clearing fund. If a clearing member defaults in its obligations to the clearing house in an amount larger than its own margin and clearing fund deposits, the shortfall is absorbed pro rata from the deposits of the other clearing members. Several clearing houses of which we are members also have the authority to assess their members for additional funds if the clearing fund is depleted. A large clearing member default could result in a substantial cost to us if we are required to pay such assessments.

Our net operating revenues may decrease due to changes in market volume, prices or liquidity. Declines in the volume of securities, commodities and foreign exchange transactions and in market liquidity generally may result in lower revenues from market-making and trading activities. Changes in price levels of securities and commodities and foreign exchange rates also may result in reduced trading activity and reduce our revenues from market-making transactions. Changed price levels also can result in losses from changes in the fair value of securities and commodities held in inventory. Sudden sharp changes in fair values of securities and commodities can result in:

- illiquid markets;
- fair value losses arising from positions held by us;
- the failure of buyers and sellers of securities and commodities to fulfill their settlement obligations,
- redemptions from funds managed in our asset management business segment and consequent reductions in management fees;
- reductions in accrued performance fees in our asset management business segment; and
- increases in claims and litigation.

Any change in market volume, price or liquidity or any other of these factors could have a material adverse effect on our business, financial condition and operating results.

Our net operating revenues may decrease due to changes in customer trading volumes which are dependent in large part on commodity prices and commodity price volatility. Customer trading volumes are largely driven by the degree of volatility—the magnitude and frequency of fluctuations—in prices of commodities. Higher volatility increases the need to hedge contractual price risk and creates opportunities for arbitrage trading. Energy and agricultural commodities markets periodically experience significant price volatility. In addition to price volatility, increases in commodity prices generally lead to increased trading volume. As prices of commodities rise, especially energy prices, new participants enter the markets to address their growing risk-management needs or to take advantage of greater trading opportunities. Sustained periods of stability in the prices of commodities or generally lower prices could result in lower trading volumes and, potentially, lower revenues. Lower volatility and lower volumes could lead to lower customer balances held on deposit, which in turn may reduce the amount of interest revenue based on these deposits.

Factors that are particularly likely to affect price volatility and price levels of commodities include:

- supply and demand of commodities;
- weather conditions affecting certain commodities;
- national and international economic and political conditions;
- perceived stability of commodities and financial markets;
- the level and volatility of interest rates and inflation; and
- financial strength of market participants.

Any one or more of these factors may reduce price volatility or price levels in the markets for commodities trading, which in turn could reduce trading activity in those markets. Moreover, any reduction in trading activity could reduce liquidity which in turn could further discourage existing and potential market participants and thus accelerate any decline in the level of trading activity in these markets.

Our net operating revenues may be impacted by diminished market activity due to adverse economic, political and market conditions. The amount of our revenues depends in part on the level of activity in the securities, foreign exchange and commodities markets in which we conduct business. The level of activity in these markets is directly affected by numerous national and international factors that are beyond our control, including:

- economic, political and market conditions;
- the availability of short-term and long-term funding and capital;
- the level and volatility of interest rates;
- · legislative and regulatory changes; and
- · currency values and inflation.

Any one or more of these factors may reduce the level of activity in these markets, which could result in lower revenues from our market-making and trading activities. Any reduction in revenues or any loss resulting from these factors could have a material adverse effect on our business, financial condition and operating results.

We depend on our management team. Our future success depends, in large part, upon our management team who possess extensive knowledge and management skills with respect to securities, commodities and foreign exchange businesses we operate. The unexpected loss of services of any of our executive officers could adversely affect our ability to manage our business effectively or execute our business strategy. Although some of these officers have employment contracts with us, they are generally not required to remain with us for a specified period of time.

We depend on our ability to attract and retain key personnel. Competition for key personnel and other highly qualified management, sales, trading, compliance and technical personnel is significant. It is possible that we will be unable to retain our key personnel and to attract, assimilate or retain other highly qualified personnel in the future. The loss of the services of any of our key personnel or the inability to identify, hire, train and retain other qualified personnel in the future could have a material adverse effect on our business, financial condition and operating results.

From time to time, other companies in the financial sector have experienced losses of sales and trading professionals. The level of competition to attract these professionals is intense. It is possible that we will lose professionals due to increased competition or other factors in the future. The loss of a sales and trading professional, particularly a senior professional with broad industry expertise, could have a material adverse effect on our business, financial condition and operating results.

In the event of employee misconduct or error, our business may be harmed. There have been a number of highly publicized cases involving fraud or other misconduct by employees of financial services firms in recent years. Employee misconduct or error could subject us to legal liability, financial losses and regulatory sanctions and could seriously harm our reputation and negatively affect our business. Misconduct by employees could include engaging in improper or unauthorized transactions or activities, failing to properly supervise other employees or improperly using confidential information. Employee errors, including mistakes in executing, recording or processing transactions for customers, could cause us to enter into transactions that customers may disavow and refuse to settle, which could expose us to the risk of material losses even if the errors are detected and the transactions are unwound or reversed. If our customers are not able to settle their transactions on a timely basis, the time in which employee errors are detected may be increased and our risk of material loss could be increased. The risk of employee error or miscommunication may be greater for products that are new or have non-standardized terms. It is not always possible to deter employee misconduct or error, and the precautions we take to detect and prevent this activity may not be effective in all cases.

Internal or third party computer systems failures, capacity constraints and breaches of security could increase our operating costs and/or credit losses, decrease net operating revenues and cause us to lose customers. We are heavily dependent on the capacity and reliability of the computer and communications systems supporting our operations, whether owned and operated internally or by third parties, including those used for execution and clearance of our customer's trades and our market making activities. We receive and process a large portion of our trade orders through electronic means, such as through public and private communications networks. These computer and communications systems and networks are subject to performance degradation or failure from any number of reasons, including loss of power, acts of war or terrorism, human error, natural disasters, fire, sabotage, hardware or software malfunctions or defects, computer viruses, intentional acts of vandalism, customer error or misuse, lack of proper maintenance or monitoring and similar events. Our systems, or those of our third party providers, may fail or operate slowly, causing one or more of the following:

- unanticipated disruptions in service to our customers;
- slower response times;
- delays in our customers' trade execution;

- failed settlement of trades;
- decreased customer satisfaction with our services;
- incomplete, untimely or inaccurate accounting, recording, reporting or processing of trades;
- financial losses;
- litigation or other customer claims; and
- · regulatory sanctions.

The occurrence of degradation or failure of the communications and computer systems on which we rely may lead to financial losses, litigation or arbitration claims filed by or on behalf of our customers and regulatory investigations and sanctions, including by the CFTC, which require that our trade execution and communications systems be able to handle anticipated present and future peak trading volumes. Any such degradation or failure could also have a negative effect on our reputation, which in turn could cause us to lose existing customers to our competitors or make it more difficult for us to attract new customers in the future. Further, any financial loss that we suffer as a result of such degradations or failures could be magnified by price movements of contracts involved in transactions impacted by the degradation or failure, and we may be unable to take corrective action to mitigate any losses we suffer.

We are subject to extensive government regulation. The securities and commodities futures industries are subject to extensive regulation under federal, state and foreign laws. In addition, the SEC, the CFTC, FINRA, MSRB, the FCA, the NFA, the CME Group and other self-regulatory organizations, commonly referred to as SROs, state securities commissions, and foreign regulators require compliance with their respective rules and regulations. These regulatory bodies are responsible for safeguarding the integrity of the financial markets and protecting the interests of participants in those markets.

As participants in various financial markets, we may be subject to regulation concerning certain aspects of our business, including:

- · trade practices;
- the way we communicate with, and disclose risks to customers;
- financial and reporting requirements and practices;
- customer identification and anti-money laundering requirements;
- · capital structure;
- · record retention; and
- the conduct of our directors, officers and employees.

Failure to comply with any of these laws, rules or regulations could result in adverse consequences. We and certain of our officers and employees have, in the past, been subject to claims arising from acts that regulators asserted were in contravention of these laws, rules and regulations. These claims resulted in the payment of fines and settlements. It is possible that we and our officers and other employees will be subject to similar claims in the future. An adverse ruling against us or our officers and other employees could result in our or our officers and other employees being required to pay a substantial fine or settlement and could result in a suspension or revocation of required registrations or memberships. Such sanctions could have a material adverse effect on our business, financial condition and operating results.

The regulatory environment in which we operate is subject to change. In November 2013, the CFTC finalized new rules known as "Enhancing Customer Protections Rules". These provisions, among other things, require enhanced customer protections, risk management programs, internal monitoring and controls, capital and liquidity standards, customer disclosures, and auditing and examination programs for FCMs. These rule changes, additional legislation or regulations, changes required under the Dodd-Frank Wall Street Reform and Consumer Protection Act (the "Dodd-Frank Act") and any new or revised regulation by the SEC, the CFTC, other U.S. or foreign governmental regulatory authorities, SROs, MSRB or FINRA could have a material adverse effect on our business, financial condition and operating results. Changes in the interpretation or enforcement of existing laws and rules by these governmental authorities, SROs, MSRB and FINRA could also have a material adverse effect on our business, financial condition and operating results. Failure to comply with current or future legislation or regulations that apply to our operations could subject us to fines, penalties, or material restrictions on our business in the future.

Additional regulation, changes in existing laws and rules, or changes in interpretations or enforcement of existing laws and rules often directly affect financial services firms. We cannot predict what effect any such changes might have. Our business, financial condition and operating results may be materially affected by both regulations that are directly applicable to us and regulations of general application. Our level of trading and market-making activities can be affected not only by such legislation or regulations of general applicability, but also by industry-specific legislation or regulations.

We have incurred significant additional operational and compliance costs to meet the requirements of recent legislation and related regulations. This legislation and the related regulations may significantly affect our business in the future. Recent market and economic conditions have led to legislation and regulation affecting the financial services industry. These changes could eventually have an effect on our revenue and profitability, limit our ability to pursue certain business opportunities, impact the value of assets that we hold, require us to change certain business practices, impose additional costs on us, and

otherwise adversely affect our business. Accordingly, we cannot provide assurance that new legislation and regulation will not eventually have an adverse effect on our business, results of operations, cash flows and financial condition.

The principal legislation is the Dodd-Frank Act which creates a comprehensive new regulatory regime governing the OTC and listed derivatives markets and their participants by requiring, among other things: centralized clearing of standardized derivatives (with certain stated exceptions); the trading of clearable derivatives on swap execution facilities or exchanges; and registration and comprehensive regulation of new categories of market participants as "swap dealers" and swap "introducing brokers." The Dodd-Frank Act grants regulatory authorities, such as the CFTC and the SEC, broad rule-making authority to implement various provisions of the Dodd-Frank Act, including comprehensive regulation of the OTC derivatives market. These regulators will continue to exercise, their expanded rule-making powers in ways that will affect how we conduct our business.

We have incurred and expect to continue to incur significant costs to comply with these regulatory requirements. We have also incurred and expect to continue to incur significant costs related to the development, operation and enhancement of our technology relating to trade execution, trade reporting, surveillance, record keeping and data reporting obligations, compliance and back-up and disaster recovery plans designed to meet the requirements of the regulators.

Changes that will be required in our OTC and clearing businesses may adversely impact our results of operations. Following the implementation of all of the rules contemplated by the Dodd-Frank Act, the markets for cleared and non-cleared swaps may be less robust, there may be less volume and liquidity in these markets and there may be less demand for our services. Certain banks and other institutions will be limited in their conduct of proprietary trading and will be further limited or prohibited from trading in certain derivatives. The new rules, including the restrictions on the trading activities for certain banks and large institutions, could impact transaction volumes and liquidity in these markets and our revenues would be adversely impacted as a result.

Changes that will be required in our OTC and clearing businesses may also adversely impact our cash flows and financial condition. Registration will impose substantial new requirements upon these entities including, among other things, capital and margin requirements, business conduct standards and record keeping and data reporting obligations. Increased regulatory oversight could also impose administrative burdens on us related to, among other things, responding to regulatory examinations or investigations. Effective September 2016, CFTC margin rules came into effect, imposing new requirements to exchange initial and variation margin, depending upon aggregate daily notional transactions outstanding, with an implementation period ending in 2020. CFTC Capital rules have not been finalized and therefore it is too early to predict with any degree of certainty how we will be affected.

The EMIR is the European regulations on OTC derivatives, central counterparties and trade repositories. The EMIR has been implemented across the European Economic Area member states by the EBA and ESMA. ESMA is continuing to evaluate and set clearing obligations for certain OTC derivatives. We will continue to monitor all applicable developments in the ongoing implementation of EMIR. The EMIR has imposed new requirements on our European operations, including (a) reporting derivatives to a trade repository; (b) putting in place certain risk management procedures for OTC derivative transactions that are not cleared; (c) changes to our clearing account models and increased central counterparty margin requirements. Reporting requirements came into effect in February 2014 and most risk mitigation procedures were set at the end of 2013. Implementation of collateral obligations applicable to non-cleared OTC transactions came into force during 2017. ESMA is continuing to evaluate and set clearing obligations for certain OTC derivatives, and these obligations are due expected to be rolled with some complementary MiFID provisions in 2018. INTL FCStone Ltd complies with the enacted provisions and will do so when pending EMIR provisions are finalized as relevant to its activities.

In addition to the EMIR, the FCA will be enforcing additional European Union issued regulations such as MIFID II, for which implementation and MIFIR for which implementation is scheduled for 2018. Principal areas of impact related to these regulatory texts will involve oversight and emergence of OTFs for trading OTC non-equity products, customer type re-assessment, investor protection, enhanced conflict of interest and execution policies, transparency obligations and extended transaction reporting requirements.

The increased costs associated with compliance, and the changes that will be required in our OTC and clearing businesses, may adversely impact our results of operations, cash flows, and/or financial condition.

We are subject to net capital requirements. The SEC, FINRA and the CFTC require our dually registered broker-dealer/FCM subsidiary, INTL FCStone Financial to maintain specific levels of net capital. Failure to maintain the required net capital may subject this subsidiary to suspension or revocation of registration by the SEC, and suspension or expulsion by FINRA and other regulatory bodies and may subject this subsidiary to limitations on its activities, including suspension or revocation of its registration by the CFTC and suspension or expulsion by the NFA and various exchanges of which it is a member.

INTL Custody & Clearing Solutions Inc. (formerly Sterne Agee Clearing, Inc.) and SA Stone Wealth Management Inc. (formerly Sterne Agee Financial Services, Inc.) are subject to the SEC Uniform Net Capital Rule 15c3-1 under the Securities Exchange Act of 1934.

The FCA requires our U.K. subsidiary, INTL FCStone Ltd to maintain specific levels of net capital. Failure to maintain the required net capital may subject INTL FCStone Ltd to suspension or revocation of its registration by the FCA.

Ultimately, any failure to meet capital requirements by our dually registered broker-dealer/FCM subsidiary, our broker-dealer subsidiaries or our U.K. subsidiary could result in liquidation of the subsidiary. Failure to comply with the net capital rules could have material and adverse consequences such as limiting their operations, or restricting us from withdrawing capital from these subsidiaries.

In addition, a change in the net capital rules, the imposition of new rules or any unusually large charge against net capital could limit our operations that require the intensive use of capital. They could also restrict our ability to withdraw capital from these subsidiaries. Any limitation on our ability to withdraw capital could limit our ability to pay cash dividends, repay debt and repurchase shares of our outstanding stock. A significant operating loss or any unusually large charge against net capital could adversely affect our ability to expand or even maintain our present levels of business, which could have an adverse effect on our business, financial condition and operating results.

We are subject to margin funding requirements on short notice. Our business involves establishment and carrying of substantial open positions for customers on futures exchanges and in the OTC derivatives markets. We are required to post and maintain margin or credit support for these positions. Although we collect margin or other deposits from our customers for these positions, significant adverse price movements can occur which will require us to post margin or other deposits on short notice, whether or not we are able to collect additional margin or credit support from our customers. We maintain borrowing facilities for the purpose of funding margin and credit support and have systems to endeavor to collect margin and other deposits from customers on a same-day basis, there can be no assurance that these facilities and systems will be adequate to eliminate the risk of margin calls in the event of severe adverse price movements affecting open positions of our customers. Generally, if a customer is unable to meet its margin call, we promptly liquidate the customer's account. However, there can be no assurance that in each case the liquidation of the account will not result in a loss to us or that liquidation will be feasible, given market conditions, size of the account and tenor of the positions.

Low short-term interest rates negatively impact our profitability. The level of prevailing short-term interest rates affects our profitability because we derive a portion of our revenue from interest earned from the investment of funds deposited with us by our customers. As of September 30, 2017, we had \$2.2 billion in customer segregated assets, the majority of which are generally invested in U.S. Treasury securities and money market mutual funds. In addition, in our correspondent securities clearing business, we earn interest on customer cash held in money market mutual funds and FDIC sweep accounts. Our financial performance generally benefits from rising interest rates. Higher interest rates increase the amount of interest income earned from these customer deposits. If short-term interest rates remain low or continue to fall, our revenues derived from interest will decline which would negatively impact our profitability.

Short-term interest rates are highly sensitive to factors that are beyond our control, including general economic conditions and the policies of various governmental and regulatory authorities. In particular, decreases in the federal funds rate by the Board of Governors of the Federal Reserve System usually lead to decreasing interest rates in the U.S., which generally lead to a decrease in short-term interest rates.

We may issue additional equity securities. The issuance of additional common stock or securities convertible into our common stock could result in dilution of the ownership interest in us held by existing stockholders. We are authorized to issue, without stockholder approval, a significant number of additional shares of our common stock and securities convertible into either common stock or preferred stock.

We are subject to risks relating to litigation and potential securities and commodities law liability. We face significant legal risks in our businesses, including risks related to currently pending litigation involving the Company. Many aspects of our business involve substantial risks of liability, including liability under federal and state securities and commodities laws, other federal, state and foreign laws and court decisions, as well as rules and regulations promulgated by the SEC, the CFTC, FINRA, MSRB, the NFA, the FCA and other regulatory bodies. Substantial legal liability or significant regulatory action against us and our subsidiaries could have adverse financial effects or cause significant reputational harm to us, which in turn could seriously harm our business prospects. Any such litigation could lead to more volatility of our stock price.

For a further discussion of litigation risks, see Item 3—Legal Proceedings below and Note 12 - Commitments and Contingencies in the Consolidated Financial Statements.

We are subject to intense competition. We derive a significant portion of our revenues from market-making and trading activities involving securities and commodities. The market for these services, particularly market-making services through electronic communications gateways, is rapidly evolving and intensely competitive. We expect competition to continue and

intensify in the future. We compete primarily with wholesale, national, and regional broker-dealers and FCMs, as well as electronic communications networks. We compete primarily on the basis of our expertise and quality of service.

We also derive a significant portion of our revenues from commodities risk management services. The commodity risk management industry is very competitive and we expect competition to continue to intensify in the future. Our primary competitors in this industry include both large, diversified financial institutions and commodity-oriented businesses, smaller firms that focus on specific products or regional markets and independent FCMs.

A number of our competitors have significantly greater financial, technical, marketing and other resources than we have. Some of them may:

- offer alternative forms of financial intermediation as a result of superior technology and greater availability of information;
- offer a wider range of services and products than we offer;
- be larger and better capitalized;
- have greater name recognition; and
- have more extensive customer bases.

These competitors may be able to respond more quickly to new or evolving opportunities and customer requirements. They may also be able to undertake more extensive promotional activities and offer more attractive terms to customers. Recent advances in computing and communications technology are substantially changing the means by which market-making services are delivered, including more direct access on-line to a wide variety of services and information. This has created demand for more sophisticated levels of customer service. Providing these services may entail considerable cost without an offsetting increase in revenues. In addition, current and potential competitors have established or may establish cooperative relationships or may consolidate to enhance their services and products. New competitors or alliances among competitors may emerge and they may acquire significant market share.

We cannot assure you that we will be able to compete effectively with current or future competitors or that the competitive pressures we face will not have an adverse effect on our business, financial condition and operating results.

Our business could be adversely affected if we are unable to retain our existing customers or attract new customers. The success of our business depends, in part, on our ability to maintain and increase our customer base. Customers in our market are sensitive to, among other things, the costs of using our services, the quality of the services we offer, the speed and reliability of order execution and the breadth of our service offerings and the products and markets to which we offer access. We may not be able to continue to offer the pricing, service, speed and reliability of order execution or the service, product and market breadth that customers desire. In addition, once our risk management consulting customers have become better educated with regard to sources of risk and the tools available to facilitate the management of this risk and we have provided them with recommended hedging strategies, they may no longer continue paying monthly fees for these services. Furthermore, our existing customers, including IRMP customers, are not generally obligated to use our services and can switch providers of clearing and execution services or decrease their trading activity conducted through us at any time. As a result, we may fail to retain existing customers or be unable to attract new customers. Our failure to maintain or attract customers could have an adverse effect on our business, financial condition and operating results.

We rely on relationships with introducing brokers for obtaining some of our customers. The failure to maintain these relationships could adversely affect our business. We have relationships with introducing brokers who assist us in establishing new customer relationships and provide marketing and customer service functions for some of our customers. These introducing brokers receive compensation for introducing customers to us. Many of our relationships with introducing brokers are non-exclusive or may be canceled on relatively short notice. In addition, our introducing brokers have no obligation to provide new customer relationships or minimum levels of transaction volume. Our failure to maintain these relationships with these introducing brokers or the failure of these introducing brokers to establish and maintain customer relationships would result in a loss of revenues, which could adversely affect our business.

Certain provisions of Delaware law and our charter may adversely affect the rights of holders of our common stock and make a takeover of us more difficult. We are organized under the laws of the State of Delaware. Certain provisions of Delaware law may have the effect of delaying or preventing a change in control. In addition, certain provisions of our certificate of incorporation may have anti-takeover effects and may delay, defer or prevent a takeover attempt that a stockholder might consider in its best interest. Our certificate of incorporation authorizes the board to determine the terms of our unissued series of preferred stock and to fix the number of shares of any series of preferred stock without any vote or action by our stockholders. As a result, the board can authorize and issue shares of preferred stock with voting or conversion rights that could adversely affect the voting or other rights of holders of our common stock. In addition, the issuance of preferred stock may have the effect of delaying or preventing a change of control, because the rights given to the holders of a series of preferred stock may prohibit a merger, reorganization, sale, liquidation or other extraordinary corporate transaction.

Our stock price is subject to volatility. The market price of our common stock has been and can be expected to be subject to fluctuation as a result of a variety of factors, many of which are beyond our control, including:

- actual or anticipated variations in our results of operations;
- announcements of new products by us or our competitors;
- technological innovations by us or our competitors;
- changes in earnings estimates or buy/sell recommendations by financial analysts;
- the operating and stock price performance of other companies;
- general market conditions or conditions specific in specific markets;
- conditions or trends affecting our industry or the economy generally;
- announcements relating to strategic relationships or acquisitions; and
- risk factors and uncertainties set forth elsewhere in this Form 10-K.

Because of this volatility, we may fail to meet the expectations of our stockholders or of securities analysts, and the trading prices of our common stock could decline as a result. In addition, any negative change in the public perception of the securities industry could depress our stock price regardless of our operating results.

Future sales by existing stockholders could depress the market price of our common stock. If our stockholders sell substantial amounts of our common stock in the public market, the market price of our common stock could fall. Such sales also might make it more difficult for us to sell equity securities in the future at a time and price that we deem appropriate.

Our international operations involve special challenges that we may not be able to meet, which could adversely affect our financial results. We engage in a significant amount of business with customers in the international markets. Certain additional risks are inherent in doing business in international markets, particularly in a regulated industry. These risks include:

- the inability to manage and coordinate the various regulatory requirements of multiple jurisdictions that are constantly evolving and subject to unexpected change;
- tariffs and other trade barriers;
- difficulties in recruiting and retaining personnel, and managing international operations;
- · difficulties of debt collection in foreign jurisdictions;
- potentially adverse tax consequences; and
- reduced protection for intellectual property rights.

Our operations are subject to the political, legal and economic risks associated with politically unstable and less developed regions of the world, including the risk of war and other international conflicts and actions by governmental authorities, insurgent groups, terrorists and others. Specifically, we conduct business in countries whose currencies may be unstable. Future instability in such currencies or the imposition of governmental or regulatory restrictions on such currencies could impede our foreign business and our ability to collect on collateral held in such currencies.

Our operations are required to comply with the laws and regulations of foreign governmental and regulatory authorities of each country in which we conduct business, and if we violate these regulations, we may be subject to significant penalties. The financial services industry is subject to extensive laws, rules and regulations in every country in which we operate. Firms that engage in commodity futures brokerage, securities and derivatives trading and investment banking must comply with the laws, rules and regulations imposed by the governing country, state, regulatory bodies and self-regulatory bodies with governing authority over such activities. Such laws, rules and regulations cover all aspects of the financial services business, including, but not limited to, sales and trading methods, trade practices, use and safekeeping of customers' funds and securities, capital structure, anti-money laundering and anti-bribery and corruption efforts, recordkeeping and the conduct of directors, officers and employees.

Each of our regulators supervises our business activities to monitor compliance with such laws, rules and regulations in the relevant jurisdiction. In addition, if there are instances in which our regulators question our compliance with laws, rules, and regulations, they may investigate the facts and circumstances to determine whether we have complied. At any moment in time, we may be subject to one or more such investigation or similar reviews. At this time, we believe all such investigations, and similar reviews are insignificant in scope and immaterial to us. However, there can be no assurance that, in the future, the operations of our businesses will not violate such laws, rules, and regulations and that related investigations and similar reviews could result in adverse regulatory requirements, regulatory enforcement actions and/or fines.

Additional legislation, changes in rules, changes in the interpretation or enforcement of existing laws and rules, or the entering into businesses that subject us to new rules and regulations may directly affect our business, results of operations and financial condition.

FCA will be enforcing additional European Union issued regulations such as MIFID II and MIFIR for which implementation is scheduled for 2018. Principal areas of impact related to these regulatory texts will involve emergence and oversight of OTF's for trading OTC non-equity products, customer type reassessment, investor protection, enhanced conflict of interest and

execution policies, transparency obligations and extended transaction reporting requirements. We will continue to monitor all applicable developments in the ongoing implementation of MIFID II.

In accordance with these regulations we have applied for a license to operate an OTF to continue arranging OTC trades for energy contracts, and we are updating trading interfaces adding additional information to ensure continuity of trading on all trading venues we are a member of, enhancing the content of databases to comply with new transaction reporting, trade publication and position reporting obligations, liaising with clients to communicate upcoming changes and modifying policies and procedures to adjust/align them with the new upcoming regulatory environment.

The U.K.'s proposed withdrawal from the European Union could have an adverse effect on our business and financial results. On March 29, 2017, the U.K. government triggered the article 50 of the E.U. Treaty of Lisbon. This officially confirmed the U.K. intention withdraw its membership to the E.U. and the start for a two years negotiation process where the U.K. and the E.U. need to agree the terms of the withdrawal and potentially give consideration to the future of the relationship between the parties. Current uncertainty over whether the U.K. will ultimately leave the E.U., as well as the final outcome of the negotiations between the U.K. and E.U., could have an adverse effect on our business and financial results. The long-term effects of Brexit will depend on the terms negotiated between the U.K. and the E.U., which may take years to complete. Our operations in the U.K. as well as our global operations could be impacted by the global economic uncertainty caused by Brexit.

If we are unable to manage any of these risks effectively, our business could be adversely affected.

Item 1B. Unresolved Staff Comments

We have received no written comments regarding our periodic or current reports from the staff of the SEC that were issued 180 days or more preceding the end of our fiscal year 2017 that remain unresolved.

Item 2. Properties

The Company maintains offices in New York, New York; Winter Park, Florida; West Des Moines, Iowa; Chicago, Illinois; Kansas City, Missouri; St. Louis, Missouri; Bloomfield, Nebraska; Omaha, Nebraska; Minneapolis, Minnesota; Champaign, Illinois; Miami, Florida; Indianapolis, Indiana; Bowling Green, Ohio; Nashville, Tennessee; Lawrence, Kansas; Mobile, Alabama; Boca Raton, Florida; Twin Falls, Idaho; Birmingham, Alabama; Charlotte, North Carolina; Youngstown, Ohio; Atlanta, Georgia; Houston, Texas; Mexico City, Mexico; Buenos Aires, Argentina; Campinas, Brazil; Sao Paulo, Brazil; Maringa, Brazil; Passo Fundo, Brazil; Goiania, Brazil; Recife, Brazil; Sorriso, Brazil; Patrocinio, Brazil; Asuncion and Ciudad del Este, Paraguay; Bogota, Colombia; London, United Kingdom; Dublin, Ireland; Dubai, United Arab Emirates; Singapore, Singapore; Beijing and Shanghai, China; Hong Kong, and Sydney, Australia. All of our offices and other principal business properties are leased, except for the space in Buenos Aires, which we own. We believe that our leased and owned facilities are adequate to meet anticipated requirements for our current lines of business.

Item 3. Legal Proceedings

In addition to the matters discussed below, from time to time and in the ordinary course of business, we are involved in various legal actions and proceedings, including tort claims, contractual disputes, employment matters, workers' compensation claims and collections. We carry insurance that provides protection against certain types of claims, up to the policy limits of our insurance. In the opinion of management, possible exposure from loss contingencies in excess of the amounts accrued, and in addition to the possible losses discussed below, is not material to our earnings, financial position or liquidity.

The following is a summary of a significant legal matter.

Sentinel Litigation

Prior to the July 1, 2015 merger into INTL FCStone Financial, our subsidiary, FCStone, LLC, had a portion of its excess segregated funds invested with Sentinel Management Group Inc. ("Sentinel"), a registered futures commission merchant ("FCM") and an Illinois-based money manager that provided cash management services to other FCMs. In August 2007, Sentinel halted redemptions to customers and sold certain of the assets it managed to an unaffiliated third party at a significant discount. On August 17, 2007, subsequent to Sentinel's sale of certain assets, Sentinel filed for bankruptcy protection. In aggregate, \$15.5 million of FCStone, LLC's \$21.9 million in invested funds were returned to it before and after Sentinel's bankruptcy petition.

In August 2008, the bankruptcy trustee of Sentinel filed adversary proceedings against FCStone, LLC, and a number of other FCMs in the Bankruptcy Court for the Northern District of Illinois. The case was subsequently reassigned to the U.S. District Court, for the Northern District of Illinois. In the complaint, the trustee sought avoidance of alleged transfers or withdrawals of funds received by FCStone, LLC and other FCMs within 90 days prior to the filing of the Sentinel bankruptcy petition, as well as avoidance of post-petition distributions and disallowance of the proof of claim filed by FCStone, LLC. The trustee sought recovery of pre- and post-petition transfers totaling approximately \$15.5 million.

The trial of this matter took place, as a test case, during October 2012. The trial court entered a judgment against FCStone, LLC on January 4, 2013. On January 17, 2013, the trial court entered an agreed order, staying execution and enforcement, pending an appeal of the judgment. On March 19, 2014, the appeal court ruled in favor of FCStone, LLC. In April 2014, the trustee filed a petition for rehearing of the appeal. In May 2014, the U.S. Court of Appeals for the Seventh Circuit denied the petition. The trustee did not file a writ for certiorari with the U.S. Supreme Court during the time allotted to do so.

On February 10, 2015, based on a new theory, the trustee filed a motion for judgment against FCStone, LLC in the U.S. District Court, for the Northern District of Illinois, seeking to claw back the post-petition transfer of \$14.5 million and to recover the funds held in reserve in the name of FCStone, LLC. FCStone, LLC filed its opposition brief and an associated motion for judgment on March 17, 2015. The trustee filed its reply briefs on April 7, 2015 and we filed our reply briefs on April 22, 2015.

On March 28, 2016, the U.S. District Court for the Northern District of Illinois entered an order in favor of FCStone, LLC (now INTL FCStone Financial Inc.) and against the trustee on the trustee's post-petition claim, in light of the Seventh Circuit's opinion. The same court ruled against INTL FCStone Financial and in favor of the trustee with respect to the funds held in reserve accounts.

On April 25, 2016, INTL FCStone Financial filed a notice of appeal to the U.S. Court of Appeals for the Seventh Circuit relating to the portion of the final judgment dated March 28, 2016 of the district court and INTL FCStone Financial's claim to funds in reserve accounts. On April 26, 2016, the trustee filed its notice of appeal from the March 28, 2016 final judgment of the district court. On April 27, 2016, the court consolidated the two appeals and directed the trustee to file an opening brief. On June 27, 2016 the trustee filed his appellate brief. On August 31, 2016, the Futures Industry Association, Inc. filed an amicus curiae brief in support of INTL FCStone Financial's cross-appeal.

Oral argument was heard in the Seventh Circuit on June 7, 2017. On August 14, 2017, the Seventh Circuit ruled in favor of all of INTL FCStone Financial's arguments. The trustee petitioned the Seventh Circuit for a rehearing on September 11, 2017, seeking reconsideration of the court's prior ruling. On October 2, 2017 that petition was denied. With the Seventh Circuit having issued a mandate requiring the U.S. District Court for the Northern District of Illinois to enter a judgment in favor of INTL FCStone Financial on all counts on the issue of liability, INTL FCStone Financial filed a motion in the District Court on October 13, 2017 for an order directing the distribution of reserve funds in the approximate amount of \$2.0 million. This motion was argued in the District Court on October 19, 2017, and the District Court directed the parties to file proposed orders relating to the distribution of the reserve funds.

On October 24, 2017, INTL FCStone Financial Inc. submitted a judgment order and an order directing the trustee to carry out the requirements of the judgment. On October 24, 2017, the trustee filed an objection to INTL FCStone Financial's motion, and on November 8, 2017, INTL FCStone Financial filed its reply. The parties appeared before the District Court on November 28, 2017 to address all pending motions. INTL FCStone Financial requested immediate payment of funds due based on the August 14, 2017 ruling in its favor, however the trustee requested that the distribution of those reserve funds be held in abeyance pending his final appeal to the United States Supreme Court.

We have determined that losses related to the trustee's appeal are neither probable nor reasonably possible.

Our assessments are based on estimates and assumptions that have been deemed reasonable by management, but that may later prove to be incomplete or inaccurate, and unanticipated events and circumstances may occur that might cause us to change those estimates and assumptions.

Item 4. Mine Safety Disclosures

Not applicable.

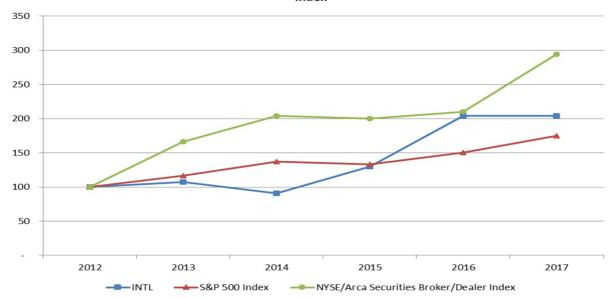
PART II

Item 5. Market for Registrant's Common Equity, Related Stockholder Matters and Issuer Purchases of Equity Securities

Our common stock is listed on The NASDAQ Stock Market LLC ("NASDAQ") under the symbol 'INTL'. Our common stock trades on the NASDAQ Global Select Market. As of September 30, 2017, there were approximately 334 registered holders of record of our common stock. The high and low sales prices per share of our common stock for each full quarterly period during fiscal 2017 and 2016 were as follows:

		 Price Range			
		High		Low	
2017:					
	Fourth Quarter	\$ 39.71	\$	33.11	
	Third Quarter	\$ 39.37	\$	33.45	
	Second Quarter	\$ 41.10	\$	35.75	
	First Quarter	\$ 44.71	\$	34.61	
2016:					
	Fourth Quarter	\$ 39.48	\$	26.38	
	Third Quarter	\$ 28.64	\$	25.17	
	Second Quarter	\$ 32.67	\$	24.87	
	First Quarter	\$ 36.02	\$	25.15	

Value over 5 years of \$100 invested on September 30, 2012 in each of the company's stock ("INTL"), S&P 500 Index and NYSE/Arca Securities Broker/Dealer Index



We have never declared any cash dividends on our common stock, and do not currently have any plans to pay dividends on our common stock. The payment of cash dividends in the future is subject to the discretion of the Board of Directors and will depend on our earnings, financial condition, capital requirements, contractual restrictions and other relevant factors. Our credit agreements currently prohibit the payment of cash dividends by us.

On August 17, 2017, our Board of Directors authorized for fiscal 2018, the repurchase of up to 1.0 million shares of our outstanding common stock from time to time in open market purchases and private transactions, commencing on October 1, 2017 and ending on September 30, 2018, subject to the discretion of the senior management team to implement our stock repurchase plan, and subject to market conditions and as permitted by securities laws and other legal, regulatory and contractual requirements and covenants.

Our common stock repurchase program activity for the three months ended September 30, 2017 was as follows:

<u>Period</u>	Total Number of Shares Purchased	rage Price Paid per Share	Total Number of Shares Purchased as Part of Publicly Announced Program	Maximum Number of Shares Remaining to be Purchased Under the Program
July 1, 2017 to July 31, 2017		\$ 		1,000,000
August 1, 2017 to August 31, 2017	_	_	_	1,000,000
September 1, 2017 to September 30, 2017	_	_	_	1,000,000
Total		\$ _	_	

Information relating to compensation plans under which our equity securities are authorized for issuance is set forth in Part III, Item 12 of our Annual Report on Form 10-K.

Item 6. Selected Financial Data

The following selected financial and operating data are derived from our consolidated financial statements and should be read in conjunction with Management's Discussion and Analysis of Financial Condition and Results of Operations, included in Item 7 and our Consolidated Financial Statements included in Item 8.

Selected Summary Financial Information

(in millions, except share and per share amounts)		2017		2016	2015		2014		2013	
Revenues: Sales of physical commodities	¢.	20.672.2	¢.	14 112 0	ф	24,000,0	¢.	22.546.4	¢.	42.024.5
2 0	\$	28,673.3	\$	14,112.0	\$	34,089.9	\$	33,546.4	\$	42,031.2
Trading gains, net		332.2		321.2		328.6		244.5		244.0
Commission and clearing fees		283.4		224.3		192.5		180.7		173.3
Consulting and management fees		64.8		42.0		42.5		42.1		35.1
Interest income		69.7		55.2		39.4		8.0		8.9
Other income		0.2		0.2		0.3		0.7		0.9
Total revenues		29,423.6		14,754.9		34,693.2		34,022.4		42,493.
Cost of sales of physical commodities		28,639.6		14,083.9		34,068.9		33,531.5		42,025.
Operating revenues		784.0		671.0		624.3		490.9		468.
Transaction-based clearing expenses		136.3		129.9		122.7		108.5		110.
Introducing broker commissions		113.0		68.9		52.7		49.9		40.5
Interest expense		42.1		28.3		17.1		10.5		7.9
Net operating revenues		492.6		443.9		431.8		322.0		309.
Compensation and other expenses:										
Compensation and benefits		295.7		263.9		251.1		201.9		198.
Communication and data services		39.4		32.7		28.1		25.8		23.
Occupancy and equipment rental		15.2		13.3		13.5		12.3		12.
Professional fees		15.2		14.0		12.5		14.9		12.
Travel and business development		13.3		11.5		10.5		9.9		10.
Depreciation and amortization		9.8		8.2		7.2		7.3		8.
Bad debts and impairments		4.3		4.4		7.3		5.5		0.
Bad debt on physical coal		47.0		_		_		_		_
Other		37.5		29.4		23.5		18.4		23.
Total compensation and other expenses		477.4		377.4		353.7		296.0		288.
Gain on acquisition				6.2						
Income from continuing operations, before tax		15.2		72.7		78.1		26.0		21.
Income tax expense		8.8		18.0		22.4		6.4		2.
Net income from continuing operations		6.4		54.7		55.7	_	19.6		18.
(Loss) income from discontinued operations, net of tax		0.4		J -1 ./		33.7		(0.3)		0.
Net income	\$	6.4	\$	54.7	\$	55.7	\$	19.3	\$	19.
	J.	0.4	Ф	J4./	Φ	33./	D.	13.3	J.	19
Earnings per share:										
Basic	\$	0.32	\$	2.94	\$	2.94	\$	1.01	\$	1.0
Diluted	\$	0.31	\$	2.90	\$	2.87	\$	0.98	\$	0.9
Number of shares:										
Basic		18,395,987		18,410,561		18,525,374		18,528,302		18,443,23
Diluted		18,687,354		18,625,372		18,932,235		19,132,302		19,068,49
Selected Balance Sheet Information:										
Total assets	\$	6,243.4	\$	5,950.3	\$	5,070.0	\$	3,039.7	\$	2,848.
Lenders under loans	\$	230.2	\$	182.8	\$	41.6	\$	22.5	\$	61.
Senior unsecured notes	\$	_	\$	44.5	\$	45.5	\$	45.5	\$	45.
Stockholders' equity	\$	449.9	\$	433.8	\$	397.1	\$	345.4	\$	335.

	 Year Ended September 30,								
	2017		2016		2015		2014		2013
Other Data:									
Return on average stockholders' equity (from continuing operations) $^{(a)}$	1.5%		13.2%		15.0%		5.8%		5.7%
EBITDA ^(b) (in millions)	\$ 67.1	\$	109.2	\$	102.4	\$	43.8	\$	37.1
Employees, end of period	1,607		1,464		1,231		1,141		1,094
Compensation and benefits as a percentage of operating revenues	37.7%		39.3%		40.2%		41.1%		42.4%

- (a) For all periods presented, the return on average stockholders' equity (from continuing operations) excludes the effects of discontinued operations, if any.
- (b) See "Non-GAAP Financial Measure" below.

Non-GAAP Financial Measure

EBITDA consists of net income from continuing operations before interest expense, income tax expense and depreciation and amortization. We have included EBITDA in our Form 10-K because we use it as an important supplemental measure of our performance and believe that it is frequently used by securities analysts, investors and other interested persons in the evaluation of companies in our industry, some of which present EBITDA when reporting their financial results. EBITDA is a financial measure that is not recognized by U.S. GAAP, and should not be considered as an alternative to operating revenues, net operating revenues, net income from continuing operations, net income or stockholders' equity calculated under U.S. GAAP or as an alternative to any other measures of performance derived in accordance with U.S. GAAP. The following table reconciles EBITDA with our net income from continuing operations.

	Year Ended September 30,										
(in millions)		2017		2016		2015		2014		2013	
Net income from continuing operations	\$	6.4	\$	54.7	\$	55.7	\$	19.6	\$	18.6	
Plus: interest expense		42.1		28.3		17.1		10.5		7.9	
Plus: depreciation and amortization		9.8		8.2		7.2		7.3		8.0	
Plus: income taxes		8.8		18.0		22.4		6.4		2.6	
EBITDA	\$	67.1	\$	109.2	\$	102.4	\$	43.8	\$	37.1	

Item 7. Management's Discussion and Analysis of Financial Condition and Results of Operations

The following discussion should be read together with the Consolidated Financial Statements and Notes thereto appearing elsewhere in this Annual Report on Form 10-K. Certain statements in "Management's Discussion and Analysis of Financial Condition and Results of Operations" are forward-looking statements that involve known and unknown risks and uncertainties, many of which are beyond our control. Words such as "may", "will", "should", "would", "anticipates", "expects", "intends", "plans", "believes", "seeks", "estimates" and similar expressions identify such forward-looking statements. The forward-looking statements contained herein are based on current expectations and entail various risks and uncertainties that could cause actual results to differ materially from those expressed in such forward-looking statements. Factors that might cause such a difference include, among other things, those set forth under "Risk Factors" and those appearing elsewhere in this Form 10-K. Readers are cautioned not to place undue reliance on these forward-looking statements, which reflect management's analysis only as of the date hereof. We assume no obligation to update these forward-looking statements to reflect actual results or changes in factors or assumptions affecting forward-looking statements. Readers are cautioned that any forward-looking statements are not guarantees of future performance.

Overview

INTL FCStone Inc. is a diversified global financial services organization providing execution, risk management and advisory services, market intelligence, and clearing services across assets classes and markets around the world. We help our customers access market liquidity, maximize profits and manage risk. We are a leader in the development of specialized financial services in commodities, securities, global payments, foreign exchange and other markets. Our revenues are derived primarily from financial products and advisory services that fulfill our customers' real needs and provide bottom-line benefits to their businesses. We create added value for our customers by providing access to global financial markets using our industry and financial expertise, deep partner and network relationships, insight and guidance, and integrity and transparency. Our customer-first approach differentiates us from large banking institutions, engenders trust, and has enabled us to establish leadership positions in a number of complex fields in financial markets around the world.

Our leadership positions span markets such as commodity risk management advisory services; global payments; market-making in international equities and other securities; fixed income; correspondent securities clearing and independent wealth management; physical trading and hedging of precious metals and select other commodities; execution of listed futures and options on futures contracts on all major commodity exchanges and foreign currency trading, among others. These businesses are supported by our global infrastructure of regulated operating subsidiaries, advanced technology platform and team of more than 1,600 employees. We currently serve more than 20,000 customers, located in more than 130 countries on five continents. Our recent acquisition of the Sterne Agee correspondent clearing and independent wealth management businesses added approximately 50 correspondent clearing relationships with more than 120,000 accounts of which 65,000 are related to the independent wealth management business acquired.

Our customers include producers, processors and end-users of nearly all widely traded physical commodities; commercial counterparties who are end-users of our products and services; governmental and non-governmental organizations; and commercial banks, asset managers, introducing broker-dealers, insurance companies, brokers, institutional investors and major investment banks. We believe our customers value us for our focus on their needs, our expertise and flexibility, our global reach, our ability to provide access to hard-to-reach markets and opportunities, and our status as a well-capitalized and regulatory-compliant organization.

We believe we are well positioned to capitalize on key trends impacting the financial services sector. Among others, these trends include the impact of increased regulation on banking institutions and other financial services providers; increased consolidation, especially of smaller sub-scale financial services providers and independent securities clearing firms; the growing importance and complexity of conducting secure cross-border transactions; and the demand among financial institutions to transact with well-capitalized counterparties.

We focus on mitigating exposure to market risk, ensuring adequate liquidity to maintain daily operations and making non-interest expenses variable, to the greatest extent possible. We report our operating segments based on services provided to customers. Our business activities are managed as operating segments and organized into reportable segments consisting of Commercial Hedging, Global Payments, Securities, Physical Commodities, and Clearing and Execution Services ("CES"). See Segment Information for a listing of our operating segment components.

Recent Events Affecting the Financial Services Industry

The Dodd-Frank Act created a comprehensive new regulatory regime governing the over-the-counter ("OTC") and listed derivatives markets. Most of the rules related to this regime have came into effect, however some important rules, such as those setting capital and margin requirements, have not been finalized or fully implemented. Effective September 2016, CFTC margin rules came into effect, imposing new requirements to exchange initial and variation margin, depending upon aggregate daily notional transactions outstanding, with an implementation period ending in 2020. CFTC capital rules have not been finalized and therefore it is too early to predict with any degree of certainty how we will be affected. We will continue to monitor all applicable developments in the ongoing implementation of the Dodd-Frank Act. The legislation and implementing regulations affect not only us, but also our customers and counterparties.

The European Markets Infrastructure Regulation ("EMIR") is the European regulations on OTC derivatives, central counterparties and trade repositories. The EMIR has been implemented across the European Economic Area member states by the European Banking Authority ("EBA") and Markets Authority ("ESMA"). ESMA is continuing to evaluate and set clearing obligations for certain OTC derivatives. We will continue to monitor all applicable developments in the ongoing implementation of EMIR.

The EMIR has imposed new requirements on our European operations, including (a) reporting derivatives to a trade repository; (b) putting in place certain risk management procedures for OTC derivative transactions that are not cleared; (c) changes to our clearing account models and increased central counterparty margin requirements. Reporting requirements came into effect in February 2014 and most risk mitigation procedures were set at the end of 2013. Implementation of collateral obligations applicable to non-cleared OTC transactions came into force this year. Contractual and operational changes have been implemented to accommodate the new requirements. ESMA is continuing to evaluate and set clearing obligations for certain OTC derivatives. These obligations are due to be rolled out with some complementary Markets in Financial Instruments Directive ("MIFID") provisions in 2018 complies with the enacted provisions and will do so when pending EMIR provisions are finalized as relevant to its activities.

In addition to the EMIR, the Financial Conduct Authority ("FCA") will be enforcing additional European Union issued regulations such as the MIFID II, and the Markets in Financial Instruments Regulation ("MIFIR") for which implementation is scheduled for 2018. Principal areas of impact related to these regulatory texts will involve emergence and oversight of organized trade facilities ("OTF's") for trading OTC non-equity products, customer type reassessment, investor protection, enhanced conflict of interest and execution policies, transparency obligations and extended transaction reporting requirements. We will continue to monitor all applicable developments in the ongoing implementation of MIFID II.

Fiscal 2017 Highlights

- Record annual operating revenues, grew 17% to \$784.0 million.
- Acquired the ICAP plc Europe, Middle East and Africa ("EMEA") oil voice brokerage business in the first quarter.
- Expanded our parent company syndicated committed loan facility to \$262.0 million.
- Redeemed our 8.5% Senior Notes on October 15, 2016.
- Introduced Automated Clearing House (ACH) connectivity in our Global Payments to enhance our solutions for high-volume, low-value cross-border payments.
- Precious Metals business became a Direct Participant to the London Bullion Market Association (LBMA) Gold Auction and launched its web-based Gold trading platform, PMXecute+.
- On August 1, 2017, we implemented the first phase of a new trade system related to our OTC commodities business.

Executive Summary

We achieved operating revenues growth of 17%, or \$113.0 million, in fiscal 2017 compared to the prior year, with increases in our Clearing and Execution Services ("CES"), Global Payments, Commercial Hedging and Physical Commodities segments, partially offset by lower operating revenues in our Securities segment. Our CES segment increased operating revenues by \$108.7 million, primarily related to contributions from our recent acquisitions of the correspondent securities clearing and independent wealth management businesses of Sterne Agee and ICAP plc's London-based EMEA oil voice brokerage business of \$75.3 million and \$26.7 million, respectively.

Overall segment income decreased 18%, as Physical Commodities decreased \$44.7 million and Securities decreased \$22.8 million, partially offset by increases in CES, Global Payments and Commercial Hedging adding \$15.6 million, \$10.8 million, and \$4.1 million, respectively.

The decline in Physical Commodities segment income was primarily the result of the charge to earnings related to a bad debt in our physical coal business discussed further below, which resulted in a \$45.3 million decrease in Physical Ag & Energy segment income partially offset by the \$0.6 million increase in Precious Metals.

The decline in Securities segment income was primarily driven by weaker operating revenues in our Debt Trading and Asset Management businesses compared to prior year's strong results in Argentina in those businesses. In addition, Equity Market-Making segment income declined as well, driven by lower market volatility which led to spread compression in these businesses.

CES segment income increased, primarily as a result of the acquisition of the correspondent securities clearing and independent wealth management businesses of Sterne Agee in the fourth quarter of fiscal 2016 as well as the acquisition of ICAP plc's London-based EMEA oil voice brokerage business at the beginning of our current year first quarter. The Sterne Agee businesses contributed \$13.9 million in segment income in fiscal 2017 while the Derivative Voice Brokerage business contributed \$4.6 million.

Global Payment segment income increased 27% as a result of a 46% increase in the number of payments made. That increase was partially offset by higher non-variable direct expenses. Commercial Hedging segment income increased primarily as a result of higher interest income as exchange-traded and OTC transactional revenues increased modestly.

On the expense side, we continue to focus on maintaining our variable cost model and limiting the growth of our non-variable expenses. To that end, variable expenses were 53% of total expenses in the current period compared to 58% in the prior year. Non-variable expenses increased 41%, or \$98.7 million year-over-year, primarily as a result of the bad debt on physical coal discussed further below and \$37.8 million in incremental expenses, including non-variable compensation, trade system costs, equipment and office space rental, professional fees and market information, from the acquisition of the Sterne Agee and ICAP businesses.

Net income decreased 88% to \$6.4 million in fiscal 2017 compared to fiscal 2016, primarily related to the bad debt on physical coal and a decline in our Securities segment, as well the increase in non-variable Corporate unallocated expenses. While the acquired correspondent securities clearing and independent wealth management business added \$12.4 million in incremental segment income, the additional Corporate unallocated expenses in these acquired businesses, resulted in a \$1.0 million pre-tax net loss in the current year. The acquired oil voice brokerage business, recognized segment income of \$4.6 million in fiscal 2017 with \$1.2 million of acquired Corporate unallocated expenses.

Bad Debt on Physical Coal

During the fourth quarter of fiscal 2017, we recorded a charge to earnings of \$47.0 million, to record an allowance for doubtful accounts related to a bad debt incurred in our physical coal business, conducted solely in our Singapore subsidiary, INTL Asia Pte. Ltd., with a coal supplier. Components of the bad debt on physical coal include allowances on amounts due to us from our supplier related to: coal paid for but not delivered to customers; reimbursement of demurrage claims, dead freight and other charges paid by INTL Asia Pte. Ltd. to its customers; reimbursement due for deficiencies in the quality of coal delivered to customers; and losses incurred related to the cancellation of open sales contracts.

We purchased coal delivered onto barges and paid 80% of the value against bills of lading and purchase invoices, with the remaining 20% payable following inspection upon delivery to customers' vessels. We took title of the coal when it was loaded onto barges and maintained title until it was offloaded onto customers' vessels. The logistics related to the delivery of coal to the customers' vessels was out-sourced to our coal supplier, and we determined that certain purchased coal was not delivered to our customers' vessels during the fourth quarter ended September 30, 2017. Furthermore, we determined that our supplier was unable to deliver such purchased coal to our customers. Demurrage claims, dead freight, and other penalty charges paid by INTL Asia Pte. Ltd. to its customers were due to be reimbursed by our supplier based on transaction agreements with our supplier. Subsequent to the end of the fourth quarter ended September 30, 2017, we determined our supplier was unable to make this reimbursement.

We received an acknowledgment of debt and a note from the supplier in our first quarter ending December 31, 2017. However, there is substantial uncertainty as to whether the supplier will be able to meet its financial obligations to us and as to the timing of any recovery. We are continuing our investigation into this matter and will pursue all legal avenues available to us. We have presented the bad debt on physical coal separately as a component of income from operations in our consolidated income statements.

We have exited the physical coal business. All remaining open sales contracts have been canceled. In our first quarter ending December 31, 2017, we expect to record an additional bad debt expense of \$1.0 million related to reimbursement due to us from the supplier for demurrage and other charges related to contracts with delivery dates subsequent to September 30, 2017. We do not anticipate any additional bad debt expense in connection with the physical coal business. We have no long-lived or intangible assets related to the physical coal business, and accordingly have recorded no impairment charges. We do not believe that the loss will adversely affect our on-going profitability as the physical coal business had not contributed significantly to income from operations. We believe any additional exit costs will not be material to our consolidated financial statements. INTL Asia Pte. Ltd. has been recapitalized following the bad debt in order for its other businesses to operate in normal course.

Selected Summary Financial Information

Results of Operations

Set forth below is our discussion of the results of our operations, as viewed by management, for the fiscal years ended September 30, 2017, 2016, and 2015.

Financial Overview

The following table shows an overview of our financial results:

Financial Overview (Unaudited)

	Year Ended September 30,								
(in millions)	2017	% Change	2016	% Change	2015				
Revenues:									
Sales of physical commodities	\$ 28,673.3	103 %	\$ 14,112.0	(59)%	\$ 34,089.9				
Trading gains, net	332.2	3 %	321.2	(2)%	328.6				
Commission and clearing fees	283.4	26 %	224.3	17 %	192.5				
Consulting and management fees	64.8	54 %	42.0	(1)%	42.5				
Interest income	69.7	26 %	55.2	40 %	39.4				
Other income	0.2	—%	0.2	(33)%	0.3				
Total revenues	29,423.6	99 %	14,754.9	(57)%	34,693.2				
Cost of sales of physical commodities	28,639.6	103 %	14,083.9	(59)%	34,068.9				
Operating revenues	784.0	17 %	671.0	7 %	624.3				
Transaction-based clearing expenses	136.3	5 %	129.9	6 %	122.7				
Introducing broker commissions	113.0	64 %	68.9	31 %	52.7				
Interest expense	42.1	49 %	28.3	65 %	17.1				
Net operating revenues	492.6	11 %	443.9	3 %	431.8				
Compensation and other expenses	295.7	12 %	263.9	5 %	251.1				
Bad debts	4.3	(2)%	4.4	(40)%	7.3				
Bad debt on physical coal	47.0	n/m	_	n/m	_				
Other expenses	130.4	20 %	109.1	14 %	95.3				
Total compensation and other expenses	477.4	26 %	377.4	7 %	353.7				
Gain on acquisition		(100)%	6.2	n/m					
Income from operations, before tax	\$ 15.2	(79)%	\$ 72.7	(7)%	\$ 78.1				

The selected data table below reflects key operating metrics used by management in evaluating our product lines, for the periods indicated:

	Year Ended September 30,										
		2017	% Change		2016	% Change		2015			
Volumes and Other Data:											
Exchange-traded - futures and options (contracts, 000's)		99,148.4	(1)%		99,667.4	—%		99,879.2			
OTC (contracts, 000's)		1,410.0	2 %		1,380.8	(17)%		1,670.0			
Global Payments (# of payments, 000's)		648.9	46 %		444.9	37 %		325.4			
Gold equivalent ounces traded (000's)		137,235.3	49 %		92,073.7	(27)%		126,365.5			
Equity Market-Making (gross dollar volume, millions)	\$	87,789.8	(1)%	\$	88,518.8	(10)%	\$	98,604.3			
Debt Trading (gross dollar volume, millions)	\$	133,352.3	24 %	\$	107,747.4	70 %	\$	63,502.6			
FX Prime Brokerage volume (U.S. notional, millions)	\$	620,917.8	7 %	\$	580,426.9	29 %	\$	449,344.1			
Average assets under management in Argentina (U.S. dollar, millions)	\$	564.9	— %	\$	562.4	(2)%	\$	572.1			
Average customer equity - futures and options (millions)	\$	2.015.9	7 %	\$	1.878.7	5 %	\$	1.788.2			

Operating Revenues

Year Ended September 30, 2017 Compared to Year Ended September 30, 2016

Operating revenues increased approximately 17% to \$784.0 million in fiscal 2017 compared to \$671.0 million in the prior year. Operating revenue growth was driven by a \$108.7 million increase in our CES segment, primarily as a result of incremental operating revenues from our recent acquisitions. In addition, Global Payments and Commercial Hedging operating revenues increased \$16.0 million and \$8.5 million, respectively. Physical Commodities segment operating revenues increased \$8.2 million versus the prior year. Offsetting this revenue growth was a \$23.5 million decline in operating revenues within our Securities segment.

Operating revenues for fiscal 2017 include a \$5.9 million pre-tax unrealized loss on interest rate swaps and U.S. Treasury notes held as part of our interest rate management strategy. The prior year period included a \$0.7 million pre-tax unrealized loss on interest rate swaps and U.S. Treasury notes held as part of our interest rate management strategy. On a segment basis, these unrealized losses are reported in the Corporate unallocated segment, while the amortized earnings on these investments are included in the Commercial Hedging and CES segments. During fiscal 2017, we liquidated our interest rate swap and U.S. Treasury note positions, held as part of the strategy, due to scheduled maturities as well as the close-outs of profitable positions as we determined there was no longer a sufficient interest rate spread between short-term and medium term rates.

Operating revenues in our CES segment increased 72% to \$259.8 million in fiscal 2017, primarily as a result of the acquisition of the Sterne Agee Correspondent Clearing and Independent Wealth Management businesses at the beginning of the fourth quarter of fiscal 2016, which added an incremental \$75.3 million in operating revenues in fiscal 2017. Also contributing to the revenue growth was the acquisition of ICAP plc's London-based EMEA oil voice brokerage business, at the beginning of the first quarter of fiscal 2017, which contributed \$26.7 million to fiscal 2017 operating revenues. The Exchange-traded Futures & Options business added \$8.8 million in operating revenues primarily as a result of an increase in the average rate per contract, while the FX Prime Brokerage business declined \$2.3 million, despite a 7% increase in customer volumes as spreads narrowed in this business.

Operating revenues in our Global Payments segment increased 22% in fiscal 2017 to \$89.2 million, as a result of a 46% increase in the number of global payments made which was partially offset by a narrowing of spreads in this business due to an increase in volume of smaller transactions from financial institutions.

Operating revenues in Commercial Hedging increased 4% in fiscal 2017 to \$244.6 million, primarily driven by a \$4.8 million increase in interest income. In addition exchange-traded revenues increased \$4.3 million, while OTC revenues declined \$1.5 million. An increase in agricultural and energy and renewable fuels revenues drove the increase in exchange-traded revenues.

Our Physical Commodity segment operating revenues increased 22% to \$44.8 million, as a result of a \$6.0 million increase in Physical Ag & Energy operating revenues, while Precious Metals added \$2.2 million in operating revenues.

Operating revenues in our Securities segment declined 13% to \$151.7 million in fiscal 2017 compared to the prior year. The Debt Trading and Asset Management businesses declined \$10.2 and \$6.3 million, respectively, as the prior year period reflected strong performance in our Argentina operations in these businesses following the devaluation of the Argentine Peso in December 2015. In addition, Equity Market-Making operating revenues declined \$5.7 million as a result of a narrowing of spreads due to lower market volatility. Investment Banking operating revenues declined \$1.0 million due both to weaker results in Argentina and management's decision to exit our domestic investment banking business.

Interest income increased \$14.5 million to \$69.7 million in fiscal 2017 compared to prior year, primarily driven a \$6.4 million increase in Debt Trading interest income. In addition, average customer equity in the Financial Ag & Energy and Exchange-traded Futures & Options components of our Commercial Hedging and CES segments increased 7% to \$2.0 billion in fiscal 2017 compared to the prior year, which combined with an increase in short term interest rates resulted in an aggregate \$8.1 million increase in interest income in these businesses. In addition, the acquisition of the Sterne Agee Correspondent Clearing business added an incremental \$3.9 million in interest income. These increases in interest income were partially offset by a \$5.5 million decline in the mark-to-market valuation on U.S. Treasury notes.

See Segment Information below for additional information on activity in each of the segments.

Year Ended September 30, 2016 Compared to Year Ended September 30, 2015

Operating revenues for fiscal 2016 and fiscal 2015 were \$671.0 million and \$624.3 million, respectively. Operating revenue growth was driven by strong growth in our Securities segment, which added \$45.4 million over the prior year, while the CES segment added \$27.7 million in operating revenue, driven by the acquisition of the Sterne Agee businesses which added an incremental \$24.1 million. In addition, the Physical Commodities segment added \$13.5 million over the prior year. This growth was partially offset by \$26.3 million and \$3.9 million declines in operating revenues in our Commercial Hedging and Global Payments segments, respectively.

Operating revenues in our Commercial Hedging segment decreased 10% in fiscal 2016 to \$236.1 million with a \$2.2 million increase in exchange-traded revenues to \$131.6 million being more than offset by a \$28.8 million decline in OTC revenues to \$82.2 million in fiscal 2016. Growth in the domestic grain markets and in our London operations drove a 10% increase in exchange-traded volumes. Lower OTC revenues were a result of a 17% decline in volumes, primarily as a result of lower customer volumes in the domestic and Latin American agricultural markets as well as the effect of lower energy prices and volatility.

Operating revenues in our Securities segment increased 35% in fiscal 2016 to \$175.2 million, primarily as a result of a \$42.3 million increase in our Debt Trading product line, primarily as a result of the acquisition of G.X. Clarke which was effective January 1, 2015 and thus only contributed operating revenues beginning in the second quarter of fiscal 2015. In addition, the business acquired showed strong growth in fiscal 2016, outperforming the similar period in the prior year. Strong performance in our Argentine operations also contributed to growth in debt trading operating revenues as well as in asset management. Investment banking operating revenues declined \$5.8 million following management's decision to exit the domestic investment banking business.

Operating revenues in our Global Payments segment declined 5% in fiscal 2016 to \$73.2 million compared to the prior year, as a 37% increase in the number of global payments made was more than offset by a narrowing of spreads as a result of a continuing increase in lower dollar value per payment transaction volume from financial institutions.

Physical Commodity segment operating revenues increased 58% to \$36.6 million in fiscal 2016 as a result of a \$9.7 million increase in Precious Metals operating revenues, as well as a \$3.6 million increase in Physical Ag & Energy operating revenues.

Operating revenues in our CES segment increased 22% in fiscal 2016 to \$151.1 million. Exchange-traded Futures & Options operating revenues increased \$4.2 million to \$106.1 million, while Foreign Exchange Prime Brokerage operating revenues declined \$0.6 million to \$20.9 million. The addition of the Sterne Agee correspondent clearing and independent wealth management businesses added \$24.1 million in incremental operating revenues.

Interest income increased \$15.8 million to \$55.2 million in fiscal 2016 compared to fiscal 2015, primarily driven by a \$14.9 million increase in our Debt Trading business. In addition, average customer equity in the exchange traded futures and options portions of our Commercial Hedging and CES segments increased 5% to \$1.9 billion in fiscal 2016 compared to fiscal 2015, which combined with an increase in short term interest rates and the continued implementation of our interest rate management program, resulted in an aggregate \$2.9 million increase in interest income in the exchange traded futures and options portions of these segments.

On July 1, 2015, we merged three of our wholly owned U.S. subsidiaries into our wholly owned subsidiary, INTL FCStone Financial Inc. In connection with the merger, we transferred our remaining available-for-sale investments, at fair value, to the trading category in accordance with the accounting requirements for broker-dealers. The July 1, 2015 transfer of securities resulted in \$5.4 million of pre-tax unrealized gains not previously recognized in earnings being included in operating revenues during the fourth quarter of fiscal 2015. In addition, operating revenues for fiscal 2015 included a \$1.2 million pre-tax gain on the sale of common stock held in the Intercontinental Exchange, Inc.

Interest and Transactional Expenses

Year Ended September 30, 2017 Compared to Year Ended September 30, 2016

Transaction-based clearing expenses: Transaction-based clearing expenses increased 5% to \$136.3 million in fiscal 2017 compared to \$129.9 million in fiscal 2016, and were 17% of operating revenues in fiscal 2017 compared to 19% in fiscal 2016. The increase in expense is primarily related to the activity of the Sterne Agee correspondent clearing and independent wealth management businesses, acquired during the fourth quarter of fiscal 2016 and thus only three months of expenses were included in fiscal 2016, resulting in higher expense of \$4.7 million. Additionally, increased activity across our Exchange-traded Futures & Options and Financial Ag & Energy components contributed to the higher costs, partially offset by lower ADR conversion fees in our Equity Market-Making component and lower Debt Trading transactional fees. The decrease in transaction-based clearing expenses as a percentage of operating revenue is primarily related to the impact of the incremental revenues from these acquired businesses, as well as the acquired oil voice brokerage business.

Introducing broker commissions: Introducing broker commissions increased 64% to \$113.0 million in fiscal 2017 compared to \$68.9 million in fiscal 2016, and were 14% of operating revenues in fiscal 2017 compared to 10% in fiscal 2016. The increase in expense is primarily related to the activity of the Sterne Agee independent wealth management business, acquired during the fourth quarter of fiscal 2016 and thus only three months of expenses were included in fiscal 2016, resulting in higher expense of \$42.1 million. Also, we experienced an increase in introducing broker commissions in our Exchange-traded Futures & Options and Financial Ag & Energy components, partially offset by decreased in our Debt Trading business in Argentina, and lower broker commissions in our Investment Banking component as we exited the domestic investment banking business during fiscal 2016.

Interest expense: Interest expense increased 49% to \$42.1 million in fiscal 2017 compared to \$28.3 million in fiscal 2016. The increase in interest expense is primarily related to the trading activities of our institutional dealer in fixed income securities, which resulted in higher interest expense of \$8.0 million. Additionally, increased credit line capacity and higher average borrowings outstanding on our corporate credit facility, available for working capital needs, and our physical commodity financing facility resulted in increased expense. Also, an increase in short-term rates resulted in higher costs in our Exchange-Traded Futures & Options component, as well as incremental interest related to our stock lending business started up during fiscal 2017 in our Equity Market-Making component.

Year Ended September 30, 2016 Compared to Year Ended September 30, 2015

Transaction-based clearing expenses: Transaction-based clearing expenses increased 6% to \$129.9 million in fiscal 2016 compared to \$122.7 million in fiscal 2015, and were 19% of operating revenues in fiscal 2016 compared to 20% in fiscal 2015. The increase in expense is primarily related to increased activity across our Exchange-traded Futures & Options, Debt Trading, LME Metals and Global Payments components, as well as higher operational costs associated with required regulatory transactional reporting.

Introducing broker commissions: Introducing broker commissions increased 31% to \$68.9 million in fiscal 2016 compared to \$52.7 million in fiscal 2015, and were 10% of operating revenues in fiscal 2016 compared to 8% in fiscal 2015. The increase in expense is primarily related to our acquisition of the independent wealth management business of Sterne Agee at the beginning of our fourth fiscal quarter, which added an incremental \$14.7 million. Also, introducing broker commissions increased in our Debt Trading business in Argentina, and we had higher broker commissions in our Investment Banking component as we completed our exit of the domestic investment banking business. These increases were partially offset by lower costs in our Global Payments segment activity.

Interest expense: Interest expense increased 65% to \$28.3 million in fiscal 2016 compared to \$17.1 million in fiscal 2015. The increase in interest expense is primarily related to the fixed income trading activities from our institutional dealer in fixed income securities, acquired on January 1, 2015, which resulted in higher interest expense of \$7.4 million. Additionally, higher average borrowings outstanding on the credit facilities available for working capital needs and financing of physical commodities resulted in increased expense.

Net Operating Revenues

Net operating revenues is one of the key measures used by management to assess the performance of our operating segments. Net operating revenue is calculated as operating revenue less transaction-based clearing expenses, introducing broker commissions and interest expense. Transaction-based clearing expenses represent variable expenses paid to executing brokers, exchanges, clearing organizations and banks in relation to our transactional volumes. Introducing broker commissions include commission paid to non-employee third parties that have introduced customers to us. Net operating revenues represent revenues available to pay variable compensation to risk management consultants and traders and direct non-variable expenses, as well as variable and non-variable expenses of operational and administrative employees.

Year Ended September 30, 2017 Compared to Year Ended September 30, 2016

Net operating revenues increased \$48.7 million, or 11%, to \$492.6 million in fiscal 2017 compared to \$443.9 million in fiscal 2016.

Year Ended September 30, 2016 Compared to Year Ended September 30, 2015

Net operating revenues increased \$12.1 million, or 3%, to \$443.9 million in fiscal 2016 compared to \$431.8 million in fiscal 2015.

Compensation and Other Expenses

The following table shows a summary of expenses, other than interest and transactional expenses.

	Year Ended September 30,								
(in millions)	2017	% Change	2016	% Change	2015				
Compensation and benefits:									
Fixed compensation and benefits	\$ 157.0	24 %	\$ 126.5	10 %	\$ 115.3				
Variable compensation and benefits	138.7	1 %	137.4	1 %	135.8				
	295.7	12 %	263.9	5 %	251.1				
Other non-compensation expenses:									
Communication and data services	39.4	20 %	32.7	16 %	28.1				
Occupancy and equipment rental	15.2	14 %	13.3	(1)%	13.5				
Professional fees	15.2	9 %	14.0	12 %	12.5				
Travel and business development	13.3	16 %	11.5	10 %	10.5				
Depreciation and amortization	9.8	20 %	8.2	14 %	7.2				
Bad debts	4.3	(2)%	4.4	(40)%	7.3				
Bad debt on physical coal	47.0	n/m	_	n/m	_				
Other expense	37.5	28 %	29.4	25 %	23.5				
	181.7	60 %	113.5	11 %	102.6				
Total compensation and other expenses	\$ 477.4	26 %	\$ 377.4	7 %	\$ 353.7				

Year Ended September 30, 2017 Compared to Year Ended September 30, 2016

Compensation and Other Expenses: Compensation and other expenses increased \$100.0 million, or 26%, to \$477.4 million in fiscal 2017 compared to \$377.4 million in fiscal 2016.

Compensation and Benefits: Total compensation and benefits expenses increased 12% to \$295.7 million in fiscal 2017 compared to \$263.9 million in fiscal 2016. Total compensation and benefits were 38% of operating revenues in fiscal 2017 compared to 39% of operating revenues in fiscal 2016. The variable portion of compensation and benefits increased 1% to \$138.7 million in fiscal 2017 compared to \$137.4 million in fiscal 2016. Variable compensation and benefits were 28% of net operating revenues in fiscal 2017 compared to 31% in fiscal 2016. Administrative, centralized operations and executive incentive compensation was \$16.7 million in fiscal 2017 compared to \$28.7 million in fiscal 2016, primarily due to the lower current year performance impacting executive incentive compensation, as well as declines among certain business lines.

The fixed portion of compensation and benefits increased 24% to \$157.0 million in fiscal 2017 compared to \$126.5 million in fiscal 2016. Non-variable salaries increased \$20.2 million, or 22%, primarily due to the activity of the Sterne Agee correspondent clearing and independent wealth management businesses, acquired during the fourth quarter of fiscal 2016 and thus only three months of expenses were included in fiscal 2016, and our acquisition of ICAP plc's London-based EMEA oil voice brokerage business, resulting in an aggregate addition of \$12.5 million. Additionally, we increased headcount across

several growing business lines as well as across several administrative departments. Employee benefits, excluding share-based compensation, increased \$8.0 million in fiscal 2017, primarily due to higher employer payroll, health care and retirement costs, as well as higher temporary personnel costs. Share-based compensation is a component of the fixed portion, and includes stock option and restricted stock expense. Share-based compensation was \$6.3 million in fiscal 2017 compared to \$5.1 million in fiscal 2016. The number of employees increased 10% to 1,607 at the end of fiscal 2017 compared to 1,464 at the end of fiscal 2016.

Other Non-Compensation Expenses: Other non-compensation expenses increased by 60% to \$181.7 million in fiscal 2017 compared to \$113.5 million in fiscal 2016. Communication and data services expenses increased \$6.7 million, primarily related to incremental trade systems and market information costs associated with the acquired businesses discussed above. Occupancy and equipment rental increased \$1.9 million, primarily as a result of the incremental costs from the leased office space of the acquired Sterne Agee correspondent clearing and independent wealth management businesses. Travel and business development fees increased \$1.8 million, primarily related to incremental costs from the acquired businesses, as well as higher costs across certain administrative departments. Depreciation and amortization increased \$1.6 million, primarily related to the increase in the amortization of intangible assets identified as part of our recent acquisition of ICAP plc's London-based EMEA oil voice brokerage business. Other expense increased \$8.1 million, primarily due to incremental costs from our acquisitions discussed above, including non-trading hardware and software licensing costs, insurance, and office expenses. Additionally, we experienced greater losses from trade errors in fiscal 2017 compared to fiscal 2016.

Excluding the bad debt on physical coal discussed below, bad debts decreased \$0.1 million year-over-year. During fiscal 2017, bad debts were \$4.3 million, primarily related to \$3.9 million in LME Metals customer deficits in our Commercial Hedging segment and \$0.2 million of uncollectible customer receivables in our Physical Ag & Energy and Derivative Voice Brokerage components. During fiscal 2016, bad debts were \$4.4 million, primarily related to \$3.6 million of customer deficits in our Commercial Hedging segment, \$0.4 million of uncollectible customer receivables in our Physical Ag & Energy component and \$0.4 million of uncollectible service fees and notes in our Securities segment.

Bad Debt on Physical Coal: During the fourth quarter of fiscal 2017, we recorded a charge to earnings of \$47.0 million, to record an allowance for doubtful accounts related to a bad debt incurred in our physical coal business, conducted solely in our Singapore subsidiary, INTL Asia Pte. Ltd., with a coal supplier. Components of the bad debt on physical coal include allowances on amounts due to us from our supplier related to: coal paid for but not delivered to customers; reimbursement of demurrage claims, dead freight and other charges paid by INTL Asia Pte. Ltd. to its customers; reimbursement due for deficiencies in the quality of coal delivered to customers; and losses incurred related to the cancellation of open sales contracts.

We purchased coal delivered onto barges and paid 80% of the value against bills of lading and purchase invoices, with the remaining 20% payable following inspection upon delivery to customers' vessels. We took title of the coal when it was loaded onto barges and maintained title until it was offloaded onto customers' vessels. The logistics related to the delivery of coal to the customers' vessels was out-sourced to our coal supplier, and we determined that certain purchased coal was not delivered to our customers' vessels during the fourth quarter ended September 30, 2017. Furthermore, we determined that our supplier was unable to deliver such purchased coal to our customers. Demurrage claims, dead freight, and other penalty charges paid by INTL Asia Pte. Ltd. to its customers were due to be reimbursed by our supplier based on transaction agreements with our supplier. Subsequent to the end of the fourth quarter ended September 30, 2017, we determined our supplier was unable to make this reimbursement.

We received an acknowledgment of debt and a note from the supplier in our first quarter ending December 31, 2017. However, there is substantial uncertainty as to whether the supplier will be able to meet its financial obligations to us and as to the timing of any recovery. We are continuing our investigation into this matter and will pursue all legal avenues available to us. We have presented the bad debt on physical coal separately as a component of income from operations in our consolidated income statements.

We have exited the physical coal business. All remaining open sales contracts have been canceled. In our first quarter ending December 31, 2017, we expect to record an additional bad debt expense of \$1.0 million related to reimbursement due to us from the supplier for demurrage and other charges related to contracts with delivery dates subsequent to September 30, 2017. We do not anticipate any additional bad debt expense in connection with the physical coal business. We have no long-lived or intangible assets related to the physical coal business, and accordingly have recorded no impairment charges. We do not believe that the loss will adversely affect our on-going profitability as the physical coal business had not contributed significantly to income from operations. We believe any additional exit costs will not be material to our consolidated financial statements. INTL Asia Pte. Ltd. has been recapitalized following the bad debt in order for its other businesses to operate in normal course.

Gain on Acquisition: See the discussion of Gain on Acquisition for the Year Ended September 30, 2016 Compared to Year Ended September 30, 2016 for details of the amount recorded during fiscal 2016.

Provision for Taxes: The effective income tax rate on income from operations was 58% in fiscal 2017 compared to 25% in fiscal 2016. Our effective income tax rate during fiscal 2017 was significantly higher than the U.S. federal statutory rate

primarily due to the bad debt on our physical coal business in Singapore being taxed at a lower rate resulting in less of a benefit to offset taxable earnings in other jurisdictions. Excluding the impact of the bad debt on physical coal, our effective tax rates was 20.7% in fiscal 2017. Our effective income tax rate in fiscal 2016 was lower than the U.S federal statutory rate primarily due to a higher mix of earnings taxed at lower rates in foreign jurisdictions as well as the impact of the bargain purchase gain on the acquired businesses from Sterne Agee. The effective income tax rate can vary from period to period depending on, among other factors, the geographic and business mix of our earnings. Generally, when the percentage of pretax earnings generated from the U.S. increases, our effective income tax rate increases.

Year Ended September 30, 2016 Compared to Year Ended September 30, 2015

Compensation and Other Expenses: Compensation and other expenses increased \$23.7 million, or 7%, to \$377.4 million in fiscal 2016 compared to \$353.7 million in fiscal 2015.

Compensation and Benefits: Total compensation and benefits expenses increased 5% to \$263.9 million in fiscal 2016 compared to \$251.1 million in fiscal 2015. Total compensation and benefits were 39% of operating revenues in fiscal 2016 compared to 40% of operating revenues in fiscal 2015. The variable portion of compensation and benefits increased 1% to \$137.4 million in fiscal 2016 compared to \$135.8 million in fiscal 2015. Variable compensation and benefits were 31% of net operating revenues in fiscal 2016 compared to 31% in fiscal 2015. Administrative, centralized operations and executive incentive compensation was \$28.7 million in fiscal 2016 compared to \$25.1 million in fiscal 2015, primarily related to incremental expense from a full year of cost in regard to the acquisition of the Rates Division in January 2015 and one quarter of cost related to the acquired correspondent clearing and independent wealth management businesses of Sterne Agee in July 2016.

The fixed portion of compensation and benefits increased 10% to \$126.5 million in fiscal 2016 compared to \$115.3 million in fiscal 2015. Non-variable salaries increased \$6.4 million, or 7%, primarily due to incremental costs from the acquisitions of the Rates Division and businesses of Sterne Agee, and additional headcount increases across certain front office and administrative departments. Employee benefits, excluding share-based compensation, increased \$3.2 million in fiscal 2016, primarily due to higher employer payroll, health care and retirement costs, as well as higher temporary personnel costs. Share-based compensation is a component of the fixed portion, and includes stock option and restricted stock expense. Share-based compensation was \$5.1 million in fiscal 2016 compared to \$3.6 million in fiscal 2015. The number of employees increased 19% to 1,464 at the end of fiscal 2016 compared to 1,231 at the end of fiscal 2015.

Other Non-Compensation Expenses: Other non-compensation expenses increased by 11% to \$113.5 million in fiscal 2016 compared to \$102.6 million in fiscal 2015. Communication and data services expenses increased \$4.6 million, primarily due to increases in market information and trade system expenses across various business activities, as well as incremental costs from the acquisition of the Sterne businesses. Professional fees increased \$1.5 million, primarily due to higher consultancy costs related to direct business, operational and administrative activities, partially offset by lower legal service costs. Travel and business development fees increased \$1.0 million, primarily within our Commercial Hedging and Securities segments as well as incremental costs from the acquired businesses. Depreciation and amortization increased \$1.0 million, primarily related to higher software depreciation. Other expense increased \$5.9 million, primarily as a result of the costs of holding our internal bi-annual global sales meeting in fiscal 2016 as well as higher non-trading hardware costs, hosted customer conference costs, recruiting costs and incremental costs from the acquired businesses.

Bad debts decreased \$2.9 million year-over-year. During fiscal 2016, bad debts were \$4.4 million, primarily related to \$3.6 million of customer deficits in our Commercial Hedging segment, \$0.4 million of uncollectible customer receivables in our Physical Ag & Energy component of our Physical Commodities segment and \$0.4 million of uncollectible service fees and notes in our Securities segment. During fiscal 2015, bad debts were \$7.3 million, primarily related to \$2.8 million of customer receivables in our Physical Ag & Energy component, \$2.3 million of OTC customer deficits and \$0.6 million of LME Metals customer deficits in our Commercial Hedging segment, \$0.5 million of uncollectible service fees and notes in our Securities segment, and \$1.1 million of notes receivable related to loans pertaining to a former acquisition.

Gain on Acquisition: In the fiscal fourth quarter of 2016, we acquired the correspondent securities clearing and independent wealth management businesses of Sterne Agee. The purchase price of \$45.0 million represented a discount to the preliminary allocation of fair value to the net assets of the Sterne entities. The \$6.2 million discount in the purchase price as compared to the preliminary allocation of fair value to the net assets at closing was reflected as a gain on acquisition in the Consolidated Income Statement for fiscal 2016.

Provision for Taxes: The effective income tax rate on income from operations was 25% in fiscal 2016 compared to 29% in fiscal 2015, and was impacted by the bargain purchase gain on the acquired businesses from Sterne Agee during fiscal 2016. The effective income tax rate can vary from period to period depending on, among other factors, the geographic and business mix of our earnings. Generally, when the percentage of pretax earnings generated from the U.S. increases, our effective income

tax rate increases. Our effective income tax rate during both periods was lower than the U.S. federal statutory rate primarily due to a higher mix of earnings taxed at lower rates in foreign jurisdictions.

Unallocated Costs and Expenses

The following table is a breakout of our unallocated costs and expenses from the total costs and expenses shown above. The unallocated costs and expenses include certain shared services such as information technology, accounting and treasury, credit and risk, legal and compliance, and human resources and other activities.

	Year Ended September 30,								
(in millions)		2017	% Change		2016	% Change		2015	
Compensation and benefits:		,							
Fixed compensation and benefits	\$	59.7	31 %	\$	45.4	24 %	\$	36.7	
Variable compensation and benefits		14.8	(44)%		26.5	15 %		23.1	
		74.5	4 %		71.9	20 %		59.8	
Other non-compensation expenses:									
Communication and data services		7.1	18 %		6.0	33 %		4.5	
Occupancy and equipment rental		15.1	14 %		13.2	(1)%		13.4	
Professional fees		8.4	8 %		7.8	3 %		7.6	
Travel and business development		3.2	33 %		2.4	4 %		2.3	
Depreciation and amortization		8.2	22 %		6.7	16 %		5.8	
Bad debts and impairments		_	—%		_	n/m		1.1	
Other expense		20.8	6 %		19.7	11 %		17.8	
		62.8	13 %		55.8	6 %		52.5	
Total compensation and other expenses	\$	137.3	8 %	\$	127.7	14 %	\$	112.3	

Year Ended September 30, 2017 Compared to Year Ended September 30, 2016

Total unallocated costs and other expenses increased \$9.6 million to \$137.3 million in fiscal 2017 compared to \$127.7 million in fiscal 2016. Compensation and benefits increased \$2.6 million, or 4% to \$74.5 million in fiscal 2017 compared to \$71.9 million in fiscal 2016.

During fiscal 2017, the increase in fixed compensation and benefits is primarily related to the incremental unallocated costs from the acquisition of the Sterne Agee correspondent clearing and independent wealth management businesses and increases in several administrative departments, most notably our information technology department. The decrease in variable compensation and benefits is primarily related to lower current year performance impacting executive incentive compensation. The increase in communication and data services is primarily due to increased market information costs.

Year Ended September 30, 2016 Compared to Year Ended September 30, 2015

Total unallocated costs and other expenses increased \$15.4 million to \$127.7 million in fiscal 2016 compared to \$112.3 million in fiscal 2015. Compensation and benefits increased \$12.1 million, or 20% to \$71.9 million in fiscal 2016 compared to \$59.8 million in fiscal 2015.

During fiscal 2016, the increase in fixed and variable compensation and benefits is primarily related to the incremental costs from the acquisitions of G.X. Clarke and the correspondent clearing and independent wealth management businesses from Sterne Agee, higher management incentives earned in Argentina and expansion of our information technology department. The increase in communication and data services is primarily due to increased market information costs. The increase in other expense is primarily related to higher centralized operations costs and costs of holding our internal bi-annual global sales meeting during fiscal 2016. Excluding the incremental unallocated costs from the acquisitions of G.X. Clarke and the correspondent clearing and independent wealth management businesses from Sterne Agee, total compensation and other expenses increased 10% over the prior year.

Variable vs. Fixed Expenses

			Year Ended S	September 30,		
(in millions)	2017	% of Total	2016	% of Total	2015	% of Total
Variable compensation and benefits	\$ 138.7	19%	\$ 137.4	24%	\$ 135.8	26%
Transaction-based clearing expenses	136.3	19%	129.9	23%	122.7	23%
Introducing broker commissions	113.0	15%	68.9	11%	52.7	10%
Total variable expenses	388.0	53%	 336.2	58%	311.2	59%
Fixed compensation and benefits	157.0	22%	126.5	22%	115.3	22%
Other fixed expenses	130.4	18%	109.1	19%	95.3	18%
Bad debts	4.3	1%	4.4	1%	7.3	1%
Bad debt on physical coal	47.0	6%	_	—%	_	—%
Total non-variable expenses	338.7	47%	240.0	42%	217.9	41%
Total non-interest expenses	\$ 726.7	100%	\$ 576.2	100%	\$ 529.1	100%

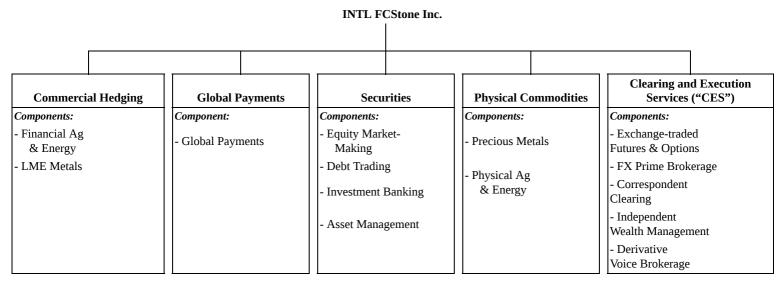
We seek to make our non-interest expenses variable to the greatest extent possible, and to keep our fixed costs as low as possible. The table above shows an analysis of our variable expenses and non-variable expenses as a percentage of total non-interest expenses for the years ended September 30, 2017, 2016, and 2015.

Our variable expenses consist of variable compensation paid to traders and risk management consultants, bonuses paid to operational, administrative and executive employees, transaction-based clearing expenses and introducing broker commissions. As a percentage of total non-interest expenses, variable expenses were 53% in fiscal 2017, 58% in fiscal 2016 and 59% in fiscal 2015.

See the discussion of Bad Debt on Physical Coal in the Executive Summary previously discussed for additional information.

Segment Information

Our business activities are managed as operating segments and organized into reportable segments as follows:



We report our operating segments based on services provided to customers. Net contribution is one of the key measures used by management to assess the performance of each segment and for decisions regarding the allocation of our resources. Net contribution is calculated as revenues less direct cost of sales, transaction-based clearing expenses, introducing broker commissions, interest expense and variable compensation. Variable compensation paid to risk management consultants and traders generally represents a fixed percentage of an amount equal to revenues generated, and in some cases, revenues generated less transaction-based clearing expense and related charges, base salaries and an overhead allocation.

Segment income is calculated as net contribution less non-variable direct expenses of the segment. These non-variable direct expenses include trader base compensation and benefits, operational charges, communication and data services, business development, professional fees, bad debt expense, trade errors and direct marketing expenses.

Total Segment Results

The following table shows summary information concerning all of our business segments combined.

				Year Ended Se	ptember 30,		
(in millions)	2017	% of Operating Revenues		2016	% of Operating Revenues	2015	% of Operating Revenues
Revenues:							
Sales of physical commodities	\$ 28,673.3		\$	14,112.0		\$ 34,089.9	
Trading gains, net	329.4			318.7		322.3	
Commission and clearing fees	282.9			224.2		192.5	
Consulting and management fees	63.7			41.0		42.5	
Interest income	80.3			60.2		37.5	
Other	0.1			_		_	
Total revenues	 29,429.7			14,756.1		34,684.7	
Cost of sales of physical commodities	28,639.6			14,083.9		34,068.9	
Operating revenues	 790.1	100%		672.2	100%	615.8	100%
Transaction-based clearing expenses	133.9	17%		126.8	19%	121.0	20%
Introducing broker commissions	112.9	14%		68.9	10%	52.7	9%
Interest expense	34.3	4%		20.8	3%	10.8	2%
Net operating revenues	 509.0			455.7		431.3	
Variable direct compensation and benefits	122.0	15%		108.7	16%	110.7	18%
Net contribution	387.0		_	347.0		 320.6	
Non-variable direct expenses	218.0	28%		141.0	21%	132.5	22%
Segment income	\$ 169.0		\$	206.0		\$ 188.1	

Year Ended September 30, 2017 Compared to Year Ended September 30, 2016

The net contribution of all our business segments increased 12% to \$387.0 million in fiscal 2017 compared to \$347.0 million in fiscal 2016. Segment income decreased (18)% to \$169.0 million in fiscal 2017 compared to \$206.0 million in fiscal 2016.

Year Ended September 30, 2016 Compared to Year Ended September 30, 2015

The net contribution of all our business segments increased 8% to \$347.0 million in fiscal 2016 compared to \$320.6 million in fiscal 2015. Segment income increased 10% to \$206.0 million in fiscal 2016 compared to \$188.1 million in fiscal 2015.

Commercial Hedging

We serve our commercial customers through our team of risk management consultants, providing a high-value-added service that we believe differentiates us from our competitors and maximizes the opportunity to retain our customers. Our risk management consulting services are designed to quantify and monitor commercial entities' exposure to commodity and financial risk. Upon assessing this exposure, we develop a plan to control and hedge these risks with post-trade reporting against specific customer objectives. Our customers are assisted in the execution of their hedging strategies through a wide range of products from listed exchange-traded futures and options, to basic OTC instruments that offer greater flexibility, to structured OTC products designed for customized solutions.

Our services span virtually all traded commodity markets, with the largest concentrations in agricultural and energy commodities (consisting primarily of grains, energy and renewable fuels, coffee, sugar, cotton, and food service) and base metals products listed on the LME. Our base metals business includes a position as a Category One ring dealing member of the LME, providing execution, clearing and advisory services in exchange-traded futures and OTC products. We also provide execution of foreign currency forwards and options and interest rate swaps as well as a wide range of structured product solutions to our commercial customers who are seeking cost-effective hedging strategies. Generally, our customers direct their own trading activity, and our risk management consultants do not have discretionary authority to transact trades on behalf of our customers.

The following table provides the financial performance for Commercial Hedging for the periods indicated.

	Year Ended September 30,								
(in millions)		2017	% Change	2016	% Change		2015		
Revenues:									
Sales of physical commodities	\$	_	_	\$ —	_	\$	_		
Trading gains, net		114.8	(3)%	118.7	(22)%		152.3		
Commission and clearing fees		101.8	7 %	95.1	8 %		88.0		
Consulting and management fees		14.6	6 %	13.8	(9)%		15.1		
Interest income		13.3	56 %	8.5	21 %		7.0		
Other		0.1	_	_	_		_		
Total revenues		244.6	4 %	236.1	(10)%		262.4		
Cost of sales of physical commodities		_	_	_	_		_		
Operating revenues		244.6	4 %	236.1	(10)%		262.4		
Transaction-based clearing expenses		29.8	7 %	27.9	1 %		27.6		
Introducing broker commissions		19.9	2 %	19.6	(2)%		19.9		
Interest expense		0.6	50 %	0.4	100 %		0.2		
Net operating revenues		194.3	3 %	188.2	(12)%		214.7		
Variable direct compensation and benefits		52.5	(2)%	53.8	(15)%		63.0		
Net contribution		141.8	6 %	134.4	(11)%		151.7		
Non-variable direct expenses		69.0	5 %	65.7	(1)%		66.1		
Segment income	\$	72.8	6 %	\$ 68.7	(20)%	\$	85.6		

The following tables set forth transactional revenues and selected data for Commercial Hedging for the periods indicated.

				Exc	hange-traded					
		Year Ended September 30,								
		2017	% Change		2016	% Change		2015		
Transactional revenues (in millions):										
Agricultural	\$	71.8	3%	\$	69.6	12%	\$	62.0		
Energy and renewable fuels		6.7	18%		5.7	(16)%		6.8		
LME metals		50.1	1%		49.5	(6)%		52.8		
Other		7.3	7%		6.8	(13)%		7.8		
	\$	135.9	3%	\$	131.6	2%	\$	129.4		
Selected data:	_									
Futures and options (contracts, 000's)		23,785.7	4%		22,810.2	10%		20,686.1		
Average rate per contract	\$	5.61	(1)%	\$	5.66	(8)%	\$	6.16		
Average customer equity - futures and options (millions)	\$	938.1	2%	\$	923.6	9%	\$	844.8		
					ОТС					
			Yo	ar Enc	led September 3	30,				

	 			OTC							
	 Year Ended September 30,										
	2017	% Change		2016	% Change		2015				
Transactional revenues (in millions):											
Agricultural	\$ 53.4	1%	\$	52.9	(23)%	\$	68.3				
Energy and renewable fuels	18.4	(5)%		19.4	(42)%		33.3				
Other	8.9	(10)%		9.9	5%		9.4				
	\$ 80.7	(2)%	\$	82.2	(26)%	\$	111.0				
Selected data:											
Volume (contracts, 000's)	1,410.0	2%		1,380.8	(17)%		1,670.0				
Average rate per contract	\$ 54.61	(5)%	\$	57.50	(10)%	\$	64.19				

For information about the assets of this segment, see Note 21 to the Consolidated Financial Statements.

Year Ended September 30, 2017 Compared to Year Ended September 30, 2016

Operating revenues increased 4% to \$244.6 million in fiscal 2017 compared to \$236.1 million in fiscal 2016. Exchange-traded revenues increased 3% to \$135.9 million in fiscal 2017, resulting primarily from higher agricultural and energy and renewable fuels revenues. Those increases were partially offset by a modest decline in LME metals. Overall exchange-traded contract volume increased 4%, while the average rate per contract declined to \$5.61.

OTC revenues decreased marginally to \$80.7 million in fiscal 2017 while OTC volumes increased 2% to 1.41 million contracts in fiscal 2017 compared to 1.38 million in fiscal 2016. OTC revenues were relatively flat with the prior year, as modest OTC volume growth was offset by lower spreads across virtually all commodity sectors leading to a 5% decline in the average rate per contract.

Consulting and management fees increased 6% to \$14.6 million in fiscal 2017 compared to \$13.8 million in fiscal 2016 while interest income, increased 56%, to \$13.3 million in fiscal 2017 compared to \$8.5 million in fiscal 2016. The increase in interest income is driven by an increase in short term interest rates as well as a 2% increase in average customer equity.

Segment income increased 6% to \$72.8 million in fiscal 2017 compared to \$68.7 million in fiscal 2016, driven by the growth in operating revenues, partially offset by a \$3.3 million increase in non-variable direct expenses. The increase in non-variable direct expenses was primarily related to an increase in operations charges and non-variable clearing expenses. Variable expenses, excluding interest, expressed as a percentage of operating revenues decreased to 42% in fiscal 2017 compared to 43% in fiscal 2016.

Year Ended September 30, 2016 Compared to Year Ended September 30, 2015

Operating revenues decreased 10% to \$236.1 million in fiscal 2016 compared to \$262.4 million in fiscal 2015. Exchange-traded revenues increased 2% to \$131.6 million in fiscal 2016, resulting primarily from growth in the domestic grain markets as well as growth in our London operations. Those increases were tempered by declines in LME metals and energy markets. Overall exchange-traded contract volume increased 10%, while the average rate per contract decreased to \$5.66.

OTC revenues decreased 26% to \$82.2 million in fiscal 2016 as OTC volumes decreased 17% to 1.4 million contracts in fiscal 2016 compared to 1.7 million in fiscal 2015. The OTC volume decline was primarily driven by lower customer volumes in the domestic and Latin American agricultural markets. In addition, the effect of lower energy prices and volatility resulted in a decline in energy and renewable fuels OTC revenues. In addition, we experienced lower spreads across virtually all commodity sectors leading to a 10% decline in the average rate per contract.

Consulting and management fees decreased 9% to \$13.8 million in fiscal 2016 compared to \$15.1 million in fiscal 2015 while interest income, which remains constrained by low short-term interest rates, increased 21%, to \$8.5 million in fiscal 2016 compared to \$7.0 million in fiscal 2015. The increase in interest income is driven by a 9% increase in average customer equity as well as an increase in short term interest rates.

Segment income decreased 20% to \$68.7 million in fiscal 2016 compared to \$85.6 million in fiscal 2015, driven by the decline in operating revenues. Variable expenses, excluding interest, expressed as a percentage of operating revenues increased to 43% in fiscal 2016 compared to 42% in fiscal 2015.

Global Payments

We provide global payment solutions to banks and commercial businesses as well as charities and non-governmental organizations and government organizations. We offer payments services in more than 175 countries and 140 currencies, which we believe is more than any other payments solution provider, and provide competitive and transparent pricing.

Our proprietary FXecute global payments platform is integrated with a financial information exchange ("FIX") protocol. This FIX protocol is an electronic communication method for the real-time exchange of information, and we believe it represents one of the first FIX offerings for cross-border payments in exotic currencies. FIX functionality allows customers to view real time market rates for various currencies, execute and manage orders in real-time, and view the status of their payments through the easy-to-use portal.

Additionally, as a member of the Society for Worldwide Interbank Financial Telecommunication ("SWIFT"), we are able to offer our services to large money center and global banks seeking more competitive international payments services.

Through this single comprehensive platform and our commitment to customer service, we believe we are able to provide simple and fast execution, ensuring delivery of funds in any of these countries quickly through our global network of approximately 300 correspondent banks. In this business, we primarily act as a principal in buying and selling foreign currencies on a spot basis. We derive revenue from the difference between the purchase and sale prices.

We believe our customers value our ability to provide exchange rates that are significantly more competitive than those offered by large international banks, a competitive advantage that stems from our years of foreign exchange expertise focused on smaller, less liquid currencies.

The following table provides the financial performance and selected data for Global Payments for the periods indicated.

		Year Ended September 30,											
(in millions)		2017	% Change	2016	% Change	2015							
Revenues:													
Sales of physical commodities	\$	_	_	\$ —	— \$	_							
Trading gains, net		86.7	22 %	71.1	(6)%	75.4							
Commission and clearing fees		2.5	19 %	2.1	31 %	1.6							
Consulting and management fees		_	_	_	_	_							
Interest income		_	_	_	(100)%	0.1							
Other		_	_	_	_	_							
Total revenues		89.2	22 %	73.2	(5)%	77.1							
Cost of sales of physical commodities		_	_	_	_	_							
Operating revenues		89.2	22 %	73.2	(5)%	77.1							
Transaction-based clearing expenses		4.6	7 %	4.3	23 %	3.5							
Introducing broker commissions		3.8	9 %	3.5	(30)%	5.0							
Interest expense		0.2	100 %	0.1	— %	0.1							
Net operating revenues		80.6	23 %	65.3	(5)%	68.5							
Variable direct compensation and benefits		16.2	24 %	13.1	(6)%	14.0							
Net contribution		64.4	23 %	52.2	(4)%	54.5							
Non-variable direct expenses		13.8	11 %	12.4	11 %	11.2							
Segment income	\$	50.6	27 %	\$ 39.8	(8)% \$	43.3							
Selected data:	_												
Global Payments (# of payments, 000's)		648.9	46 %	444.9	37 %	325.4							
Average revenue per trade	\$	137.46	(16)%	\$ 164.53	(31)% \$	236.94							

For information about the assets of this segment, see Note 21 to the Consolidated Financial Statements.

Year Ended September 30, 2017 Compared to Year Ended September 30, 2016

Operating revenues increased 22% to \$89.2 million in fiscal 2017 compared to \$73.2 million in fiscal 2016. The volume of payments made increased by 46%, as we continue to benefit from an increase in financial institutions and other customers utilizing our electronic transaction order system, however this was partially offset by a 16% decrease in the average revenue per trade.

Segment income increased 27% to \$50.6 million in fiscal 2017 compared to \$39.8 million in fiscal 2016. The increase primarily resulted from the increase in operating revenues, partially offset by an increase in non-variable direct expenses, primarily in compensation and benefits, trade system costs, and operations charges. Variable expenses, excluding interest, expressed as a percentage of operating revenues was 28% in fiscal 2017 compared to 29% in fiscal 2016.

Year Ended September 30, 2016 Compared to Year Ended September 30, 2015

Operating revenues decreased 5% to \$73.2 million in fiscal 2016 compared to \$77.1 million in fiscal 2015. The volume of payments made increased by 37%, as we continued to benefit from an increase in financial institutions and other customers utilizing our electronic transaction order system, however this was more than offset by a 31% decrease in the average revenue per trade.

Segment income decreased 8% to \$39.8 million in fiscal 2016 compared to \$43.3 million in fiscal 2015. The decrease primarily resulted from the lower operating revenues as well as a \$1.2 million increase in non-variable expenses including compensation and related benefits as well as trade system costs. Variable expenses, excluding interest, expressed as a percentage of operating revenues was 29% in fiscal 2016 which was flat with fiscal 2015.

Securities

We provide value-added solutions that facilitate cross-border trading and believe our customers value our ability to manage complex transactions, including foreign exchange, utilizing our local understanding of market convention, liquidity and settlement protocols around the world. Our customers include U.S.-based regional and national broker-dealers and institutions investing or executing customer transactions in international markets and foreign institutions seeking access to the U.S. securities markets. We are one of the leading market makers in foreign securities, including unlisted ADRs, GDRs and foreign ordinary shares. We make markets in over 3,600 ADRs, GDRs and foreign ordinary shares, of which over 2,000 trade in the OTC market. In addition, we will, on request, make prices in more than 10,000 unlisted foreign securities. We are also a broker-dealer in Argentina where we are active in providing institutional executions in the local capital markets.

We act as an institutional dealer in fixed income securities, including U.S. Treasury, U.S. government agency, agency mortgage-backed and asset-backed securities to a customer base including asset managers, commercial bank trust and investment departments, broker-dealers and insurance companies.

We originate, structure and place debt instruments in the international and domestic capital markets. These instruments include complex asset-backed securities (primarily in Argentina) and domestic municipal securities. On occasion, we may invest our own capital in debt instruments before selling them. We also actively trade in a variety of international debt instruments as well as operate an asset management business in which we earn fees, commissions and other revenues for management of third party assets and investment gains or losses on our investments in funds and proprietary accounts managed either by our investment managers or by independent investment managers.

The following table provides the financial performance for Securities for the periods indicated.

	Year Ended September 30,									
(in millions)		2017	% Change	2016	% Change		2015			
Revenues:										
Sales of physical commodities	\$	_	_	\$ —	_	\$	_			
Trading gains, net		81.7	(25)%	108.6	43 %		76.1			
Commission and clearing fees		10.4	(3)%	10.7	81 %		5.9			
Consulting and management fees		13.6	(22)%	17.5	(27)%		24.0			
Interest income		46.0	20 %	38.4	61 %		23.8			
Other		_	_	_	— %		_			
Total revenues		151.7	(13)%	175.2	35 %		129.8			
Cost of sales of physical commodities		_	_	_	_		_			
Operating revenues		151.7	(13)%	175.2	35 %		129.8			
Transaction-based clearing expenses		24.5	(6)%	26.1	10 %		23.7			
Introducing broker commissions		8.0	(32)%	11.8	39 %		8.5			
Interest expense		24.6	60 %	15.4	71 %		9.0			
Net operating revenues		94.6	(22)%	121.9	38 %		88.6			
Variable direct compensation and benefits		19.0	(22)%	24.4	15 %		21.2			
Net contribution		75.6	(22)%	97.5	45 %		67.4			
Non-variable direct expenses		29.0	3 %	28.1	4 %		26.9			
Segment income	\$	46.6	(33)%	\$ 69.4	71 %	\$	40.5			

The following table sets forth operating revenues by product line and selected data for Securities for the periods indicated.

		Y	ear En	led September	30,	
	2017	% Change		2016	% Change	2015
Operating revenues by product line (in millions):						
Equity Market-Making	\$ 56.7	(9)%	\$	62.4	8%	\$ 57.7
Debt Trading	80.4	(12)%		90.9	87%	48.6
Investment Banking	2.7	(27)%		3.7	(61)%	9.5
Asset Management	11.9	(35)%		18.2	30%	14.0
	\$ 151.7	(13)%	\$	175.2	35%	\$ 129.8
Selected data:						
Equity Market-Making (gross dollar volume, millions)	\$ 87,789.8	(1)%	\$	88,518.8	(10)%	\$ 98,604.3
Equity Market-Making revenue per \$1,000 traded	\$ 0.65	(7)%	\$	0.70	19%	\$ 0.59
Debt Trading (principal dollar volume, millions)	\$ 133,352.3	24%	\$	107,747.4	70%	\$ 63,502.6
Debt Trading revenue per \$1,000 traded	\$ 0.60	(29)%	\$	0.84	9%	\$ 0.77
Average assets under management in Argentina (millions)	\$ 564.9	%	\$	562.4	(2)%	\$ 572.1

For information about the assets of this segment, see Note 21 to the Consolidated Financial Statements.

Year Ended September 30, 2017 Compared to Year Ended September 30, 2016

Operating revenues decreased 13% to \$151.7 million in fiscal 2017 compared to \$175.2 million in fiscal 2016.

Operating revenues in Equity Market-Making decreased 9%, to \$56.7 million in fiscal 2017 compared to fiscal 2016, as a result of a 7% decline in the average revenue per \$1,000 traded as a result of lower market volatility as well as a 1% decline in the gross dollar volume traded. Equity Market-Making operating revenues include the trading profits we earn before the related expense deduction for ADR conversion fees. These ADR fees are included in the consolidated income statements as 'transaction-based clearing expenses'.

Operating revenues in Debt Trading decreased 12% to \$80.4 million in fiscal 2017 compared to fiscal 2016, primarily as a result of a decline in operating revenue in our Argentina operations compared to the prior year. Our Argentine operations had a strong performance in the prior year as a result of the effect of the devaluation of the Argentine Peso. These declines in Argentina were partially offset by operating revenue growth in our domestic institutional fixed income business. Investment Banking operating revenues declined 27% in fiscal 2017 compared to fiscal 2016, resulting primarily as a result of management's decision to exit our domestic investment banking business. Asset Management operating revenues in fiscal 2017 decreased 35% to \$11.9 million in fiscal 2017 versus \$18.2 million in fiscal 2016. Similar to Debt Trading, Asset Management operating revenues had a strong performance in the prior year as a result of the devaluation of the Argentine Peso. Average assets under management were \$564.9 million in fiscal 2017 compared to \$562.4 million in fiscal 2016.

Segment income decreased 33% to \$46.6 million in fiscal 2017 compared to \$69.4 million in fiscal 2016 primarily as a result of the decrease in operating revenues as well as a \$7.9 million increase in interest expense in our domestic institutional fixed income business. Variable expenses, excluding interest, expressed as a percentage of operating revenues decreased to 34% in fiscal 2017 compared to 36% in fiscal 2016.

Year Ended September 30, 2016 Compared to Year Ended September 30, 2015

Operating revenues increased 35% to \$175.2 million in fiscal 2016 compared to \$129.8 million in fiscal 2015.

Operating revenues from Equity Market-Making increased 8%, to \$62.4 million in fiscal 2016 compared to fiscal 2015, despite a 10% decline in the gross dollar volume traded, as favorable market conditions drove an increase in the average revenue per \$1,000 traded.

Operating revenues in Debt Trading increased 87% to \$90.9 million in fiscal 2016 compared to fiscal 2015. The increase in operating revenues was a result of the acquisition of G.X. Clarke, which was effective on January 1, 2015 and thus only contributed operating revenues beginning in the second quarter of fiscal 2015, as well as strong performance in Argentina as the result of the market conditions following the devaluation of the Argentine peso. Investment Banking operating revenues declined 61% in fiscal 2016 compared to fiscal 2015, resulting primarily from management's decision to exit the domestic investment banking business. Asset Management revenues in fiscal 2016 increased 30% to \$18.2 million in fiscal 2016 versus \$14.0 million in fiscal 2015. Average assets under management were \$562.4 million in fiscal 2016 compared to \$572.1 million in fiscal 2015.

Segment income increased 71% to \$69.4 million in fiscal 2016 compared to \$40.5 million in fiscal 2015 primarily as a result of the increase in operating revenues. Variable expenses, excluding interest, expressed as a percentage of operating revenues decreased to 36% in fiscal 2016 compared to 41% in fiscal 2015, as the G.X. Clarke business has a relatively low level of transaction-based clearing expenses.

Physical Commodities

This segment consists of our physical Precious Metals trading and Physical Ag & Energy commodity businesses. In Precious Metals, we provide a full range of trading and hedging capabilities, including OTC products, to select producers, consumers, and investors. In our trading activities, we act as a principal, committing our own capital to buy and sell precious metals on a spot and forward basis.

Precious metals inventory held by INTL FCStone Ltd, a United Kingdom based broker-dealer subsidiary, is measured at fair value, with changes in fair value included as a component of 'trading gains, net' in the consolidated income statements. INTL FCStone Ltd precious metals sales and cost of sales are presented on a net basis and included as a component of 'trading gains, net' in the consolidated income statements, in accordance with U.S GAAP accounting requirements for broker-dealers. Precious metals inventory held by our subsidiaries that are not broker-dealers continues to be valued at the lower of cost or market value. Precious metals sales and cost of sales for subsidiaries that are not broker-dealers continue to be recorded on a gross basis. Operating revenues and losses from our Precious Metals commodities derivatives activities are included in 'trading gains, net' in the consolidated income statements.

In our Physical Ag & Energy commodity business, we act as a principal to facilitate financing, structured pricing and logistics services to clients across the commodity complex, including energy commodities, grains, oil seeds, cotton, coffee, cocoa, edible oils and feed products. We provide financing to commercial commodity-related companies against physical inventories. We use sale and repurchase agreements to purchase commodities evidenced by warehouse receipts, subject to a simultaneous agreement to sell such commodities back to the original seller at a later date.

Transactions where the sale and repurchase price are fixed upon execution, and meet additional required conditions, are accounted for as product financing arrangements, and accordingly no commodity inventory, purchases or sales are recorded. Transactions where the repurchase price is not fixed at execution do not meet all the criteria to be accounted for as product financing arrangements, and therefore are recorded as commodity inventory, purchases and sales.

In our Physical Ag and Energy commodity business, inventories of certain of our agricultural commodities are carried at net realizable value, which approximates fair value less disposal costs. The agricultural inventories have reliable, readily determinable and realizable market prices, have relatively insignificant costs of disposal and are available for immediate delivery. Changes in the fair values of these agricultural commodities inventories are included as a component of 'cost of physical commodities sold' in the consolidated income statements. Inventories of energy, including coal, kerosene, and propane are valued at the lower of cost or market ("LCM"). Revenues generated from our Physical Ag and Energy commodity business are recorded on a gross basis. Operating revenues and losses from our Physical Ag and Energy commodity business are included in 'cost of sales of physical commodities' in the consolidated income statements.

We generally mitigate the price risk associated with commodities held in inventory through the use of derivatives. We do not elect hedge accounting under U.S. GAAP in accounting for this price risk mitigation. Management continues to evaluate performance and allocate resources on an operating revenue basis.

The following table provides the financial performance for Physical Commodities for the periods indicated.

	Year Ended September 30,									
(in millions)	2017	% Change	2016	% Change	2015					
Revenues:										
Sales of physical commodities	\$ 28,673.3	103 %	\$ 14,112.0	(59)%	\$ 34,089.9					
Trading gains, net	2.0	(386)%	(0.7)	(77)%	(3.0)					
Commission and clearing fees	1.0	—%	1.0	100 %	0.5					
Consulting and management fees	1.2	— %	1.2	(33)%	1.8					
Interest income	6.9	(1)%	7.0	150 %	2.8					
Other	_	_	_	_	_					
Total revenues	28,684.4	103 %	14,120.5	(59)%	34,092.0					
Cost of sales of physical commodities	28,639.6	103 %	14,083.9	(59)%	34,068.9					
Operating revenues	44.8	22 %	36.6	58 %	23.1					
Transaction-based clearing expenses	0.8	14 %	0.7	75 %	0.4					
Introducing broker commissions	0.4	(20)%	0.5	67 %	0.3					
Interest expense	6.3	62 %	3.9	225 %	1.2					
Net operating revenues	37.3	18 %	31.5	49 %	21.2					
Variable direct compensation and benefits	10.1	25 %	8.1	88 %	4.3					
Net contribution	27.2	16 %	23.4	38 %	16.9					
Non-variable direct expenses	11.6	15 %	10.1	(9)%	11.1					
Bad debt on physical coal	47.0	n/m	_	n/m	_					
Segment (loss) income	\$ (31.4)	(336)%	\$ 13.3	129 %	\$ 5.8					

The following tables set forth operating revenue by product line and selected data for Physical Commodities for the periods indicated.

			Pre	cious Metals					
	 Year Ended September 30,								
	 2017	% Change		2016	% Change		2015		
Total revenues	\$ 27,958.9	104%	\$	13,674.2	(60)%	\$	33,816.4		
Cost of sales of physical commodities	27,932.8	105%		13,650.3	(60)%		33,802.2		
Operating revenues	\$ 26.1	9%	\$	23.9	68%	\$	14.2		
Selected data:							-		
Gold equivalent ounces traded (000's)	137,235.3	49%		92,073.7	(27)%		126,365.5		
Average revenue per ounce traded	\$ 0.19	(27)%	\$	0.26	136%	\$	0.11		
			Physic	al Ag & Energy	,				

	Physical Ag & Energy												
	Year Ended September 30,												
	2017 % Change 2016							2015					
Total revenues	\$	725.6	63%	\$	446.3	62%	\$	275.6					
Cost of sales of physical commodities		706.9	63%		433.6	63%		266.6					
Operating revenues	\$	18.7	47%	\$	12.7	41%	\$	9.0					

For information about the assets of this segment, see Note 21 to the Consolidated Financial Statements.

Year Ended September 30, 2017 Compared to Year Ended September 30, 2016

Operating revenues increased 22% to \$44.8 million in fiscal 2017 compared to \$36.6 million in fiscal 2016.

Precious metals operating revenues increased 9% to \$26.1 million in fiscal 2017 compared to \$23.9 million in fiscal 2016. Operating revenues increased as a result of a 49% increase in the number of ounces traded, while the average revenue per ounce traded decreased 27% as market volatility decreased, resulting in a narrowing of spreads.

Operating revenues in Physical Ag & Energy increased 47% to \$18.7 million in fiscal 2017 compared to \$12.7 million in fiscal 2016. The increase in operating revenues is primarily due to business expansion in our U.S. subsidiary, FCStone Merchant Services, LLC, which had an increase in operating revenues of \$6.5 million, or 57%, following an internal restructuring of the business, resulting in increased operating revenues from both existing and new customer relationships.

Segment loss was \$31.4 million in fiscal 2017 compared to segment income of \$13.3 million in fiscal 2016, resulting in a decrease of 336%. The segment loss was primarily due to a charge to earnings of \$47.0 million to record an allowance for doubtful accounts for a bad debt incurred in our physical coal business, which was conducted solely in our Singapore subsidiary, INTL Asia Pte. Ltd. See Executive Summary for additional information related to the Bad Debt on Physical Coal.

Partially offsetting the segment loss within Physical Ag & Energy, segment income generated by FCStone Merchant Services, LLC increased \$2.3 million, or 153%, over the prior year due to increased operating revenues reduced by higher interest expense and non-variable direct expenses. Precious metals segment income increased \$0.6 million over the prior year. Variable expenses, excluding interest expense, expressed as a percentage of operating revenues remained unchanged at 25% in fiscal 2017 and fiscal 2016.

Year Ended September 30, 2016 Compared to Year Ended September 30, 2015

Operating revenues increased 58% to \$36.6 million in fiscal 2016 compared to \$23.1 million in fiscal 2015.

Precious metals operating revenues increased 68% to \$23.9 million in fiscal 2016 compared to \$14.2 million in fiscal 2015. Operating revenues increased despite a 27% decline in the number of ounces traded, as market volatility increased, partially as a result of the Brexit vote, drove a widening of spreads.

Operating revenues in Physical Ag & Energy increased 41% to \$12.7 million in fiscal 2016 compared to \$9.0 million in fiscal 2015. The increase in operating revenues is primarily due an increase in volumes in our physical fats & oils, energy and coal activities.

Segment income increased 129% to \$13.3 million in fiscal 2016 compared to \$5.8 million in fiscal 2015, primarily as a result of the increase in operating revenues as well a \$1.0 million decline in non-variable direct expenses which includes both fixed expenses and bad debt expense. Bad debt expense declined \$2.4 million in fiscal 2016 as compared to fiscal 2015, which was partially offset by a \$0.8 million increase in operational expenses. Variable expenses expressed as a percentage of operating revenues increased to 25% in fiscal 2016 compared to 22% in fiscal 2015, primarily drive by higher variable compensation.

Clearing and Execution Services

We provide competitive and efficient clearing and execution in all major futures and securities exchanges globally as well as prime brokerage in all major foreign currency pairs and swap transactions. Through our platform, customer orders are accepted and directed to the appropriate exchange for execution. We then facilitate the clearing of customer transactions. Clearing involves the matching of customer trades with the exchange, the collection and management of customer margin deposits to support the transactions, and the accounting and reporting of the transactions to customers.

As of September 30, 2017, we held \$2.2 billion in required customer segregated assets, which we believe makes us the third largest independent futures commission merchant ("FCM") in the United States not affiliated with a major financial institution or commodity intermediary, end-user or producer, as measured by required customer segregated assets. We seek to leverage our capabilities and capacity by offering facilities management or outsourcing solutions to other FCM's.

Following our acquisition of the Sterne Agee correspondent clearing business, we are an independent full-service provider to introducing broker-dealers ("IBD's") of clearing, custody, research, syndicated and security-based lending products and services, including a proprietary technology platform which offers seamless connectivity to ensure a positive customer experience through the clearing and settlement process. Also as part of this transaction, we acquired Sterne Agee's independent wealth management business which offers a comprehensive product suite to retail customers nationwide. As a result we are one of the leading mid-market clearer's in the securities industry, with approximately 50 correspondent clearing relationships with over \$15 billion in assets under management or administration as of September 30, 2017.

In addition, we believe we are one of the largest non-bank prime brokers and swap dealers in the world. Through this offering, we provide prime brokerage foreign exchange ("FX") services to financial institutions and professional traders. We provide our customers with the full range of OTC products, including 24-hour a day execution of spot, forwards and options as well as non-

deliverable forwards in both liquid and exotic currencies. We also operate a proprietary foreign exchange desk that arbitrages the exchange-traded foreign exchange markets with the cash markets.

Following the October 1, 2016 acquisition of ICAP plc's London-based EMEA oil voice brokerage business, we employ over 30 employees providing brokerage services across the fuel, crude and middle distillates markets with over 200 well known commercial and institutional customers throughout Europe, the Middle East and Africa.

The following table provides the financial performance and selected data for Clearing and Execution Services for the periods indicated.

	Year Ended September 30,									
(in millions)		2017	% Change	2016	% Change		2015			
Sales of physical commodities	\$		_	<u> </u>		\$	_			
Trading gains, net		44.2	110%	21.0	(2)%		21.5			
Commission and clearing fees		167.2	45%	115.3	19 %		96.5			
Consulting and management fees		34.3	304%	8.5	431 %		1.6			
Interest income		14.1	124%	6.3	66 %		3.8			
Other		_	_	_	_		_			
Total revenues		259.8	72%	151.1	22 %		123.4			
Cost of sales of physical commodities		_	_	_	_		_			
Operating revenues		259.8	72%	151.1	22 %		123.4			
Transaction-based clearing expenses		74.2	9%	67.8	3 %		65.8			
Introducing broker commissions		8.08	141%	33.5	76 %		19.0			
Interest expense		2.6	160%	1.0	233 %		0.3			
Net operating revenues		102.2	109%	48.8	27 %		38.3			
Variable direct compensation and benefits		24.2	160%	9.3	13 %		8.2			
Net contribution		78.0	97%	39.5	31 %		30.1			
Non-variable direct expenses		47.6	93%	24.7	44 %		17.2			
Segment income	\$	30.4	105%	\$ 14.8	15 %	\$	12.9			

The following table sets forth operating revenues by product line and selected data for Clearing and Execution Services for the periods indicated.

	 Year Ended September 30,									
	2017	% Change	2016		% Change		2015			
Operating revenues by product line (in millions):										
Exchange-traded Futures and Options	\$ 114.9	8%	\$	106.1	4%	\$	101.9			
FX Prime Brokerage	18.7	(11)%		20.9	(3)%		21.5			
Correspondent Clearing	27.2	386%		5.6	n/m		_			
Independent Wealth Management	72.3	291%		18.5	n/m		_			
Derivative Voice Brokerage	26.7	n/m		_	n/m		_			
	\$ 259.8	72%	\$	151.1	22%	\$	123.4			
Selected data:	 									
Exchange-traded futures and options (contracts, 000's)	75.4	(2)%		76.9	(3)%)	79.2			
Exchange-traded futures and options average rate per contract	\$ 1.31	8 %	\$	1.21	5 %	\$	1.15			
Average customer equity - futures and options (millions)	\$ 1,077.8	13 %	\$	955.1	1 %	\$	943.4			
FX Prime Brokerage volume (U.S. notional, millions)	\$ 620,917.8	7 %	\$	580,426.9	29 %	\$	449,344.1			

For information about the assets of this segment, see Note 21 to the Consolidated Financial Statements.

Year Ended September 30, 2017 Compared to Year Ended September 30, 2016

Operating revenues increased 72% to \$259.8 million in fiscal 2017 compared to \$151.1 million in fiscal 2016.

Operating revenues in our Exchange-traded Futures and Options business increased 8% to \$114.9 million in fiscal 2017 compared to \$106.1 million in fiscal 2016, despite a 2% decline in exchange-traded volumes as the average rate per contract increased 8%. Interest income in the Exchange-traded Futures & Options business increased \$3.3 million to \$8.4 million in fiscal 2017 primarily as a result of an increase in short-term rates and a 13% increase in average customer equity to \$1,077.8 million in fiscal 2017 compared to \$955.1 million in fiscal 2016.

Operating revenues in our FX Prime Brokerage declined 11% to \$18.7 million in fiscal 2017 compared to \$20.9 million in fiscal 2016, despite a 7% increase in foreign exchange volumes resulting from a narrowing of margins compared to fiscal 2016.

During the fourth fiscal quarter of 2016, we acquired the correspondent clearing and independent wealth management businesses of Sterne Agee. During fiscal 2017, the Correspondent Clearing and Independent Wealth Management businesses generated operating revenues of \$27.2 million and \$72.3 million, respectively. Included within these operating revenues, Correspondent Clearing and Independent Wealth Management businesses had interest income of \$4.9 million and \$0.5 million, respectively.

On October 1, 2016, we acquired ICAP plc's London-based EMEA oil voice brokerage business. During fiscal 2017, the Derivative Voice Brokerage business contributed \$26.7 million in operating revenues.

Segment income increased 105% to \$30.4 million in fiscal 2017 compared to \$14.8 million in fiscal 2016, primarily as a result of the acquisition of the Correspondent Clearing, Independent Wealth Management and Derivative Voice Brokerage businesses and growth in our Exchange-traded Futures & Options business, which were partially offset by a decline in segment income in our FX Prime Brokerage business. Segment income in fiscal 2017 includes a \$0.9 million quarterly charge to compensation and benefits per the terms of the acquisition of the oil voice brokerage business that aggregated to \$3.6 million in fiscal 2017. The quarterly charge will continue to be expensed through the end of fiscal 2018 based upon the employees continued employment. Variable expenses, excluding interest, as a percentage of operating revenues were 69% in fiscal 2017 compared to 73% in fiscal 2016. The increase in introducing broker commissions expense was primarily driven by the activity of the Sterne Agee independent wealth management business, acquired during the fourth quarter of fiscal 2016 and thus only three months of expenses were included in fiscal 2016, resulting in higher expense of \$42.1 million, as well as a \$5.0 million increase in introducing broker commissions expense in the Exchange-traded Futures & Options business. Non-variable direct expenses increased \$22.9 million versus the prior year as the result of the acquisitions discussed above, which collectively added \$21.8 million in non-variable expenses in fiscal 2017.

Year Ended September 30, 2016 Compared to Year Ended September 30, 2015

Operating revenues increased 22% to \$151.1 million in fiscal 2016 compared to \$123.4 million in fiscal 2015.

Operating revenues in our Exchange-traded Futures and Options business increased 4% to \$106.1 million in fiscal 2016 compared to \$101.9 million in fiscal 2015, despite a 3% decline in exchange-traded volumes as the average rate per contract increased 5% and interest income increased \$1.3 million compared to fiscal 2015. The average level of customer equity increased 1% to \$955.1 million in fiscal 2016 compared to \$943.4 million in fiscal 2015.

Operating revenues in our FX Prime Brokerage declined 3% to \$20.9 million in fiscal 2016 compared to \$21.5 million in fiscal 2015, despite a 29% increase in foreign exchange volumes driven by a narrowing of margins compared to the prior year period.

During the fourth fiscal quarter of 2016, we acquired the correspondent clearing and independent wealth management businesses of Sterne Agee. During the fourth fiscal quarter, the correspondent clearing and independent wealth management businesses generated operating revenues of \$5.6 million and \$18.5 million, respectively.

Segment income increased 15% to \$14.8 million in fiscal 2016 compared to \$12.9 million in fiscal 2015, primarily as a result of the acquisition of the Sterne Agee businesses which added \$1.5 million of incremental segment income. Variable expenses, excluding interest, as a percentage of operating revenues were 73% in fiscal 2016 compared to 75% in fiscal 2015.

Liquidity, Financial Condition and Capital Resources

Overview

Liquidity is defined as our ability to generate sufficient amounts of cash to meet all of our cash needs. Liquidity is of critical importance to us and imperative to maintaining our operations on a daily basis. Our senior management establishes liquidity and capital policies, and monitors liquidity on a daily basis. Senior management reviews business performance relative to these policies and monitors the availability of our internal and external sources of financing. Liquidity and capital matters are reported regularly to our board of directors.

INTL FCStone Financial is registered as a broker-dealer with the Securities and Exchange Commission ("SEC") and is a member of the Financial Industry Regulatory Authority ("FINRA") and the Municipal Securities Rulemaking Board ("MSRB"). In addition, INTL FCStone Financial is registered as a futures commission merchant with the CFTC and NFA, and a member of various commodities and futures exchanges in the U.S. and abroad. INTL FCStone Financial has a responsibility to meet margin calls at all exchanges on a daily basis and intra-day basis, if necessary. We require our customers to make any required margin deposits the next business day, and we require our largest customers to make intra-day margin payments during periods of significant price movement. Margin required to be posted to the exchanges is a function of the net open positions of our customers and the required margin per contract. INTL FCStone Financial is subject to minimum capital requirements under Section 4(f)(b) of the Commodity Exchange Act, Part 1.17 of the rules and regulations of the CFTC and the SEC Uniform Net

Capital Rule 15c3-1 under the Securities Exchange Act of 1934. These rules specify the minimum amount of capital that must be available to support our customers' open trading positions, including the amount of assets that INTL FCStone Financial must maintain in relatively liquid form, and are designed to measure general financial integrity and liquidity. INTL FCStone Financial is also subject to the Rule 15c3-3 of the Securities Exchange Act of 1934, as amended ("Customer Protection Rule").

INTL FCStone Ltd, our U.K. regulated subsidiary, is required to be compliant with the U.K.'s Individual Liquidity Adequacy Standards ("ILAS"). To comply with these standards, we have implemented daily liquidity procedures, conduct periodic reviews of liquidity by stressed scenarios, and have created liquidity buffers.

Our wholly owned subsidiaries, INTL Custody & Clearing Solutions Inc. (formerly Sterne Agee Clearing, Inc.) and SA Stone Wealth Management Inc. (formerly Sterne Agee Financial Services, Inc.) are subject to the SEC Uniform Net Capital Rule 15c3-1 under the Securities Exchange Act of 1934.

In addition, in our physical commodities trading, commercial hedging OTC, securities and foreign exchange trading activities, we may be called upon to meet margin calls with our various trading counterparties based upon the underlying open transactions we have in place with those counterparties.

We continuously review our overall credit and capital needs to ensure that our capital base, both stockholders' equity and debt, as well as available credit facilities can appropriately support the anticipated financing needs of our operating subsidiaries.

As of September 30, 2017, we had total equity capital of \$449.9 million and outstanding bank loans of \$230.2 million.

A substantial portion of our assets are liquid. As of September 30, 2017, approximately 95% of our assets consisted of cash; securities purchased under agreements to resell; securities borrowed; deposits with and receivables from exchange-clearing organizations, broker-dealers, clearing organizations and counterparties; customer receivables, marketable financial instruments and investments, and physical commodities inventory. All assets that are not customer and counterparty deposits are financed by our equity capital, bank loans, short-term borrowings from financial instruments sold, not yet purchased and under repurchase agreements, securities loaned and other payables.

As of September 30, 2017, we had deferred tax assets totaling \$42.6 million. We are required to assess our deferred tax assets and the need for a valuation allowance at each reporting period. In assessing the realizability of deferred tax assets, we consider whether it is more likely than not that we will not realize some or all of the deferred tax assets. We are required to record a valuation allowance against deferred tax assets when it is considered more likely than not that all or a portion of our deferred tax assets will not be realized. The valuation allowance for deferred tax assets as of September 30, 2017 and September 30, 2016 was \$4.0 million and \$3.6 million, respectively. The valuation allowances as of September 30, 2017 and September 30, 2016 were primarily related to U.S. state and local and foreign net operating loss carryforwards that, in the judgment of management, are not more likely than not to be realized.

We incurred U.S. federal, state, and local taxable income/(losses) for the years ended September 30, 2017, 2016, and 2015 of \$(24.7) million, \$(9.7) million, and \$16.5 million, respectively. The differences between actual levels of past taxable income (losses) and pre-tax book income (losses) are primarily attributable to temporary differences in these jurisdictions. When evaluating if U.S. federal, state, and local deferred taxes are realizable, we considered deferred tax liabilities of \$4.9 million that are scheduled to reverse from 2018 to 2020 and \$3.1 million of deferred tax liabilities associated with unrealized gains in securities which we could sell, if necessary. Furthermore, we considered our ability to implement business and tax planning strategies that would allow the remaining U.S. federal, state, and local deferred tax assets, net of valuation allowances, to be realized within approximately 11 years. Based on the tax planning strategies that are prudent and feasible, management believes that it is more likely than not that we will realize the tax benefit of the deferred tax assets, net of the existing valuation allowance, in the future. However, the realization of deferred income taxes is dependent on future events, and changes in estimate in future periods could result in adjustments to the valuation allowance.

Customer and Counterparty Credit and Liquidity Risk

Our operations expose us to credit risk of default of our customers and counterparties. The risk includes liquidity risk to the extent our customers or counterparties are unable to make timely payment of margin or other credit support. These risks expose us indirectly to the financing and liquidity risks of our customers and counterparties, including the risks that our customers and counterparties may not be able to finance their operations.

As a clearing broker, we act on behalf of our customers for all trades consummated on exchanges. We must pay initial and variation margin to the exchanges, on a net basis, before we receive the required payments from our customers. Accordingly, we are responsible for our customers' obligations with respect to these transactions, which exposes us to significant credit risk. Our customers are required to make any required margin deposits the next business day, and we require our largest customers to make intra-day margin payments during periods of significant price movement. Our customers are required to maintain initial margin requirements at the level set by the respective exchanges, but we have the ability to increase the margin requirements for customers based on their open positions, trading activity, or market conditions.

With OTC derivative transactions, we act as a principal, which exposes us to the credit risk of both our customers and the counterparties with which we offset our customer positions. As with exchange-traded transactions, our OTC transactions require that we meet initial and variation margin payments on behalf of our customers before we receive the required payment from our customers. OTC customers are required to post sufficient collateral to meet margin requirements based on Value-at-Risk models as well as variation margin requirement based on the price movement of the commodity or security in which they transact. Our customers are required to make any required margin deposits the next business day, and we may require our largest customers to make intra-day margin payments during periods of significant price movement. We have the ability to increase the margin requirements for customers based on their open positions, trading activity, or market conditions. On a limited basis, we provide credit thresholds to certain customers, based on internal evaluations and monitoring of customer creditworthiness.

In addition, with OTC transactions, we are at risk that a counterparty will fail to meet its obligations when due. We would then be exposed to the risk that the settlement of a transaction which is due a customer will not be collected from the respective counterparty with which the transaction was offset. We continuously monitor the credit quality of our respective counterparties and mark our positions held with each counterparty to market on a daily basis.

We enter into securities purchased under agreements to resell, securities sold under agreements to repurchase, securities borrowed and securities loaned transactions to, among other things, finance financial instruments, acquire securities to cover short positions, acquire securities for settlement, and to accommodate counterparties' needs. In connection with these agreements and transactions, it is our policy to receive or pledge cash or securities to adequately collateralize such agreements and transactions in accordance with general industry guidelines and practices. The value of the collateral is valued daily and we may require counterparties to deposit additional collateral or return collateral pledged, when appropriate.

Excluding the bad debt on physical coal discussed below, during the fiscal years ended September 30, 2017, 2016, and 2015, we recorded bad debts, net of recoveries of \$4.3 million, \$4.4 million, and \$7.3 million, respectively. During the year ended September 30, 2017, our bad debts included \$3.8 million of customer deficits in the Commercial Hedging segment, primarily related to account deficits from South Korean and Dubai commercial LME customers, \$0.2 million of uncollectible customer receivables in our Physical Commodities segment, and \$0.3 million of uncollectible customer receivables in the CES segment, primarily related to our derivative voice brokerage business. During the year ended September 30, 2016, our bad debts included \$3.6 million of customer deficits in the Commercial Hedging segment, \$0.4 million of uncollectible customer receivables in the Physical Commodities segment and \$0.4 million of uncollectible service fees and notes in the Securities segment. During the year ended September 30, 2015, our bad debts primarily related to \$2.8 million of customer receivables in our Physical Ag & Energy component of our Physical Commodities segment, \$2.3 million of OTC customer deficits and \$0.6 million of LME customer deficits in our Commercial Hedging segment, \$0.5 million of uncollectible service fees and notes in our Securities segment, and \$1.1 million of notes receivable related to loans pertaining to a former acquisition. Additional information related to bad debts, net of recoveries, for the fiscal years ended September 30, 2017, 2016, and 2015 is set forth in Note 6 of the Consolidated Financial Statements.

Bad Debt on Physical Coal

During the fourth quarter of fiscal 2017, we recorded a charge to earnings of \$47.0 million, to record an allowance for doubtful accounts related to a bad debt incurred in our physical coal business, conducted solely in our Singapore subsidiary, INTL Asia Pte. Ltd., with a coal supplier. Components of the bad debt on physical coal include allowances on amounts due to us from our supplier related to: coal paid for but not delivered to customers; reimbursement of demurrage claims, dead freight and other charges paid by INTL Asia Pte. Ltd. to its customers; reimbursement due for deficiencies in the quality of coal delivered to customers; and losses incurred related to the cancellation of open sales contracts. INTL Asia Pte. Ltd. has been recapitalized following the bad debt in order for its other businesses to operate in normal course. See Executive Summary for additional information related to the Bad Debt on Physical Coal.

Primary Sources and Uses of Cash

Our assets and liabilities may vary significantly from period to period due to changing customer requirements, economic and market conditions and our growth. Our total assets as of September 30, 2017 and September 30, 2016, were \$6.2 billion and \$6.0 billion, respectively. Our operating activities generate or utilize cash as a result of net income or loss earned or incurred during each period and fluctuations in our assets and liabilities. The most significant fluctuations arise from changes in the level of customer activity, commodities prices and changes in the balances of financial instruments and commodities inventory. INTL FCStone Financial and INTL FCStone Ltd occasionally use their margin line credit facilities, on a short-term basis, to meet intraday settlements with the commodity exchanges prior to collecting margin funds from their customers.

The majority of the assets of INTL FCStone Financial are restricted from being transferred to its parent or other affiliates due to specific regulatory requirements. These restrictions have no impact on our ability to meet our cash obligations, and no impact is expected in the future.

We have liquidity and funding policies and processes in place that are intended to maintain significant flexibility to address both company-specific and industry liquidity needs. The majority of our excess funds are held with high-quality institutions, under highly-liquid reverse repurchase agreements, U.S. government obligations and AA-rated money market investments. We do not hold any direct investments in the general obligations of any sovereign nations.

As of September 30, 2017, \$275.1 million of cash and cash equivalents was held by our foreign subsidiaries. If these funds are needed for operations in the U.S., we would be required to accrue and pay U.S. taxes to repatriate these funds, up to the amount of undistributed earnings of \$321.3 million. However, our intent is to indefinitely reinvest these funds outside of the U.S., and our current plans do not demonstrate a need to repatriate them to fund our U.S. operations.

As of September 30, 2017, approximately \$10.4 million of our financial instruments owned and \$10.5 million of financial instruments sold, not yet purchased, are exchangeable foreign equities, ADRs, and GDRs.

In October 2016, we redeemed \$45.5 million in aggregate principal amount of our 8.5% Senior Notes due 2020 (the "Notes") plus accrued and unpaid interest to, but not including, the redemption date of October 15, 2017. The notes were issued in July 2013, and bore interest at a rate of 8.5% per year.

We have a loan from a commercial bank, secured by equipment purchased with the proceeds. The note is payable in monthly installments, ending in March 2020. As of September 30, 2017, the current outstanding amount on the loan is \$2.0 million.

As of September 30, 2017, we had four committed bank credit facilities, totaling \$532.0 million, of which \$194.2 million was outstanding. The credit facilities include:

- A three-year syndicated loan facility, committed until March 18, 2019, under which INTL FCStone, Inc. is entitled to borrow up to \$262 million, subject to certain terms and conditions of the credit agreement. The loan proceeds are used to finance working capital needs of us and certain subsidiaries. The agreement contains financial covenants related to consolidated tangible net worth, consolidated funded debt to net worth ratio, consolidated fixed charge coverage ratio and consolidated net unencumbered liquid assets, as defined. The agreement also contains a non-financial covenant related to the allowable annual consolidated capital expenditures permitted under the agreement.
 - On November 30, 2017, we amended the loan facility, increasing the allowable annual consolidated capital expenditures from \$15.0 million to \$17.5 million. The agreement also amended the definition of consolidated EBITDA for the purposes of the consolidated fixed charge coverage ratio. This amendment allowed us to add back a portion of the bad debt on physical coal previously discussed in calculating consolidated EBITDA. Under the terms of the agreement, the amendment was deemed effective as of September 30, 2017. As a result of this amendment, we were in compliance with all covenants under this loan facility as of September 30, 2017.
- An unsecured syndicated loan facility, committed until April 5, 2018, under which our subsidiary, INTL FCStone Financial is entitled to borrow up
 to \$75 million, subject to certain terms and conditions of the credit agreement. This line of credit is intended to provide short-term funding of margin
 to commodity exchanges as necessary.
- A syndicated borrowing facility, committed until May 1, 2018, under which our subsidiary, FCStone Merchant Services, LLC is entitled to borrow
 up to \$170 million, subject to certain terms and conditions of the credit agreement. The loan proceeds are used to finance activities in our Physical
 Ag & Energy commodity business.
- An unsecured syndicated loan facility, committed until November 7, 2018, under which our subsidiary, INTL FCStone Ltd is entitled to borrow up to \$25 million, subject to certain terms and conditions of the credit agreement. This facility is intended to provide short-term funding of margin to commodity exchanges as necessary.

Additional information regarding the committed bank credit facilities can be found in Note 11 of the Consolidated Financial Statements. As reflected above, \$245 million of our committed credit facilities are scheduled to expire within twelve months of this filing. We intend to renew or replace these facilities as they expire, and based on our liquidity position and capital structure, we believe we will be able to do so.

As of September 30, 2017, we had four uncommitted bank credit facilities with an outstanding balance of \$34.0 million. The credit facilities include:

- A secured uncommitted loan facility under which our subsidiary, INTL FCStone Financial may borrow up to \$50.0 million, collateralized by
 commodity warehouse receipts, to facilitate U.S. commodity exchange deliveries of its customers, subject to certain terms and conditions of the
 credit agreement.
- A secured uncommitted loan facility under which our subsidiary, INTL FCStone Financial may borrow up to \$100.0 million for short term funding
 of firm and customer margin requirements, subject to certain terms and conditions of the agreement. The borrowings are secured by first liens on
 firm owned marketable securities or customer owned securities which have been pledged to us under a clearing arrangement.

- A secured, uncommitted loan facility, under which our subsidiary, INTL FCStone Financial may borrow requested amounts for short term funding of
 firm and customer margin requirements. The uncommitted maximum amount available to be borrowed is not specified, and all requests for
 borrowing are subject to the sole discretion of the lender. The borrowing are secured by first liens on firm owned marketable securities or customer
 owned securities which have been pledged to us under a clearing arrangement.
- A secured uncommitted loan facility under which our subsidiary, INTL FCStone Ltd may borrow up to \$25.0 million, collateralized by commodity
 warehouse receipts, to facilitate financing of commodities under repurchase agreement services to its customers, subject to certain terms and
 conditions of the credit agreement.

Our loan facility agreements contain certain financial covenants relating to financial measures on a consolidated basis, as well as on a certain stand-alone subsidiary basis, including minimum net worth, minimum regulatory capital, minimum net unencumbered liquid assets, maximum net loss, minimum fixed charge coverage ratio and maximum funded debt to net worth ratio. Failure to comply with any such covenants could result in the debt becoming payable on demand. We and our subsidiaries are in compliance with all of our financial covenants under the outstanding facilities.

We contributed \$2.0 million to our defined benefit pension plans during the year ended September 30, 2017, and expect to contribute \$1.3 million to the plans during fiscal 2018.

Cash Flows

Our cash and cash equivalents decreased from \$316.2 million as of September 30, 2016 to \$314.9 million as of September 30, 2017, a net decrease of \$1.3 million. Net cash of \$13.9 million was provided by operating activities, \$22.3 million was used in investing activities and net cash of \$5.7 million was provided by financing activities, of which \$48.2 million was drawn on lines of credit and increased the amounts payable to lenders under loans, while \$45.5 million was used to redeem the Notes. Fluctuations in exchange rates caused a reduction of \$1.4 million to our cash and cash equivalents.

In the commodities industry, companies report trading activities in the operating section of the statement of cash flows. Due to the daily price volatility in the commodities market, as well as changes in margin requirements, fluctuations in the balances of deposits held at various exchanges, marketable securities and customer commodity accounts may occur from day-to-day. A use of cash, as calculated on the consolidated statement of cash flows, includes unrestricted cash transferred and pledged to the exchanges or guarantee funds. These funds are held in interest-bearing deposit accounts at the exchanges, and based on daily exchange requirements, may be withdrawn and returned to unrestricted cash. Additionally, within our unregulated OTC and foreign exchange operations, cash deposits received from customers are reflected as cash provided from operations. Subsequent transfer of these cash deposits to counterparties or exchanges to margin their open positions will be reflected as an operating use of cash to the extent the transfer occurs in a different period than the cash deposit was received.

Capital expenditures included in investing activities for property, plant and equipment totaled \$16.1 million in fiscal 2017, increasing from \$15.4 million in fiscal 2016. The increase in capital expenditures is primarily due to an ongoing back-office trade system conversion related to our OTC activities in our Commercial Hedging segment and FX Prime Brokerage activities in our Clearing and Execution Services segment. Additionally, the increase in capital expenditures is due to core information technology hardware acquisitions and leasehold improvements on office space.

Over the past two years, we have been undergoing a trade system conversion that is intended to replace an internally developed system as well as a current third-party provided system. We have capitalized \$15.3 million of direct costs of materials and third-party services related to obtaining and developing the trade system over this two year period. On August 1, 2017, we implemented the first phase of the trade system related to our OTC commodities business. The next phase of the system related to our FX prime brokerage business is in the application development stage, and is expected to be placed into service during fiscal 2018. We estimate the useful life for the trade system to be ten years.

During fiscal 2017, we had no repurchases of our outstanding common stock. During fiscal 2016, we repurchased 750,204 shares of our outstanding common stock in open market transactions, for an aggregate purchase price of \$19.5 million. During fiscal 2015, we have repurchased 224,509 shares of our outstanding common stock in open market transactions, for an aggregate purchase price of \$4.5 million.

On August 17, 2017, our Board of Directors authorized for fiscal 2018, the repurchase of up to 1.0 million shares of our outstanding common stock from time to time in open market purchases and private transactions, commencing on October 1, 2017 and ending on September 30, 2018, subject to the discretion of the senior management team to implement our stock repurchase plan, and subject to market conditions and as permitted by securities laws and other legal, regulatory and contractual requirements and covenants.

Apart from what has been disclosed above, there are no known trends, events or uncertainties that have had or are likely to have a material impact on our liquidity, financial condition and capital resources.

Other Capital Considerations

Our activities are subject to significant governmental regulations and capital adequacy requirements, both in the U.S. and overseas. Certain other of our non-U.S. subsidiaries are also subject to capital adequacy requirements promulgated by authorities of the countries in which they operate.

Our subsidiaries are in compliance with all of their capital regulatory requirements as of September 30, 2017. Additional information on these net capital and minimum net capital requirements can be found in Note 13 of the Consolidated Financial Statements.

The Dodd-Frank Act created a comprehensive new regulatory regime governing the OTC and listed derivatives markets and their participants by requiring, among other things: centralized clearing of standardized derivatives (with certain stated exceptions); the trading of clearable derivatives on swap execution facilities or exchanges; and registration and comprehensive regulation of new categories of market participants as "swap dealers" and swap "introducing brokers." Our subsidiary, INTL FCStone Markets, LLC, is a provisionally registered swap dealer. Some important rules, such as those setting capital and margin requirements, have not been finalized or fully implemented, and it is too early to predict with any degree of certainty how we will be affected.

Contractual Obligations

The following table summarizes our cash payment obligations as of September 30, 2017:

		Payments Due by Period							
(in millions)	Total	Less	than 1 year	1	- 3 Years	3	- 5 Years	Afte	er 5 Years
Operating lease obligations	\$ 46.4	\$	8.9	\$	16.0	\$	11.4	\$	10.1
Purchase obligations ⁽¹⁾	674.5		674.5		_		_		_
Senior unsecured notes	_		_		_		_		_
Contingent acquisition consideration	1.0		1.0		_		_		_
Other	6.8		1.2		1.8		2.1		1.7
	\$ 728.7	\$	685.6	\$	17.8	\$	13.5	\$	11.8

(1) Represents an estimate of contractual purchase commitments in the ordinary course of business primarily for the purchase of precious metals and agricultural and energy commodities. Unpriced contract commitments have been estimated using September 30, 2017 fair values. The purchase commitments for less than one year will be partially offset by corresponding sales commitments of \$583.5 million.

Total contractual obligations exclude defined benefit pension obligations. In fiscal 2018, we anticipate making contributions of \$1.3 million to defined benefit plans. Additional information on the funded status of these plans can be found in Note 16 of the Consolidated Financial Statements.

Based upon our current operations, we believe that cash flow from operations, available cash and available borrowings under our credit facilities will be adequate to meet our future liquidity needs.

Off Balance Sheet Arrangements

We are party to certain financial instruments with off-balance sheet risk in the normal course of business as a registered securities broker-dealer, futures commission merchant, U.K. based Financial Services Firm, provisionally registered swap dealer and from our market-making and proprietary trading in the foreign exchange and commodities trading activities. These financial instruments include futures, forward and foreign exchange contracts, exchange-traded and OTC options, mortgage-backed TBAs, and interest rate swaps. Derivative financial instruments involve varying degrees of off-statement of financial condition market risk whereby changes in the fair values of underlying financial instruments may result in changes in the fair value of the financial instruments in excess of the amounts reflected in the statement of financial condition. Exposure to market risk is influenced by a number of factors, including the relationships between the financial instruments and our positions, as well as the volatility and liquidity in the markets in which the financial instruments are traded. The principal risk components of financial instruments include, among other things, interest rate volatility, the duration of the underlying instruments and changes in commodity pricing and foreign exchange rates. We attempt to manage our exposure to market risk through various techniques. Aggregate market limits have been established and market risk measures are routinely monitored against these limits. Derivative contracts are traded along with cash transactions because of the integrated nature of the markets for such products. We manage the risks associated with derivatives on an aggregate basis along with the risks associated with our proprietary trading and market-making activities in cash instruments as part of our firm-wide risk management policies.

A significant portion of these instruments are primarily the execution of orders for commodity futures and options on futures contracts on behalf of its customers, substantially all of which are transacted on a margin basis. Such transactions may expose

us to significant credit risk in the event margin requirements are not sufficient to fully cover losses which customers may incur. We control the risks associated with these transactions by requiring customers to maintain margin deposits in compliance with individual exchange regulations and internal guidelines. We monitor required margin levels daily and, therefore, may require customers to deposit additional collateral or reduce positions when necessary. We also establish contract limits for customers, which are monitored daily. We evaluate each customer's creditworthiness on a case-by-case basis. Clearing, financing, and settlement activities may require us to maintain funds with or pledge securities as collateral with other financial institutions. Generally, these exposures to exchanges are subject to netting of open positions and collateral, while exposures to customers are subject to netting, per the terms of the customer agreements, which reduce the exposure to us by permitting receivables and payables with such customers to be offset in the event of a customer default. Management believes that the margin deposits held are adequate to minimize the risk of material loss that could be created by positions held as of September 30, 2017. Additionally, we monitor collateral fair value on a daily basis and adjust collateral levels in the event of excess market exposure. Generally, these exposures to both counterparties and customers are subject to master netting agreements and the terms of the customer agreements, which reduce our exposure.

As a broker-dealer in U.S. Treasury obligations, U.S. government agency obligations, agency mortgage-backed obligations, and asset-backed obligations we are engaged in various securities trading, borrowing and lending activities servicing solely institutional counterparties. Our exposure to credit risk associated with the nonperformance of counterparties in fulfilling their contractual obligations pursuant to these securities transactions and market risk associated with the sale of securities not yet purchased can be directly impacted by volatile trading markets which may impair their ability to satisfy outstanding obligations to us. In the event of non-performance and unfavorable market price movements, we may be required to purchase or sell financial instruments, which may result in a loss to us.

We transact OTC and foreign exchange contracts with our customers, and our OTC and foreign exchange trade desks will generally offset the customer's transaction simultaneously with one of our trading counterparties or will offset that transaction with a similar, but not identical, position on the exchange. These unmatched transactions are intended to be short-term in nature and are conducted to facilitate the most effective transaction for our customer.

Additionally, we hold options and futures on options contracts resulting from market-making and proprietary trading activities in these product lines. We assist customers in our commodities trading business to protect the value of their future production (precious or base metals) by selling them put options on an OTC basis. We also provide our commodities trading business customers with sophisticated option products, including combinations of buying and selling puts and calls. We mitigate our risk by effecting offsetting options with market counterparties or through the purchase or sale of exchange-traded commodities futures. The risk mitigation of offsetting options is not within the documented hedging designation requirements of the Derivatives and Hedging Topic of the

As part of the activities discussed above, we carry short positions. We sell financial instruments that we do not own and borrow the financial instruments to make good delivery, and therefore we are obliged to purchase such financial instruments at a future date in order to return the borrowed financial instruments. We record these obligations in the consolidated financial statements as of September 30, 2017 and September 30, 2016, at fair value of the related financial instruments, totaling \$717.6 million and \$839.4 million, respectively. These positions are held to offset the risks related to financial assets owned, and reported in our consolidated balance sheets in 'financial instruments owned, at fair value', and 'physical commodities inventory'. We will incur losses if the fair value of the financial instruments sold, not yet purchased, increases subsequent to September 30, 2017, which might be partially or wholly offset by gains in the value of assets held as of September 30, 2017. The totals of \$717.6 million and \$839.4 million include a net liability of \$317.0 million and \$210.9 million for derivatives, based on their fair value as of September 30, 2017 and September 30, 2016, respectively.

We do not anticipate non-performance by counterparties in the above situations. We have a policy of reviewing the credit standing of each counterparty with which it conducts business. We have credit guidelines that limit our current and potential credit exposure to any one counterparty. We administer limits, monitor credit exposure, and periodically review the financial soundness of counterparties. We manage the credit exposure relating to our trading activities in various ways, including entering into collateral arrangements and limiting the duration of exposure. Risk is mitigated in certain cases by closing out transactions and entering into risk reducing transactions.

We are a member of various exchanges that trade and clear futures and option contracts. We are also a member of and provide guarantees to securities clearinghouses and exchanges in connection with customer trading activities. Associated with our memberships, we may be required to pay a proportionate share of the financial obligations of another member who may default on its obligations to the exchanges. While the rules governing different exchange memberships vary, in general our guarantee obligations would arise only if the exchange had previously exhausted its resources. In addition, any such guarantee obligation would be apportioned among the other non-defaulting members of the exchange. Our liability under these arrangements is not quantifiable and could exceed the cash and securities we have posted as collateral at the exchanges. However, management believes that the potential for us to be required to make payments under these arrangements is remote. Accordingly, no

contingent liability for these arrangements has been recorded in the consolidated balance sheets as of September 30, 2017 and 2016.

Effects of Inflation

Because our assets are, to a large extent, liquid in nature, they are not significantly affected by inflation. Increases in our expenses, such as compensation and benefits, transaction-based clearing expenses, occupancy and equipment rental, due to inflation, may not be readily recoverable from increasing the prices of our services. While rising interest rates are generally favorable for us, to the extent that inflation has other adverse effects on the financial markets and on the value of the financial instruments held in inventory, it may adversely affect our financial position and results of operations.

Critical Accounting Policies

The preparation of consolidated financial statements in conformity with U.S. GAAP requires management to make estimates and assumptions that affect the reported amounts of assets and liabilities, disclosure of contingent liabilities at the date of the financial statements and the reported amounts of revenue and expenses during the reported period. The accounting estimates and assumptions discussed in this section are those that we consider the most critical to the financial statements. We believe these estimates and assumptions can involve a high degree of judgment and complexity. Due to their nature, estimates involve judgment based upon available information. Actual results or amounts could differ from estimates and the difference could have a material impact on the financial statements. Therefore, understanding these policies is important in understanding our reported and potential future results of operations and financial position.

Valuation of Financial Instruments and Foreign Currencies. Substantially all financial instruments are reflected in the consolidated financial statements at fair value or amounts that approximate fair value. These financial instruments include: cash and cash equivalents; cash, securities and other assets segregated under federal and other regulations; financial instruments purchased under agreements to resell; deposits with clearing organizations; financial instruments owned; and financial instruments sold but not yet purchased. Unrealized gains and losses related to these financial instruments, which are not customer owned positions, are reflected in earnings. Where available, we use prices from independent sources such as listed market prices, or broker or dealer price quotations. Fair values for certain derivative contracts are derived from pricing models that consider current market and contractual prices for the underlying financial instruments or commodities, as well as time value and yield curve or volatility factors underlying the positions. In some cases, even though the value of a security is derived from an independent market price or broker or dealer quote, certain assumptions may be required to determine the fair value. However, these assumptions may be incorrect and the actual value realized upon disposition could be different from the current carrying value. The value of foreign currencies, including foreign currencies sold, not yet purchased, are converted into its U.S. dollar equivalents at the foreign exchange rates in effect at the close of business at the end of the accounting period. For foreign currency transactions completed during each reporting period, the foreign exchange rate in effect at the time of the transaction is used.

The application of the valuation process for financial instruments and foreign currencies is critical because these items represent a significant portion of our total assets. Valuations for substantially all of the financial instruments held are available from independent publishers of market information. The valuation process may involve estimates and judgments in the case of certain financial instruments with limited liquidity and OTC derivatives. Given the wide availability of pricing information, the high degree of liquidity of the majority of our assets, and the relatively short periods for which they are typically held in inventory, there is insignificant sensitivity to changes in estimates and insignificant risk of changes in estimates having a material effect on our financial statements. The basis for estimating the valuation of any financial instruments has not undergone any change.

Revenue Recognition. A significant portion of our revenues are derived principally from realized and unrealized trading income in securities, derivative instruments, commodities and foreign currencies purchased or sold for our account. We record realized and unrealized trading income on a trade date basis. We state securities owned and securities sold, not yet purchased and foreign currencies sold, not yet purchased, at fair value with related changes in unrealized appreciation or depreciation reflected in 'trading gains, net' in the consolidated income statements. We record fee and interest income on the accrual basis and dividend income is recognized on the ex-dividend date.

Revenue on commodities that are purchased for physical delivery to customers and that are not readily convertible into cash is recognized at the point in time when the commodity has been shipped, title and risk of loss has been transferred to the customer, and the following conditions have been met: persuasive evidence of an arrangement exists, the price is fixed and determinable, and collectability of the resulting receivable is reasonably assured.

The critical aspect of revenue recognition is recording all known transactions as of the trade date of each transaction for the financial period. We have developed systems for each of our businesses to capture all known transactions. Recording all known transactions involves reviewing trades that occur after the financial period that relate to the financial period. The accuracy of

capturing this information is dependent upon the completeness and accuracy of data capture of the operations systems and our clearing firms.

Income Taxes. We are subject to income taxes in the U.S. and numerous foreign jurisdictions. Significant judgment is required in determining the consolidated provision for income taxes and in evaluating tax positions, including evaluating uncertainties. As a result, the company recognizes tax liabilities based on estimates of whether additional taxes and interest will be due. These tax liabilities are recognized when despite our belief that our tax return positions are supportable, we believe that certain positions may not be fully sustained upon review by the relevant tax authorities.

Income taxes are accounted for under the asset and liability method. Deferred tax assets and liabilities are recognized for the estimated future tax consequences attributable to differences between the financial statement carrying amounts of existing assets and liabilities and their respective tax bases. Deferred tax assets and liabilities are measured using enacted tax rates in effect for the year in which those temporary differences are expected to be recovered or settled. The effect on deferred tax assets and liabilities of a change in tax rates is recognized in income in the period that includes the enactment date. Significant judgment is also required in determining any valuation allowance recorded against deferred tax assets. In assessing the need for a valuation allowance, management considers all available evidence for each jurisdiction including past operating results, estimates of future taxable income, and the feasibility of ongoing tax planning strategies. In the event that we change our determination as to the amount of deferred tax assets that can be realized, we will adjust our valuation allowance with a corresponding impact to income tax expense in the period in which such determination is made.

We believe that our accruals for tax liabilities are adequate for all open audit years based on our assessment of many factors including past experience and interpretations of tax law. This assessment relies on estimates and assumptions and may involve a series of complex judgments about future events. To the extent that new information becomes available which causes us to change our judgment regarding the adequacy of existing tax liabilities, such changes to tax liabilities will impact income tax expense in the period in which such determination is made. The consolidated provision for income taxes will change period to period based on non-recurring events, such as the settlement of income tax audits and changes in tax law, as well as recurring factors including the geographic mix of income before taxes, state and local taxes, and the effects of various global income tax strategies.

Accounting Standards Update

In October 2016, the Financial Accounting Standards Board ("FASB") issued Accounting Standards Update ("ASU") 2016-16, Income Taxes (Topic 740): Intra-Entity Transfers of Assets Other Than Inventory. This ASU requires entities to recognize at the transaction date the income tax consequences of intercompany asset transfers other than inventory. This ASU is effective for public business entities for annual and interim periods in fiscal years beginning after December 15, 2017. The adoption of this standard should be applied on a modified retrospective basis through a cumulative-effect adjustment directly to retained earnings as of the beginning of the period of adoption. The Company expects to adopt this guidance starting with the first quarter of fiscal year 2019. The adoption of this standard is not expected to have a material impact on the consolidated financial statements.

In November 2016, the FASB issued ASU 2016-18, Statement of Cash Flows (Topic 230): Restricted Cash. This ASU requires companies to include cash and cash equivalents that have restrictions on withdrawal or use in total cash and cash equivalents on the statement of cash flows. This ASU is effective for public business entities for annual and interim periods in fiscal years beginning after December 15, 2017. The adoption of this standard should be applied using a retrospective transition method to each period presented. The Company expects to adopt this guidance starting with the first quarter of fiscal year 2019. The Company has not yet determined the impact of this ASU on our consolidated financial statements.

In January 2017, the FASB issued ASU 2017-04, Intangibles - Goodwill and Other: Simplifying the Test for Goodwill Impairment, which eliminates Step 2 of the goodwill impairment test. Companies will now perform their goodwill impairment test by comparing the fair value of a reporting unit with its carrying amount. An entity will recognize an impairment charge for the amount by which the carrying amount exceeds the reporting unit's fair value. This ASU is effective for public business entities for its annual or any interim goodwill impairment tests beginning in periods after December 15, 2019. The Company expects to adopt this guidance starting with the first quarter of fiscal year 2021. The Company does not expect this ASU to have a significant impact on our consolidated financial statements.

In February 2017, the FASB issued ASU 2017-05 addressing the derecognition of nonfinancial assets. The guidance defines in substance nonfinancial assets, and states that the derecognition of business activities should be evaluated under the consolidation guidance. The standard eliminates the previous exclusion for businesses that are in-substance real estate, and eliminates some differences based on whether a transferred set is that of assets or a business and whether the transfer is to a joint venture. The standard must be implemented in conjunction with the implementation date of the revenue recognition accounting standard update, which we will adopt on October 1, 2018. The Company plans to adopt the new standard using the

modified retrospective method and are in the process of determining the impact of the guidance on its consolidated financial statements together with our evaluation of the new revenue recognition standard, as described further below.

In March 2017, the FASB issued ASU 2017-07 requiring that the service cost component of pension and postretirement benefit costs be presented in the same line item as other current employee compensation costs and other components of those benefit costs be presented separately from the service cost component and outside a subtotal of income from operations, if presented. The update also requires that only the service cost component of pension and postretirement benefit cost is eligible for capitalization. The update is effective for annual periods beginning after December 15, 2017 and interim periods within that annual period. The Company expects to adopt this guidance starting with the first quarter of fiscal year 2019. Application is retrospective for the presentation of the components of these benefit costs and prospective for the capitalization of only service costs. Early adoption is permitted. The Company does not expect application of this guidance to have a material impact on its consolidated financial statements.

In May 2017, the FASB issued ASU 2017-09, Compensation-Stock Compensation (Topic 718): Scope of Modification Accounting, which clarifies the changes to terms or conditions of a share-based payment award that require an entity to apply modification accounting. The amendments of this ASU are effective for annual reporting periods, and interim periods therein, beginning after December 15, 2017. Early application is permitted and prospective application is required. The Company expects to adopt this guidance starting with the first quarter of fiscal year 2019. The Company does not expect the adoption of this guidance to have a significant impact on its consolidated financial statements.

In August 2017, the FASB issued accounting guidance to improve and simplify existing guidance to allow companies to better reflect its risk management activities in the financial statements. The guidance expands the ability to hedge non-financial and financial risk components, eliminates the requirement to separately measure and recognize hedge ineffectiveness and eases requirements of an entity's assessment of hedge effectiveness. This guidance is effective for periods beginning after December 15, 2018 and early adoption is permitted. The Company currently does not account for its derivative contracts under hedge accounting. However, the Company is in the process of evaluating the potential impacts this guidance may have on its consolidated financial statements if it decides to account for these contracts under the new hedge accounting rules.

In May 2014, the FASB issued ASU 2014-09, Revenue from Contracts with Customers (Topic 606). ASU 2014-09 completes the joint effort by the FASB and International Accounting Standards Board (IASB) to improve financial reporting by creating common revenue recognition guidance for GAAP and International Financial Reporting Standards (IFRS). In March 2016, the FASB issued ASU 2016-08, "Revenue from Contracts with Customers (Topic 606): Principal versus Agent Considerations (Reporting Revenue Gross versus Net)." ASU 2016-08 clarifies the implementation guidance on principal versus agent considerations. In April 2016, the FASB issued ASU 2016-10, "Revenue from Contracts with Customers (Topic 606): Identifying Performance Obligations and Licensing." ASU 2016-10 clarifies the implementation guidance on identifying performance obligations. These ASUs apply to all companies that enter into contracts with customers to transfer goods or services. These ASUs are effective for public entities for interim and annual reporting periods beginning after December 15, 2017. Early adoption is permitted only as of annual reporting periods beginning after December 15, 2016, including interim periods within that reporting period. The Company expects to adopt this guidance starting with the first quarter of fiscal year 2019. Entities have the choice to apply these ASUs either retrospectively to each reporting period presented or by recognizing the cumulative effect of applying these standards at the date of initial application and not adjusting comparative information. The Company plans to adopt the new standard using the modified retrospective method which will result in a cumulative effect adjustment as of the date of adoption. By selecting this adoption method, the Company will disclose the amount, if any, by which each financial statement line item is affected by the standard in the current reporting period as compared with the guidance that was in effect before adoption. Our implementation efforts include identifying revenues and costs within the scope of the ASU, reviewing contracts, and analyzing any changes to its existing revenue recognition policies. As a result of the initial evaluation performed, the Company does not expect that there will be material changes to the timing of revenue, but do anticipate certain changes to the classification of revenue in the consolidated income statements. The Company also expects additional disclosures to be provided in our consolidated financial statements after adoption of the new standard. The Company is continuing to assess the impact of the new standard as we progress through the implementation process and as industry interpretations are resolved.

In February 2016, the FASB issued ASU No. 2016-02, Leases (Topic 842), which supersedes ASC 840, Leases. The Company will adopt this guidance starting with the first quarter of fiscal year 2020 using a modified retrospective transition approach. This accounting update will require the Company as a lessee to recognize on the consolidated balance sheet all leases with terms exceeding one year, which results in the recognition of a right of use asset and corresponding lease liability, including for those leases that we currently classify as operating leases. The right of use asset and lease liability will initially be measured using the present value of the remaining rental payments.

Item 7A. Quantitative and Qualitative Disclosures about Market Risk

See also Note 5 to the Consolidated Financial Statements, 'Financial Instruments with Off-Balance Sheet Risk and Concentrations of Credit Risk'.

Market Risk

We conduct our market-making and trading activities predominantly as a principal, which subjects our capital to significant risks. These risks include, but are not limited to, absolute and relative price movements, price volatility and changes in liquidity, over which we have virtually no control. Our exposure to market risk varies in accordance with the volume of customer-driven market-making transactions, the size of the proprietary positions and the volatility of the financial instruments traded.

We seek to mitigate exposure to market risk by utilizing a variety of qualitative and quantitative techniques:

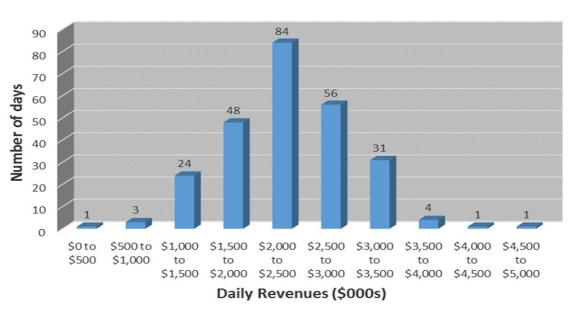
- Diversification of business activities and instruments;
- Limitations on positions;
- · Allocation of capital and limits based on estimated weighted risks; and
- Daily monitoring of positions and mark-to-market profitability.

We utilize derivative products in a trading capacity as a dealer to satisfy customer needs and mitigate risk. We manage risks from both derivatives and non-derivative cash instruments on a consolidated basis. The risks of derivatives should not be viewed in isolation, but in aggregate with our other trading activities.

Management believes that the volatility of revenues is a key indicator of the effectiveness of its risk management techniques.

The graph below summarizes volatility of our daily revenue, determined on a marked-to-market basis, during the year ended September 30, 2017.

Marked-to-Market Revenues



In our Securities market-making and trading activities, we maintain inventories of equity and debt securities. In our Physical Commodities segment, our positions include physical inventories, forwards, futures and options on futures, and OTC derivatives. Our commodity trading activities are managed as one consolidated book for each commodity encompassing both cash positions and derivative instruments. We monitor the aggregate position for each commodity in equivalent physical ounces, metric tons, or other relevant unit.

Interest Rate Risk

In the ordinary course of our operations, we have interest rate risk from the possibility that changes in interest rates will affect the values of financial instruments and impact interest income earned. Within our domestic institutional fixed income business, we maintain a significant amount of trading assets and liabilities which are sensitive to changes in interest rates. These trading

activities consist primarily of securities trading in connection with U.S. Treasury, U.S. government agency, agency mortgage-backed and agency asset-backed obligations. Derivative instruments, which consist of futures, mortgage-backed "to be announced" (TBA) securities and forward settling transactions, are used to manage risk exposures in the trading inventory. We enter into TBA securities transactions for the sole purpose of managing risk associated with the purchase of mortgage pass-through securities.

In addition, we generate interest income from the positive spread earned on customer deposits. We typically invest in U.S. Treasury bills, notes, and obligations issued by government sponsored entities, reverse repurchase agreements involving U.S. Treasury bills and government obligations or AA-rated money market funds. In some instances, we maintain interest earning cash deposits with banks, clearing organizations and counterparties. We have an investment policy which establishes acceptable standards of credit quality and limits the amount of funds that can be invested within a particular fund and institution.

We employ an interest rate management strategy, where we use derivative financial instruments in the form of interest rate swaps and/or outright purchases of medium-term U.S. Treasury notes to manage a portion of our aggregate interest rate position. On a quarterly basis, we evaluate our overall level of short term investable balances, net of our of variable rate debt, and either invest a portion of these investable balances in medium-term U.S. Treasury notes or enter into interest rate swaps, when a sufficient interest rate spread between short-term and medium term rates exists. Under this strategy, we do not actively trade in such instruments and generally intend to hold these investment to their maturity date. Under this strategy, excluding cash deposits and our investments in AA-rated money market funds, the weighted average time to maturity of our portfolio is not to exceed 24 months in duration.

As of September 30, 2017, we held no medium-term U.S. Treasury notes and no interest rate swap derivative contracts as part of this strategy. Currently our short term investment balances are held in short term U.S. Treasury bills, interest earning cash deposits and AA-rated money market fund investments. During the fiscal year ended September 30, 2017, 2016 and 2015, operating revenues include unrealized (losses) gains of (\$5.8) million, (\$0.7) million and \$7.0 million, respectively, related to the change in fair value of these U.S. Treasury notes and interest rate swaps. The U.S. Treasury notes and interest rate swaps are not designated for hedge accounting treatment, and changes in their fair values, which are volatile and can fluctuate from period to period, are included in operating revenues in the current period.

We manage interest expense using a combination of variable and fixed rate debt as well as including the average outstanding borrowings in our calculations of the notional value of interest rate swaps to be entered into as part of our interest rate management strategy discussed above. Refer to Note 5 to the Consolidated Financial Statements for information on the interest rate swap transactions. The debt instruments are carried at their unpaid principal balance which approximates fair value. As of September 30, 2017, \$228.2 million of our debt was variable-rate debt. We are subject to earnings and liquidity risks for changes in the interest rate on this debt. As of September 30, 2017, we had \$2.0 million outstanding in fixed-rate long-term debt. There are no earnings or liquidity risks associated with our fixed-rate debt.

ITEM 8. Financial Statements and Supplementary Data

Report of Independent Registered Public Accounting Firm

The Board of Directors and Stockholders INTL FCStone Inc.:

We have audited the accompanying consolidated balance sheets of INTL FCStone Inc. and subsidiaries as of September 30, 2017 and 2016, and the related consolidated statements of income, comprehensive income, cash flows, and stockholders' equity for each of the years in the three-year period ended September 30, 2017. In connection with our audits of the consolidated financial statements, we also have audited the accompanying financial statement schedule. These consolidated financial statements and financial statement schedule are the responsibility of the Company's management. Our responsibility is to express an opinion on these consolidated financial statements and financial statement schedule based on our audits.

We conducted our audits in accordance with the standards of the Public Company Accounting Oversight Board (United States). Those standards require that we plan and perform the audit to obtain reasonable assurance about whether the financial statements are free of material misstatement. An audit includes examining, on a test basis, evidence supporting the amounts and disclosures in the financial statements. An audit also includes assessing the accounting principles used and significant estimates made by management, as well as evaluating the overall financial statement presentation. We believe that our audits provide a reasonable basis for our opinion.

In our opinion, the consolidated financial statements referred to above present fairly, in all material respects, the financial position of INTL FCStone Inc. and subsidiaries as of September 30, 2017 and 2016, and the results of their operations and their cash flows for each of the years in the three-year period ended September 30, 2017, in conformity with U.S. generally accepted accounting principles. Also in our opinion, the related financial statement schedule, when considered in relation to the basic consolidated financial statements taken as a whole, presents fairly, in all material respects, the information set forth therein.

We also have audited, in accordance with the standards of the Public Company Accounting Oversight Board (United States), INTL FCStone Inc.'s internal control over financial reporting as of September 30, 2017, based on criteria established in *Internal Control - Integrated Framework (2013)* issued by the Committee of Sponsoring Organizations of the Treadway Commission, and our report dated December 14, 2017 expressed an adverse opinion on the effectiveness of INTL FCStone Inc.'s internal control over financial reporting.

/s/ KPMG LLP

Kansas City, Missouri December 14, 2017

Report of Independent Registered Public Accounting Firm

The Board of Directors and Stockholders INTL FCStone Inc.:

We have audited INTL FCStone Inc.'s internal control over financial reporting as of September 30, 2017, based on criteria established in *Internal Control - Integrated Framework (2013)* issued by the Committee of Sponsoring Organizations of the Treadway Commission. INTL FCStone Inc.'s management is responsible for maintaining effective internal control over financial reporting and for its assessment of the effectiveness of internal control over financial reporting, included in the accompanying Management's Report on Internal Control over Financial Reporting. Our responsibility is to express an opinion on INTL FCStone Inc.'s internal control over financial reporting based on our audit.

We conducted our audit in accordance with the standards of the Public Company Accounting Oversight Board (United States). Those standards require that we plan and perform the audit to obtain reasonable assurance about whether effective internal control over financial reporting was maintained in all material respects. Our audit included obtaining an understanding of internal control over financial reporting, assessing the risk that a material weakness exists, and testing and evaluating the design and operating effectiveness of internal control based on the assessed risk. Our audit also included performing such other procedures as we considered necessary in the circumstances. We believe that our audit provides a reasonable basis for our opinion.

A company's internal control over financial reporting is a process designed to provide reasonable assurance regarding the reliability of financial reporting and the preparation of financial statements for external purposes in accordance with generally accepted accounting principles. A company's internal control over financial reporting includes those policies and procedures that (1) pertain to the maintenance of records that, in reasonable detail, accurately and fairly reflect the transactions and dispositions of the assets of the company; (2) provide reasonable assurance that transactions are recorded as necessary to permit preparation of financial statements in accordance with generally accepted accounting principles, and that receipts and expenditures of the company are being made only in accordance with authorizations of management and directors of the company; and (3) provide reasonable assurance regarding prevention or timely detection of unauthorized acquisition, use, or disposition of the company's assets that could have a material effect on the financial statements.

Because of its inherent limitations, internal control over financial reporting may not prevent or detect misstatements. Also, projections of any evaluation of effectiveness to future periods are subject to the risk that controls may become inadequate because of changes in conditions, or that the degree of compliance with the policies or procedures may deteriorate.

A material weakness is a deficiency, or a combination of deficiencies, in internal control over financial reporting, such that there is a reasonable possibility that a material misstatement of the company's annual or interim financial statements will not be prevented or detected on a timely basis. Management concluded that there were material weaknesses that were identified and included in management's assessment as INTL FCStone Inc. did not:

- Design, conduct, and document an effective continuous risk assessment process related to new business lines, specifically at one of INTL FCStone Inc.'s Singapore subsidiaries, to identify, analyze and monitor risks impacting financial reporting, and implement business process level controls and monitoring activities that are responsive to those risks.
- Design and operate effective process level controls related to physical coal trading activities in INTL FCStone Inc.'s Singapore subsidiary, INTL Asia Pte. Ltd., specifically, INTL FCStone Inc. did not:
 - Design and operate controls over the existence of physical commodities inventory.
 - Design and operate controls over the completeness, existence, accuracy, and valuation of amounts due to be reimbursed by an INTL Asia
 Pte. Ltd. supplier, including demurrage and other fees related to physical coal business activities, which are recorded within deposits with and receivables from broker-dealers, clearing organizations and counterparties, net.
 - Establish appropriate segregation of duties within the purchasing, accounts payable and cash disbursements process.

We also have audited, in accordance with the standards of the Public Company Accounting Oversight Board (United States), the consolidated balance sheets of INTL FCStone Inc. and subsidiaries as of September 30, 2017 and 2016, and the related consolidated statements of income, comprehensive income, cash flows, and stockholders' equity for each of the years in the three-year period ended September 30, 2017, as well as the accompanying financial statement schedule. These material weaknesses were considered in determining the nature, timing, and extent of audit tests applied in our audit of the 2017 consolidated financial statements and accompanying financial statement schedule, and this report does not affect our report dated December 14, 2017, which expressed an unqualified opinion on those consolidated financial statements and the accompanying financial statement schedule.

In our opinion, because of the effect of the aforementioned material weaknesses on the achievement of the objectives of the control criteria, INTL FCStone Inc. has not maintained effective internal control over financial reporting as of September 30, 2017, based on criteria established in *Internal Control - Integrated Framework (2013)* issued by the Committee of Sponsoring Organizations of the Treadway Commission.

We do not express an opinion or any other form of assurance on the Remediation Steps to Address Material Weaknesses included in Management's Report on Internal Control over Financial Reporting taken after September 30, 2017, relative to the aforementioned material weaknesses in internal control over financial reporting.

/s/ KPMG LLP

Kansas City, Missouri December 14, 2017

INTL FCStone Inc. Consolidated Balance Sheets

(in millions, except par value and share amounts)	Sep	otember 30, 2017	Sep	otember 30, 2016
ASSETS				
Cash and cash equivalents	\$	314.9	\$	316.2
Cash, securities and other assets segregated under federal and other regulations (including \$54.5 and \$618.8 at fair value at September 30, 2017 and September 30, 2016 respectively)		518.8		1,136.3
Collateralized transactions:				
Securities purchased under agreements to resell		406.6		609.6
Securities borrowed		86.6		_
Deposits with and receivables from broker-dealers, clearing organizations and counterparties, net (including \$204.7 and \$853.3 at fair value at September 30, 2017 and September 30, 2016, respectively)		2,625.1		1,761.4
Receivable from customers, net		232.7		194.5
Notes receivable, net		10.6		18.9
Income taxes receivable		0.4		1.1
Financial instruments owned, at fair value (includes securities pledged as collateral that can be sold or repledged of \$19.4 and \$47.2 at September 30, 2017 and September 30, 2016, respectively)		1,731.8		1,606.1
Physical commodities inventory, net (including \$73.2 and \$71.2 at fair value at September 30, 2017 and September 30, 2016, respectively)		124.8		123.8
Deferred income taxes, net		42.6		34.5
Property and equipment, net		38.7		29.4
Goodwill and intangible assets, net		59.4		56.6
Other assets		50.4		61.9
Total assets	\$	6,243.4	\$	5,950.3
LIABILITIES AND EQUITY				
Liabilities:				
Accounts payable and other accrued liabilities (including \$1.0 and \$0.8 at fair value at September 30, 2017 and September 30, 2016, respectively)	\$	135.6	\$	161.3
Payable to:				
Customers		3,072.9		2,854.2
Broker-dealers, clearing organizations and counterparties (including \$4.8 and \$3.5 at fair value at September 30, 2017 and September 30, 2016, respectively)		125.7		260.1
Lenders under loans		230.2		182.8
Senior unsecured notes		_		44.5
Income taxes payable		7.3		7.1
Collateralized transactions:				
Securities sold under agreements to repurchase		1,393.1		1,167.1
Securities loaned		111.1		_
Financial instruments sold, not yet purchased, at fair value		717.6		839.4
Total liabilities		5,793.5		5,516.5
Commitments and contingencies (Note 11)				
Stockholders' equity:				
Preferred stock, \$0.01 par value. Authorized 1,000,000 shares; no shares issued or outstanding		_		_
Common stock, \$0.01 par value. Authorized 30,000,000 shares; 20,855,243 issued and 18,733,286 outstanding at September 30, 2017 and 20,557,175 issued and 18,435,218 outstanding at September 30, 2016		0.2		0.2
Common stock in treasury, at cost - 2,121,957 shares at September 30, 2017 and 2016		(46.3)		(46.3)
Additional paid-in capital		259.0		249.4
Retained earnings		261.5		255.1
Accumulated other comprehensive loss, net		(24.5)		(24.6)
Total stockholders' equity		449.9		433.8
Total liabilities and stockholders' equity	\$	6,243.4	\$	5,950.3

INTL FCStone Inc. Consolidated Income Statements

		Year Ended September 30,									
(in millions, except share and per share amounts)	2017	2016	2015								
Revenues:											
Sales of physical commodities	\$ 28,673.3	\$ 14,112.0	\$ 34,08								
Trading gains, net	332.2	321.2	32								
Commission and clearing fees	283.4	224.3	19								
Consulting, management, and account fees	64.8	42.0	2								
Interest income	69.7	55.2	3								
Other income	0.2	0.2									
Total revenues	29,423.6	14,754.9	34,69								
Cost of sales of physical commodities	28,639.6	14,083.9	34,06								
Operating revenues	784.0	671.0	62								
Transaction-based clearing expenses	136.3	129.9	12								
Introducing broker commissions	113.0	68.9	5								
Interest expense	42.1	28.3	1								
Net operating revenues	492.6	443.9	43								
Compensation and other expenses:											
Compensation and benefits	295.7	263.9	25								
Communication and data services	39.4	32.7	2								
Occupancy and equipment rental	15.2	13.3	1								
Professional fees	15.2	14.0	1								
Travel and business development	13.3	11.5	1								
Depreciation and amortization	9.8	8.2									
Bad debts	4.3	4.4									
Bad debt on physical coal	47.0										
Other	37.5	29.4	2								
Total compensation and other expenses	477.4	377.4	35								
Gain on acquisition	_	6.2									
Income from operations, before tax											
Income tax expense	8.8	18.0	2								
Net income	\$ 6.4		\$ 5								
											
Earnings per share:											
Basic	\$ 0.32	\$ 2.94	\$ 2								
Diluted	\$ 0.31	\$ 2.90	\$ 2								
Weighted-average number of common shares outstanding:	0.31	2.50	-								
Basic	18,395,987	18,410,561	18,525,								
Diluted	18,687,354	18,625,372	18,932,								

INTL FCStone Inc. Consolidated Statements of Comprehensive Income

	Year Ended September 30,							
(in millions)	:	2017		2016		2015		
Net income	\$	6.4	\$	54.7	\$	55.7		
Other comprehensive income (loss), net of tax:								
Foreign currency translation adjustment		(1.4)		(7.4)		(4.0)		
Pension liabilities adjustment		1.2		(0.2)		(1.5)		
Net unrealized gain on available-for-sale securities		_		_		2.7		
Reclassification of adjustment for losses (gains) included in net income:								
Periodic pension costs (included in compensation and benefits)		0.4		0.5		0.3		
Realized gain on available-for-sale securities (included in trading gains, net and interest income)		_		_		(5.4)		
Income tax expense from reclassification adjustments (included in income tax expense)		(0.1)		_		2.0		
Reclassification adjustment for losses (gains) included in net income		0.3		0.5		(3.1)		
Other comprehensive income (loss)		0.1		(7.1)		(5.9)		
Comprehensive income	\$	6.5	\$	47.6	\$	49.8		

INTL FCStone Inc. Consolidated Statements of Cash Flows

		er 30,),		
n millions)		2017	2016	2015	
Cash flows from operating activities:					
Net income	\$	6.4	\$ 54.7	\$	55.7
Adjustments to reconcile net income to net cash provided by (used in) operating activities:					
Provision for bad debt on physical coal		47.0	_		_
Depreciation and amortization		9.8	7.8		7.2
Provision for bad debts		4.3	4.4		7.3
Deferred income taxes		(9.8)	(0.8)		4.8
Amortization and extinguishment of debt issuance costs		1.9	1.1		0.9
Actuarial gain on pension and postretirement benefits		(0.3)	_		_
Amortization of share-based compensation expense		6.3	5.1		3.6
(Gain) loss on sale of property and equipment		(0.3)	0.4		0.5
Gain on acquisition		_	(6.2)		_
Gain on sale of exchange memberships and common stock		_	_		(1.2
Changes in operating assets and liabilities, net:					
Cash, securities and other assets segregated under federal and other regulations		622.7	(379.9)		(315.0
Securities purchased under agreements to resell		203.0	(285.1)		15.2
Securities borrowed		(79.7)	_		_
Deposits and receivables from broker-dealers, clearing organizations, and counterparties		(889.1)	146.6		44.9
Receivable from customers, net		(116.4)	97.8		(169.0
Notes receivable, net		8.3	59.5		(14.5
Income taxes receivable		0.5	8.2		_
Financial instruments owned, at fair value		(125.6)	(192.9)		(565.0
Physical commodities inventory		(1.7)	(91.0)		7.1
Other assets		(16.0)	(17.4)		(16.2
Accounts payable and other accrued liabilities		(19.6)	7.5		23.2
Payable to customers		290.9	172.2		332.1
Payable to broker-dealers, clearing organizations and counterparties		(124.1)	(53.8)		251.1
Income taxes payable		0.2	0.3		1.7
Securities sold under agreements to repurchase		226.0	159.8		186.0
Securities loaned		93.6			100.0
Financial instruments sold, not yet purchased, at fair value		(124.4)	273.9		177.5
Net cash provided by (used in) operating activities		13.9	(27.8)		37.9
Cash flows from investing activities:		13.3	(27.0)		37.3
Cash paid for acquisitions, net		(C 0)	(20.0)		(7.0
Purchase of exchange memberships and common stock		(6.0)	(20.0)		(7.8
Sale of exchange memberships and common stock		(0.2)	(0.1)		(0.7
Purchase of property and equipment		- (10.1)			2.1
Net cash used in investing activities		(16.1)	(15.4)		(9.1
Cash flows from financing activities:		(22.3)	(35.5)		(15.5
Net change in payables to lenders under loans					
Payments related to earn-outs on acquisitions		48.2	142.0		15.5
Repayment of senior unsecured notes		_	(2.9)		(2.2
Proceeds from note payable		(45.5)	_		_
Repayment of note payable		_	_		4.0
		(0.8)	(0.8)		(0.4
Share repurchase Debt issuance costs		_	(19.5)		(4.7
		(0.3)	(2.1)		(0.2
Exercise of stock options Income tay benefit on stock options and awards		3.4	3.5		2.5
Income tax benefit on stock options and awards		0.7	0.8		0.5
Net cash provided by financing activities		5.7	121.0		15.0
Effect of exchange rates on cash and cash equivalents		1.4	(9.6)		(0.6
Net (decrease) increase in cash and cash equivalents		(1.3)	48.1		36.8
Cash and cash equivalents at beginning of period		316.2	268.1		231.3
Cash and cash equivalents at end of period	\$	314.9	\$ 316.2	\$	268.1

(continued)

	Year Ended September 30,						
(in millions)	2017			2016		2015	
Supplemental disclosure of cash flow information:							
Cash paid for interest	\$	38.0	\$	26.0	\$	15.8	
Income taxes paid, net of cash refunds	\$	17.1	\$	8.5	\$	15.3	
Supplemental disclosure of non-cash investing and financing activities:							
Identified intangible assets and goodwill on acquisitions	\$	_	\$	_	\$	1.6	
Additional consideration payable related to acquisitions	\$	(0.2)	\$	(0.4)	\$	1.9	
Acquisition of business:							
Assets acquired	\$	_	\$	187.1	\$	1,011.4	
Liabilities acquired		_		(136.0)		(995.1)	
Total net assets acquired	\$	_	\$	51.1	\$	16.3	
Deferred consideration payable related to acquisitions	\$		\$	_	\$	5.0	
Escrow releases and deposits related to acquisitions	\$	(5.0)	\$	3.4	\$	5.0	

INTL FCStone Inc. Consolidated Statements of Stockholders' Equity

(in millions)	nmon ock	Treasury Stock						Additional Paid-in Capital		Paid-in		Retained Earnings	Accumulated Other Comprehensive Loss	Total								
Balances as of September 30, 2014	\$ 0.2	\$	(17.5)	\$	229.6	\$ 144.7	\$ (11.6)	\$ 345.4														
Net income						55.7		55.7														
Other comprehensive loss							(5.9)	(5.9)														
Exercise of stock options					3.0			3.0														
Share-based compensation					3.6			3.6														
Repurchase of stock			(4.5)		(0.2)			(4.7)														
Stock held in escrow for business combination			(4.8)		4.8			_														
Balances as of September 30, 2015	0.2		(26.8)		240.8	200.4	(17.5)	397.1														
Net income						54.7		54.7														
Other comprehensive loss							(7.1)	(7.1)														
Exercise of stock options					3.5			3.5														
Share-based compensation					5.1			5.1														
Repurchase of stock			(19.5)		_			(19.5)														
Balances as of September 30, 2016	0.2		(46.3)		249.4	255.1	(24.6)	433.8														
Net income						6.4		6.4														
Other comprehensive income							0.1	0.1														
Exercise of stock options					3.3			3.3														
Share-based compensation					6.3			6.3														
Balances as of September 30, 2017	\$ 0.2	\$	(46.3)	\$	259.0	\$ 261.5	\$ (24.5)	\$ 449.9														

INTL FCStone Inc. Notes to Consolidated Financial Statements

Note 1 – Description of Business and Significant Accounting Policies

INTL FCStone Inc., a Delaware corporation, and its consolidated subsidiaries (collectively "INTL" or "the Company"), is a diversified global financial services organization providing execution, risk management and advisory services, market intelligence, and clearing services across assets classes and markets around the world. The Company's services include comprehensive risk management advisory services for commercial customers; clearing and execution of debt and equity securities, listed futures and options on futures contracts on all major securities and commodity exchanges; structured over-the-counter ("OTC") products in a wide range of commodities; physical trading and hedging of precious and base metals and select other commodities; trading of more than 140 foreign currencies; market-making in international equities; fixed income; debt origination and asset management.

The Company provides these services to a diverse group of more than 20,000 customers in 130 countries located throughout the world, including producers, processors and end-users of nearly all widely-traded physical commodities to manage their risks and enhance margins; to commercial counterparties who are end-users of the firm's products and services; to governmental and non-governmental organizations; and to commercial banks, brokers, institutional investors and major investment banks.

Basis of Presentation

The accompanying consolidated financial statements include the accounts of INTL FCStone Inc. and all other entities in which the Company has a controlling financial interest. All material intercompany transactions and balances have been eliminated in consolidation.

Unless otherwise stated herein, all references to fiscal 2017, fiscal 2016, and fiscal 2015 refer to the Company's fiscal years ended September 30.

In the consolidated income statements, the total revenues reported combine gross revenues for the physical commodities business and net revenues for all other businesses. The subtotal 'operating revenues' in the consolidated income statements is calculated by deducting physical commodities cost of sales from total revenues. The subtotal 'net operating revenues' in the consolidated income statements is calculated as operating revenues less transaction based clearing expenses, introducing broker commissions and interest expense. Transaction-based clearing expenses represent variable expenses paid to executing brokers, exchanges, clearing organizations and banks in relation to our transactional volumes. Introducing broker commissions include commission paid to non-employee third parties that have introduced customers to the Company. Net operating revenues represent revenues available to pay variable compensation to risk management consultants and traders and direct non-variable expenses, as well as variable and non-variable expenses of operational and administrative employees.

Use of Estimates

The preparation of consolidated financial statements in conformity with accounting principles generally accepted in the United States of America ("U.S. GAAP") requires management to make estimates and assumptions that affect the reported amounts of assets and liabilities, disclosure of contingent liabilities as of the date of the financial statements and the reported amounts of revenue and expenses during the reporting period. The most significant of these estimates and assumptions relate to fair value measurements for financial instruments and investments, revenue recognition, the provision for potential losses from bad debts, valuation of inventories, valuation of goodwill and intangible assets, self-insurance liabilities, incomes taxes and contingencies. These estimates are based on management's best knowledge of current events and actions the Company may undertake in the future. The Company reviews all significant estimates affecting the financial statements on a recurring basis and records the effect of any necessary adjustments prior to their issuance. Although these and other estimates and assumptions are based on the best available information, actual results could be materially different from these estimates.

Internal Subsidiaries Consolidation

Effective July 1, 2017, we merged our wholly-owned regulated United States ("U.S.") subsidiary, Sterne Agee & Leach, Inc., into our wholly owned regulated U.S. subsidiary, INTL FCStone Financial Inc. ("INTL FCStone Financial"). As such, the assets, liabilities and equity of Sterne Agee & Leach, Inc. were transferred into INTL FCStone Financial.

Effective July 1, 2015, the Company merged three of its wholly-owned regulated U.S. subsidiaries into its wholly owned regulated U.S. subsidiary, INTL FCStone Securities Inc., and the surviving entity was renamed INTL FCStone Financial Inc. and is registered as both a broker-dealer and a futures commission merchant ("FCM"). As such, the assets, liabilities and equity of FCStone, LLC, INTL FCStone Partners L.P., and FCC Investments, Inc. were transferred into INTL FCStone Financial.

Foreign Currency Translation

Assets and liabilities recorded in foreign currencies are translated at the exchange rates prevailing on the balance sheet date. Revenue and expenses are translated at average rates of exchange prevailing during the period. Gains or losses on translation of the financial statements of a non-U.S. operation, when the functional currency is other than the U.S. dollar, are recorded in other comprehensive income ("OCI"), net of tax, a component of stockholders' equity. Foreign currency remeasurement gains or losses on transactions denominated in nonfunctional currencies are included in 'trading gains, net' in the consolidated income statements.

Cash and Cash Equivalents

The Company considers cash held at banks and all highly liquid investments with original or acquired maturities of 90 days or less, including certificates of deposit, which may be withdrawn at any time at the discretion of the Company without penalty, to be cash and cash equivalents. Cash and cash equivalents consist of cash, foreign currency, money market funds and certificates of deposit not deposited with or pledged to exchange-clearing organizations, broker-dealers, clearing organizations or counterparties. The money market funds are valued at period-end at the net asset value provided by the fund's administrator, which approximates fair value. Certificates of deposit are stated at cost plus accrued interest, which approximates fair value. The Company has an investment policy, which limits the maximum amount placed in any one fund and with any one institution in order to reduce credit risk. The Company does not believe that it is exposed to significant risk on cash and cash equivalents.

Cash, Securities and Other Assets Segregated under Federal and other Regulations

Pursuant to requirements of the Commodity Exchange Act in the U.S. and similarly in the United Kingdom ("U.K."), pursuant to the Markets in Financial Instruments Implementing Directive 2006/73/EC underpinning the Client Asset or 'CASS' rules in the Financial Services Authority ("FSA") handbook, funds deposited by customers relating to futures and options on futures contracts in regulated commodities must be carried in separate accounts which are designated as segregated customer accounts. The deposits in segregated customer accounts are not commingled with the funds of the Company. Under the FSA's rules, certain categories of customers may choose to opt-out of segregation. As of September 30, 2017 and 2016, cash, securities and other assets segregated under federal and other regulations consisted of cash held at banks and money market funds of approximately \$464.3 million and \$515.2 million, respectively, U.S. Treasury securities and U.S. government agency obligations of approximately \$33.5 million and \$595.5 million, respectively, and commodities warehouse receipts of approximately \$21.0 million and \$23.3 million, respectively (see fair value measurements discussion in Note 4).

Securities Purchased/Sold Under Agreements to Resell/Repurchase

The Company enters into securities purchased under agreements to resell (reverse repurchase agreements) and securities sold under agreements to repurchase (repurchase agreements) primarily to finance financial instruments, acquire securities to cover short positions or to acquire securities for settlement.

Reverse repurchase agreements and repurchase agreements are treated as collateralized financing transactions and are recorded at their contractual amounts plus accrued interest. The related interest is recorded in the consolidated income statements as 'interest income' or 'interest expense', as applicable. In connection with these agreements and transactions, it is the policy of the Company to receive or pledge cash or securities to adequately collateralize such agreements and transactions in accordance with general industry guidelines and practices. The value of the collateral is valued daily and the Company may require counterparties, or may be required by counterparties, to deposit additional collateral or return collateral pledged, when appropriate. The carrying amounts of these agreements and transactions approximate fair value due to their short-term nature and the level of collateralization.

Securities Borrowed and Loaned

The Company enters into securities borrowed and securities loaned transactions. Securities borrowed and securities loaned are reported as collateralized financings. Securities borrowed and securities loaned transactions are recorded at the amount of cash collateral advanced or received. The Company receives collateral generally in excess of the market value of securities loaned. The Company monitors the market value of securities borrowed and loaned on a daily basis, with additional collateral obtained or refunded as necessary. Securities borrowed and securities loaned are reported on a gross basis. Interest income and interest expense are recognized over the life of the arrangements.

Deposits with and Receivables from Broker-dealers, Clearing Organizations and Counterparties, and Payables to Broker-dealers, Clearing Organizations and Counterparties

As required by the regulations of the U.S. Commodity Futures Trading Commission ("CFTC") and the aforementioned FSA handbook, customer funds received to margin, guarantee, and/or secure commodity futures transactions are segregated and accounted for separately from the general assets of the Company. Deposits with exchange-clearing organizations, broker-dealers and counterparties pertain primarily to deposits made to satisfy margin requirements on customer and proprietary open futures and options on futures positions and to satisfy the requirements set by clearing exchanges for clearing membership. The Company also pledges margin deposits with various counterparties for OTC derivative contracts, and these deposits are also included in deposits and receivables from broker-dealers and counterparties. Deposits with and receivables from exchange-clearing organizations and broker-dealers and counterparties are reported gross, except where a right of offset exists. As of September 30, 2017 and 2016, the Company had cash and cash equivalents on deposit with or pledged to exchange-clearing organizations, broker-dealers and counterparties of \$2.3 billion and \$0.9 billion, respectively.

These balances also include securities pledged by the Company on behalf of customers and customer-owned securities that are pledged. It is the Company's practice to include customer owned securities on its consolidated balance sheets, as the rights to those securities have been transferred to the Company under the terms of the futures trading agreement. Securities pledged include U.S. Treasury bills and instruments backed by U.S. government sponsored entities. Securities that are not customer-owned are adjusted to fair value with associated changes in unrealized gains or losses recorded through current period earnings. For customer owned securities, the change in fair value is offset against the payable to customers with no impact recognized in the consolidated income statements.

The securities, primarily U.S. Treasury securities, held by INTL FCStone Financial, a subsidiary of the Company, as collateral or as margin have been deposited with exchange-clearing organizations, broker-dealers or other counterparties. The fair value of these securities was approximately \$251.4 million and \$471.7 million as of September 30, 2017 and 2016, respectively.

Management has considered guidance required by the Transfers and Servicing Topic of the ASC as it relates to securities pledged by customers to margin their accounts within the FCM Division of INTL FCStone Financial. Based on a review of the agreements with the customer, management believes the transferor surrenders control over those assets because: (a) the transferred assets have been isolated from the transferor—put presumptively beyond the reach of the transferor and its creditors, even in bankruptcy or other receivership, (b) each transferee has the right to pledge or exchange the assets (or beneficial interests) it received, and no condition both constrains the transferee (or holder) from taking advantage of its right to pledge or exchange and provides more than a trivial benefit to the transferor and (c) the transferor does not maintain effective control over the transferred assets through either (1) an agreement that both entitles and obligates the transferor to repurchase or redeem them before their maturity or (2) the ability to unilaterally cause the holder to return specific assets, other than through a cleanup call. Under this guidance, the Company reflects the customer collateral assets and corresponding liabilities in the Company's consolidated balance sheets as of September 30, 2017 and 2016.

In addition to margin, deposits with exchange-clearing organizations include guaranty deposits. The guaranty deposits are held by the clearing organization for use in potential default situations by one or more members of the clearing organization. The guaranty deposits may be applied to the Company's obligations to the clearing organization, or to the clearing organization's obligations to other clearing members or third parties.

The Company maintains customer omnibus and proprietary accounts with other counterparties, and the equity balances in those accounts along with any margin cash or securities deposited with the carrying broker are included in deposits and receivables from broker-dealers and counterparties.

Receivables from and payables to exchange-clearing organizations are also comprised of amounts due from or due to exchange-clearing organizations for daily variation settlements on open futures and options on futures positions. The variation settlements due from or due to exchange-clearing organizations are paid in cash on the following business day.

Deposits and receivables from broker-dealers, clearing organizations and counterparties, and payables to broker-dealers, clearing organizations and counterparties also include amounts related to the value of customers cross-currency payment transactions related to the Global Payments segment. These amounts arise due to a clearing period before the funds are received and payments are made, which usually is one to two business days.

Deposits and receivables with exchange-clearing organizations also includes the unrealized gains and losses associated with the customers' options on futures contracts. See discussion in the Financial Instruments and Derivatives section below for additional information on the treatment of derivative contracts. For customer owned derivative contracts, the fair value is offset against the payable to customers with no impact recognized on the consolidated income statements.

Receivable from and Payable to Customers

Receivable from customers, net of the allowance for doubtful accounts, include the total of net deficits in individual exchange-traded and OTC trading accounts carried by the Company. Customer deficits arise from realized and unrealized trading losses on futures, options on futures, swaps and forwards and amounts due on cash and margin transactions. Customer deficit accounts are reported gross of customer accounts that contain net credit or positive balances, except where a right of offset exists. Net deficits in individual exchange-traded and OTC trading accounts include both secured and unsecured deficit balances due from customers as of the balance sheet date. Secured deficit amounts are backed by U.S. Treasury bills and notes and commodity warehouse receipts. These U.S Treasury bills and notes and commodity warehouse receipts are not netted against the secured deficit amounts, as the conditions for right of setoff have not been met.

Receivables from customers, net also includes the net amounts receivable from securities customers in connection with the settlement of normal cash securities, margin loans to customers, and customer cash debits. It is the Company's policy to report margin loans and payables that arise due to positive cash flows in the same customer's accounts on a net basis when the conditions for netting as specified in GAAP are met. Customers' securities transactions cleared by the Company are recorded on a settlement date. Securities owned by customers including those that collateralize margin or other similar transactions, are not reflected on the statement of financial condition as the Company does not have title to those assets. In the event of uncompleted transactions on settlement date, the Company recorded corresponding receivables and payables, respectively. The carrying value of the receivables and payables approximates fair value due to their short-term nature.

Payable to customers represent the total of customer accounts with credit or positive balances. Customer accounts are used primarily in connection with commodity transactions and include gains and losses on open commodity trades as well as securities and other deposits made as required by the Company, the exchange-clearing organizations or other clearing organizations. Customer accounts with credit or positive balances are reported gross of customer deficit accounts, except where a right of offset exists.

Receivables from and payables to customers also include amounts related to the value of customers cross-currency payment transactions related to the Global Payments segment. These amounts arise due to a clearing period before the funds are received and payments are made, which usually is one to two business days.

The future collectability of the receivable from customers can be impacted by the Company's collection efforts, the financial stability of its customers, and the general economic climate in which it operates. The Company evaluates accounts that it believes may become uncollectible on a specific identification basis, through reviewing daily margin deficit reports, the historical daily aging of the receivables, and by monitoring the financial strength of its customers. The Company may unilaterally close customer trading positions in certain circumstances. In addition, to evaluate customer margining and collateral requirements, customer positions are stress tested regularly and monitored for excessive concentration levels relative to the overall market size.

The Company generally charges off an outstanding receivable balance when all economically sensible means of recovery have been exhausted. That determination considers information such as the occurrence of significant changes in the customer's financial position such that the customer can no longer pay the obligation, or that the proceeds from collateral will not be sufficient to pay the balance.

Notes Receivable

The Company originates short-term notes receivable from customers with the outstanding balances typically being insured 90% to 98% by a third party, including accrued interest, subject to applicable deductible amounts. The Company may sell the insured portion of the notes through non-recourse participation agreements with other third parties. See discussion of notes receivable related to commodity repurchase agreements below.

Accrual of commodity financing income on any note is discontinued when, in the opinion of management, there is reasonable doubt as to the timely collectability of interest or principal. Nonaccrual notes are returned to an accrual status when, in the opinion of management, the financial position of the borrower indicates there is no longer any reasonable doubt as to the timely payment of principal and interest. The Company records a charge against earnings for notes receivable losses when management believes that collectability of the principal is unlikely.

Physical Commodities Inventory

Inventories of certain agricultural commodities are carried at net realizable value, which approximates fair value less disposal costs. The agricultural commodities inventories have reliable, readily determinable and realizable market prices, have relatively predictable and insignificant costs of disposal and are available for immediate delivery. Changes in the fair values of these agricultural commodities inventories are included as a component of 'cost of physical commodities sold' in the consolidated income statements.

Inventories of energy, including coal, kerosene, and propane are valued at the lower of cost or market ("LCM"). Inventories of precious metals held by our subsidiaries that are not broker-dealers are valued at the LCM, using the weighted-average price and first-in first-out costing method.

Precious metals inventory held by INTL FCStone Ltd, a United Kingdom based broker-dealer subsidiary, is measured at fair value, with changes in fair value included as a component of 'trading gains, net' in the consolidated income statements. INTL FCStone Ltd is regulated by the Financial Conduct Authority ("FCA"), the regulator of the financial services industry in the United Kingdom.

Property and Equipment

Property and equipment is stated at cost, net of accumulated depreciation and amortization and depreciated using the straight-line method over the estimated useful lives of the assets. Leasehold improvements are amortized on a straight-line basis over the estimated useful life of the improvement or the term of the lease, whichever is shorter. Certain costs of software developed or obtained for internal use are capitalized and amortized over the estimated useful life of the software. Expenditures for maintenance, repairs, and minor replacements are charged against earnings, as incurred. Expenditures that increase the value or productive capacity of assets are capitalized. When property and equipment are retired, sold, or otherwise disposed of, the asset's carrying amount and related accumulated depreciation are removed from the accounts and any gain or loss is included in earnings.

Goodwill and Identifiable Intangible Assets

Goodwill is the cost of acquired companies in excess of the fair value of identifiable net assets at the acquisition date. Goodwill is not subject to amortization, but rather is evaluated for impairment at least annually.

The Company evaluates its goodwill for impairment at the fiscal year end (or more frequently if indicators of potential impairment exist) in accordance with the Intangibles - Goodwill and Other Topic 350 of the ASC. Goodwill impairment is determined by comparing the estimated fair value of a reporting unit with its respective carrying value. If the estimated fair value exceeds the carrying value, goodwill at the reporting unit level is not deemed to be impaired. However, if the estimated fair value is below carrying value, further analysis is required to determine the amount of the impairment. This further analysis involves assigning tangible assets and liabilities, identified intangible assets and goodwill to reporting units and comparing the fair value of each reporting unit to its carrying amount.

In the course of the evaluation of the potential impairment of goodwill, the Company may perform either a qualitative or a quantitative assessment. The Company's qualitative assessment of potential impairment may result in the determination that a quantitative impairment analysis is not necessary. Under this elective process, the Company assesses qualitative factors to determine whether the existence of events or circumstances leads us to determine that it is more likely than not that the fair value of a reporting unit is less than its carrying amount. If after assessing the totality of events or circumstances, the Company determines it is more likely than not that the fair value of a reporting unit is greater than its carrying amount, then performing a quantitative analysis is not required. However, if the Company concludes otherwise, then we perform a quantitative impairment analysis.

If the Company either chooses not to perform a qualitative assessment, or the Company chooses to perform a qualitative assessment but are unable to qualitatively conclude that no impairment has occurred, then the Company performs a quantitative evaluation. In the case of a quantitative assessment, the Company estimates the fair value of the reporting unit which the goodwill that is subject to the quantitative analysis is associated (generally defined as the businesses for which financial information is available and reviewed regularly by management) and compares it to the carrying value. If the estimated fair value of a reporting unit is less than its carrying value, the Company estimates the fair value of all assets and liabilities of the reporting unit, including goodwill. If the carrying value of the reporting unit's goodwill is greater than the estimated fair value, an impairment charge is recognized for the excess. The fair value of the Company's reporting units exceeded their respective carrying values under the first step of the quantitative assessment and no impairment charges were recorded for any of the periods presented.

Identifiable intangible assets subject to amortization are amortized using the straight-line method over their estimated period of benefit, ranging from two to twenty years. Identifiable intangible assets are tested for impairment whenever events or changes in circumstances suggest that an asset's or asset group's carrying value may not be fully recoverable. Residual value is presumed to be zero for all identifiable intangible assets.

Financial Instruments and Derivatives

Financial instruments owned and sold, not yet purchased, at fair value consist of financial instruments carried at fair value or amounts that approximate fair value, with related unrealized changes in gains or losses recognized in earnings. The fair value of a financial instrument is the amount at which the instrument could be exchanged in a current transaction between willing parties, other than in a forced or liquidation sale.

The Company accounts for its securities pledged on behalf of customers and proprietary securities as trading securities in accordance with U.S. GAAP accounting requirements for broker-dealers.

Investment in managed funds, at fair value represents investments in funds managed by the Company's fund managers. The investments are valued at periodend at the net asset value provided by the fund's administrator.

Commodities warehouse receipts are valued at the cash price, or the nearby futures prices in the absence of a cash price, for the commodity based on published market quotes. For commodities warehouse receipts, the change in fair value is offset against the payable to customers with no impact on the consolidated income statements.

The Company utilizes derivative instruments to manage exposures to foreign currency, commodity price and interest rate risks for the Company and its customers. The Company's objectives for holding derivatives include reducing, eliminating, and efficiently managing the economic impact of these exposures as effectively as possible. Derivative instruments are recognized as either assets or liabilities and are measured at fair value. As the Company does not elect hedge accounting, gains and losses from the change in fair values of derivatives for which the Company acts as principal are recognized immediately in earnings.

The Company's derivative contracts consist of exchange-traded and OTC derivatives. Fair values of exchange-traded derivatives are generally determined from quoted market prices. OTC derivatives are valued using valuation models. The valuation models used to derive the fair values of OTC derivatives require inputs including contractual terms, market prices, yield curves and measurements of volatility. The Company uses similar models to value similar instruments. Where possible, the Company verifies the values produced by pricing models by comparing them to market transactions. Inputs may involve judgment where market prices are not readily available. The Company does not elect hedge accounting under the Derivatives and Hedging Topic of the ASC in accounting for derivatives used as economic hedges on its commodities.

The Company's derivative contracts also include forward purchase and sale contracts for physical delivery of the agricultural commodities in a future period. Contracts to purchase agricultural commodities generally relate to the current or future crop year. Contracts for the sale of agricultural commodities generally do not extend beyond one year. Forward purchase and sale contracts are valued at market prices when available or other market quotes adjusted for differences, primarily in transportation, between the exchange-traded market and local markets where the terms of the contracts are based. Changes in the fair value of agricultural commodity inventories held for sale, forward purchase and sale contracts and exchange-traded futures and options contracts are recognized as a component of cost of sales of physical commodities.

The Company provides clearing and execution of exchange-traded futures and options on futures for middle-market intermediaries, end-users, producers of commodities and the institutional and professional trader market segments. The Company has a subsidiary that is a registered broker-dealer/FCM, clearing on various exchanges. A primary source of revenues for the Company's broker-dealer/FCM are commissions and clearing fees derived from executing and clearing orders for commodity futures contracts and options on futures on behalf of its customers.

The Company also brokers foreign exchange forwards, options and cash, or spot, transactions between customers and external counterparties. A portion of the contracts are arranged on an offsetting basis, limiting the Company's risk to performance of the two offsetting parties. The offsetting nature of the contracts eliminates the effects of market fluctuations on the Company's operating results. Due to the Company's role as a principal participating in both sides of these contracts, the amounts are presented gross on the consolidated balance sheets at their respective fair values, net of offsetting assets and liabilities.

The Company holds proprietary positions in its foreign exchange line of business. On a limited basis, the Company's foreign exchange trade desk will accept a customer transaction and will offset that transaction with a similar but not identical position with a counterparty. These unmatched transactions are intended to be short-term in nature and are often conducted to facilitate the most effective transaction for the Company's customer. These spot and forward contracts are accounted for as free-standing derivatives and reported in the consolidated balance sheets at their fair values. The Company does not seek hedge accounting treatment for these derivatives, and accordingly, the changes in fair value during the period are recorded in the consolidated income statements in 'trading gains, net' (see Note 5). In applying the guidance in the Balance Sheet-Offsetting Topic of the ASC, the Company's accounting policy is such that open contracts with the same customer are netted at the account level, in accordance with netting arrangements in place with each party, as applicable and rights to reclaim cash collateral or obligations to return cash collateral are netted against fair value amounts recognized for derivative instruments with the same customer in accordance with the master netting arrangements in place with each customer.

The Company may lease commodities to or from customers or counterparties, or advance commodities to customers on an unpriced basis, receiving payment when they become priced. These are valued at fair value utilizing the fair value option based on guidance in the Financial Instruments Topic of the ASC. As permitted by the fair value option election, the entire instrument is recorded at fair value in the consolidated balance sheets as a component of 'financial instruments owned and sold, not yet purchased'. Due to the short term nature of the instruments, the balance of the agreements is not materially different than the recorded fair value. The corresponding change in fair value of the instrument is recognized in the consolidated income statements as a component of 'trading gains, net' for the fiscal years ended September 30, 2017, 2016, and 2015. The Company

does elect to value all of their commodities lease agreements at fair value using the fair value option. See fair value measurements in Note 4.

Exchange and Clearing Organization Memberships and Stock

The Company is required to hold certain exchange membership seats and exchange firm and clearing organization common stock and pledges them for clearing purposes, in order to provide the Company the right to process trades directly with the various exchanges and clearing organization. Exchange memberships include seats on the Chicago Board of Trade ("CBOT"), the Minneapolis Grain Exchange, the New York Mercantile Exchange ("NYMEX"), the Commodity Exchange, Inc. ("COMEX") Division of the New York Mercantile Exchange, Mercado de Valores de Buenos Aires S.A. ("MERVAL"), the Chicago Mercantile Exchange ("CME") Growth and Emerging Markets, InterContinental Exchange, Inc. ("ICE") Futures US, ICE Europe Ltd and London Metal Exchange ("LME"). Exchange firm and clearing organization common stock include shares of CME Group, Inc., ICE, LME, and the Deposit Trust and Clearing Corporation ("DTCC").

Exchange and clearing organization memberships and firm common stocks required in order to conduct business on the exchange are recorded at cost and are included in 'other assets' on the consolidated balance sheets. Equity investments in exchange firm common stock not required in order to conduct business on the exchange are classified as trading securities and recorded at fair value, with unrealized gains and losses recorded as a component of 'trading gains, net' on the consolidated income statements. Equity investments in exchange firm common stock not required in order to conduct business on the exchange are included in 'financial instruments owned' on the consolidated balance sheets.

The cost basis for exchange and clearing organization memberships and firm common stock pledged for clearing purposes was \$12.0 million and \$12.1 million as of September 30, 2017 and 2016, respectively. The fair value of exchange and clearing organization memberships and firm common stock pledged for clearing purposes was \$10.2 million as of September 30, 2017 and 2016, respectively. The fair value of exchange and clearing organization firm common stock is determined by quoted market prices, and the fair value of exchange memberships is determined by recent sale transactions. The Company monitors the fair value of exchange and clearing organization membership seats and firm common stock on a quarterly basis, and does not consider any current unrealized losses on individual exchange and clearing organization memberships and firm common stock to be anything other than a temporary impairment.

Product Financing Arrangements

In the normal course of operations the Company executes notes receivable under repurchase agreements with customers whereby the customers sell certain commodity inventory or other investments to the Company and agree to repurchase the commodity inventory or investment at a future date at a fixed price. These transactions are short-term in nature, and in accordance with the guidance contained in the Transfers and Servicing Topic of the ASC, are treated as secured borrowings rather than commodity inventory and purchases and sales in the Company's consolidated financial statements. These transactions are reflected as 'notes receivable' in the consolidated balance sheet. Commodities or investments sold under repurchase agreements are reflected at the amount of cash received in connection with the transactions. The Company may be required to provide additional collateral based on the fair value of the underlying

The Company also participates in commodity repurchase transactions that are accounted for as commodity inventory and purchases and sales of physical commodities as opposed to secured borrowings. The repurchase price under these arrangements is not fixed at the time of execution and, therefore, do not meet all the criteria to be accounted for as product financing arrangements under ASC 470.

Lenders Under Loans and Senior Unsecured Notes

Lenders under loans and senior unsecured notes are accounted for at amortized cost.

Business Combinations

Acquisitions are accounted for as business combinations in accordance with the provisions of the Business Combinations Topic of the ASC. Under this accounting guidance most of the assets and liabilities acquired and assumed are measured at fair value as of the acquisition date. Certain contingent liabilities acquired require remeasurement at fair value in each subsequent reporting period. Noncontrolling interests are initially measured at fair value and classified as a separate component of equity. Acquisition related costs, such as fees for attorneys, accountants, and investment bankers, are expensed as incurred and are not capitalized as part of the purchase price. For all acquisitions, regardless of the consummation date, deferred tax assets, valuation allowances, and uncertain tax position adjustments occurring after the measurement period are recorded as a component of income, rather than adjusted through goodwill.

Determining the fair value of certain assets and liabilities acquired is subjective in nature and often involves the use of significant estimates and assumptions. Estimating the fair value of the assets and liabilities acquired requires significant judgment.

Contingent Consideration

The Company estimates and records the acquisition date estimated fair value of contingent consideration as part of purchase price consideration for acquisitions. Additionally, each reporting period, the Company estimates changes in the fair value of contingent consideration, and any change in fair value is recognized in the consolidated income statement. An increase in the earn-out expected to be paid will result in a charge to operations in the period that the anticipated fair value of contingent consideration increases, while a decrease in the earn-out expected to be paid will result in a credit to operations in the period that the anticipated fair value of contingent consideration decreases. The estimate of the fair value of contingent consideration requires subjective assumptions to be made of future operating results, discount rates, and probabilities assigned to various potential operating result scenarios. Future revisions to these assumptions could materially change the estimate of the fair value of contingent consideration and, therefore, materially affect the Company's future financial results.

Additional Paid-In Capital

The Company's additional paid-in capital ("APIC") consists of stockholder contributions that are in excess of par value of common stock. Included in APIC are amounts related to the exercise of stock options, share-based compensation and shares held in escrow.

In September 2010, the Company acquired certain assets of Provident Group ("Provident"). The purchase price for the assets and services of the sellers was \$5.0 million. Subsequent to closing, the individual sellers placed the entire purchase price into an escrow account and the funds were used to purchase outstanding shares of the Company on the open market. There were 214,325 shares purchased and placed into escrow as a result of this agreement. The entire purchase price was recorded as a reduction in additional paid in capital as shares held in escrow for business combinations. The shares held in escrow for business combinations were to be released to the individual sellers, over a five year period from the date of closing based on net profits, in accordance with the provisions of the acquisition agreement. At September 30, 2015, the end of the five year period, the terms of the agreement were not met and 204,271 shares were forfeited to the Company and recorded as treasury stock. In accordance with the acquisition agreement, there were no shares earned or released during the year ended September 30, 2015, while 10,054 shares were earned and subsequently released to the sellers prior to fiscal 2015.

Revenue Recognition

Sales of physical commodities revenue are recognized when persuasive evidence of an arrangement exists, delivery has occurred, the fee is fixed or determinable, and collectability is reasonably assured. The Company reports its physical commodities revenues, except as described below, on a gross basis, with the corresponding cost of sales shown separately, in accordance with the guidelines provided in the Revenue Recognition Topic of the ASC.

Management has historically assessed the performance of the physical commodities businesses on an operating revenue basis, and continues to do so.

INTL FCStone Ltd precious metals sales and cost of sales are presented on a net basis and included as a component of 'trading gains, net' in the consolidated income statements, in accordance with U.S GAAP accounting requirements for broker-dealers. Precious metals sales and cost of sales for subsidiaries that are not broker-dealers continue to be recorded on a gross basis.

Trading gains, net include brokerage fees and margins generated from OTC derivative trades executed with customers and other counterparties and are recognized when trades are executed. Trading gains, net also include activities where the Company acts as principal in the purchase and sale of individual securities, currencies, commodities or derivative instruments with customers. These transactions may be offset simultaneously with another customer or counterparty, offset with similar but not identical positions on an exchange, made from inventory, or may be aggregated with other purchases to provide liquidity intraday, for a number of days, or in some cases, particularly the base metals business, even longer periods (during which fair value may fluctuate). In addition, trading gains, net includes activities from the Company's operations of a proprietary foreign exchange desk which arbitrages the futures and cash markets (see additional discussion in the Financial Instruments and Derivatives policy note for revenue recognition on proprietary trading activities). Net dealer inventory and investment gains are recognized on a trade-date basis and include realized gains or losses and changes in unrealized gains or losses on investments at fair value. Dividend income and dividend expense, on short equity positions, are recognized net, in 'trading gain, net' on the ex-dividend date.

Commissions on various securities transactions and futures and options on futures contracts are recorded on a trade-date basis. Commissions on futures contracts are recognized on a half-turn basis in two equal parts. The first half is recognized when the contract is opened and the second half is recognized when the transaction is closed. Commissions on options on futures contracts are generally recognized on a half-turn basis, except that full commissions are recognized on options expected to expire without being exercised or offset. Commissions and fees are charged at various rates based on the type of account, the products traded, and the method of trade. Clearing and transaction fees are charged to customers on a per exchange contract basis based on the trade date. Such fees are for clearing customers' exchange trades and include fees charged to the Company by the various futures exchanges. See discussion of transaction-based clearing expenses below.

Under clearing agreements, we clear trades for unaffiliated correspondent brokers and retain a portion of commissions as a fee for our services. Correspondent clearing revenues are recorded net of commissions remitted. Commissions are also reported net of soft dollar rebates.

Consulting, management, and account fees include risk management consulting fees which are billed and recognized as revenue on a monthly basis when risk management services are provided. Such agreements are generally for one year periods, but are cancelable by either party upon providing thirty days written notice to the other party and the amounts are not variable based on customer trading activities. Asset management fees are recognized as they are earned based on fees due at each period-end date. These include performance fees based on the amount that is due under the formula for exceeding performance targets as of the period-end date. Fee income for structuring and arrangement of debt transactions and management and investment advisory income is recorded when the services related to the underlying transactions are provided and success fees are recorded when complete, as determined under the terms of the assignment or engagement.

Consulting, management, and account fees also includes various charges related to clearing agreements with unaffiliated introducing broker dealers such as transaction fees, annual account fees, service charges, servicing fees, platform fees, fees generated in lieu of interest income from a multi-bank sweep program with unaffiliated banks, money market processing and distribution fees, and other correspondent clearing fees. The annual account fees such as IRA fees and distribution fees are recognized as earned over the term of the contract. The transaction fees are earned and collected from clients as trades are executed. Servicing fees such as omnibus fees are paid to us for marketing and administrative services and are recognized as earned.

Interest income, generated primarily from investments and customer inventory financing, is recognized on an accrual basis. Interest from investments is generated from securities purchased using customer funds deposited with the Company to satisfy margin requirements, net of interest returned to customers, and from securities acquired through internally-generated company funds. Interest also includes unrealized gains and losses on securities owned and those deposited with other parties.

Revenue generally is recognized net of any taxes collected from customers and subsequently remitted to governmental authorities.

Cost of Sales of Physical Commodities

Cost of sales of physical commodities include finished commodity or raw material and processing costs along with operating costs relating to the receipt, storage and delivery of the physical commodities. Cost of sales of physical commodities also includes changes in the fair value of agricultural commodity inventories held for sale, and related forward purchase and sale contracts and exchange-traded futures and options contracts.

Interest Income and Expense

Interest income and interest expense, generated primarily through investments, is recognized on an accrual basis. Interest from investments is generated from securities purchased using customer funds deposited with the Company to satisfy margin requirements and from proprietary securities acquired through internally generated funds.

Compensation and Benefits

Compensation and benefits consists primarily of salaries, incentive compensation, variable compensation, including commissions, related payroll taxes and employee benefits. The Company classifies employees as either risk management consultants / traders, operational or administrative personnel, which includes the executive officers. Variable compensation paid to risk management consultants and traders generally represents a fixed percentage of revenues generated, and in some cases, revenues produced less direct costs and an overhead allocation. The Company accrues commission expense on a trade date basis

Share-Based Compensation

The Company accounts for share-based compensation in accordance with the guidance of the Compensation-Stock Compensation Topic of the ASC. The cost of employee services received in exchange for a share-based award is generally measured based on the grant-date fair value of the award. Share-based employee awards that require future service are amortized over the relevant service period. Expected forfeitures are included in determining share-based employee compensation expense. For option awards granted, compensation cost is recognized on a straight-line basis over the vesting period for the entire award.

Transaction-Based Clearing Expenses

Clearing fees and related expenses include primarily variable expenses for clearing and settlement services, including fees the Company pays to executing brokers, exchanges, clearing organizations and banks. These fees are based on transaction volume, and recorded as expense on the trade date. Clearing fees are passed on to customers and are presented gross in the consolidated statements of income under the Revenue Recognition Topic of the ASC, as the Company acts as a principal for these transactions.

Introducing Broker Commissions

Introducing broker commissions include commissions paid to non-employee third parties that have introduced customers to the Company. Introducing brokers are individuals or organizations that maintain relationships with customers and accept futures and options orders from those customers. The Company directly provides all account, transaction and margining services to introducing brokers, including accepting money, securities and property from the customers. The commissions are determined and settled monthly.

Income Taxes

Income tax expense includes U.S. federal, state and local and foreign income taxes. Certain items of income and expense are not reported in tax returns and financial statements in the same year. The objectives of accounting for income taxes are to recognize the amount of taxes payable or refundable for the current year. The Company utilizes the asset and liability method to provide income taxes on all transactions recorded in the consolidated financial statements. This method requires that income taxes reflect the expected future tax consequences of temporary differences between the carrying amounts of assets or liabilities for book and tax purposes. Accordingly, a deferred tax asset or liability for each temporary difference is determined based on the tax rates that the Company expects to be in effect when the underlying items of income and expense are realized. Judgment is required in assessing the future tax consequences of events that have been recognized in the Company's financial statements or tax returns, including the repatriation of undistributed earnings of foreign subsidiaries. See Note 18 for further information on the Company's income taxes.

Comprehensive Income

Comprehensive income consists of net income and other gains and losses affecting stockholders' equity that, under U.S. GAAP, are excluded from net income. Other comprehensive income (loss) includes net actuarial losses from defined benefit pension plans and gains and losses on foreign currency translations.

Preferred Stock

The Company is authorized to issue one million shares of preferred stock, par value of \$0.01 per share, in one or more classes or series to be established by the Company's board of directors. As of September 30, 2017 and 2016, no preferred shares were outstanding and the Company's board of directors had not yet established any class or series of shares.

Accounting Standards Adopted

In April 2015, the FASB issued Accounting Standards Update ("ASU") No. 2015-03, Interest – Imputation of Interest (Subtopic 835-30). ASU 2015-03 requires that debt issuance costs related to a recognized debt liability be presented in the balance sheet as a direct deduction from the carrying amount of that debt liability. In June 2015, the FASB issued ASU 2015-15 as an amendment to this guidance to address the absence of authoritative guidance for debt issuance costs related to line-of-credit arrangements. The SEC staff stated that they would not object to an entity deferring and presenting debt issuance costs as an asset and subsequently amortizing the deferred debt issuance costs ratably over the term of the line-of-credit arrangement, regardless of whether there are any outstanding borrowings on the line-of-credit arrangement. ASU 2015-03 required retrospective application to all prior periods presented in the consolidated financial statements. This new guidance was effective for the Company in the first quarter of 2017. As a result of adopting this standard on October 1, 2016, deferred financing costs of \$1.0 million as of September 30, 2016, previously reported within other assets, were reclassified to senior unsecured notes in the consolidated balance sheet. As of September 30, 2017, there were no deferred financing costs as the senior unsecured notes were redeemed during the year ended September 30, 2017, as discussed in Note 10.

In January 2017, the FASB issued ASU 2017-01, Business Combinations - Clarifying the Definition of a Business, which clarifies the definition of a business for determining whether transactions should be accounted for as acquisitions (or disposals) of assets or businesses. The Company early adopted this guidance effective October 1, 2016, and applied the guidance in determining whether the acquisition discussed in Note 18 is the acquisition of an asset or of a business.

Note 2 - Bad Debt on Physical Coal

During the fourth quarter of fiscal 2017, the Company recorded a charge to earnings of \$47.0 million, to record an allowance for doubtful accounts related to a bad debt incurred in the physical coal business, conducted solely in the Company's Singapore subsidiary, INTL Asia Pte. Ltd., with a coal supplier. Components of the bad debt on physical coal include allowances on amounts due to the Company from the supplier related to: coal paid for but not delivered to customers; reimbursement of demurrage claims, dead freight and other charges paid by INTL Asia Pte. Ltd. to its customers; reimbursement due for deficiencies in the quality of coal delivered to customers; and losses incurred related to the cancellation of open sales contracts.

The Company purchased coal delivered onto barges and paid 80% of the value against bills of lading and purchase invoices, with the remaining 20% payable following inspection upon delivery to customers' vessels. The Company took title of the coal when it was loaded onto barges and maintained title until it was offloaded onto customers' vessels. The logistics related to the delivery of coal to the customers' vessels was out-sourced to the Company's coal supplier, and the Company determined that certain purchased coal was not delivered to the customers' vessels during the fourth quarter ended September 30, 2017. Furthermore, the Company determined that the supplier was unable to deliver such purchased coal to its customers. Demurrage claims, dead freight, and other penalty charges paid by INTL Asia Pte. Ltd. to its customers were due to be reimbursed by the supplier based on transaction agreements with the supplier. Subsequent to the end of the fourth quarter ended September 30, 2017, the Company determined the supplier was unable to make this reimbursement.

The Company has received an acknowledgment of debt and a note from the supplier in its first quarter ending December 31, 2017. However, there is substantial uncertainty as to whether the supplier will be able to meet its financial obligations to the Company and as to the timing of any recovery. The bad debt on physical coal is presented separately as a component of income from operations in the consolidated income statements.

As of September 30, 2017, the physical coal business is part of our Physical Commodities segment and conducted solely in INTL Asia Pte. Ltd. Subsequent to September 30, 2017, the Company ceased and exited the physical coal business. All remaining open sales contracts have been canceled. During the first quarter ending December 31, 2017, the Company expects to record additional bad debt expense of \$1.0 million related to reimbursement due the Company from the supplier for demurrage and other charges related to contracts with delivery dates subsequent to September 30, 2017.

The Company has considered the impact of the exit of the physical coal business on the Company's financial position, future operating results and liquidity, and believes the exit will not have a material negative impact to the consolidated financial statements, expected cash flows or liquidity of the Company. The physical coal business had not contributed significantly to income from operations. The Company has no long-lived or intangible assets related to the physical coal business, and accordingly has recorded no impairment charges. The Company believes any additional exit costs will not be material to the consolidated financial statements.

Note 3 - Earnings per Share

The Company presents basic and diluted earnings per share ("EPS") using the two-class method which requires all outstanding unvested share-based payment awards that contain rights to non-forfeitable dividends and therefore participate in undistributed earnings with common stockholders be included in computing earnings per share. Under the two-class method, net earnings are reduced by the amount of dividends declared in the period for each class of common stock and participating security. The remaining undistributed earnings are then allocated to common stock and participating securities, based on their respective rights to receive dividends. Restricted stock awards granted to certain employees and directors contain non-forfeitable rights to dividends at the same rate as common stock, and are considered participating securities. Basic EPS has been computed by dividing net income by the weighted-average number of common shares outstanding.

The following is a reconciliation of the numerator and denominator of the diluted net income per share computations for the periods presented below.

	Year Ended September 30,								
(in millions, except share amounts)		2017		2016		2015			
Numerator:									
Net income	\$	6.4	\$	54.7	\$	55.7			
Less: Allocation to participating securities		(0.1)		(1.0)		(1.3)			
Net income allocated to common stockholders	\$	6.3	\$	53.7	\$	54.4			
Denominator:									
Weighted average number of:									
Common shares outstanding		18,395,987		18,410,561		18,525,374			
Dilutive potential common shares outstanding:									
Share-based awards		291,367		214,811		406,861			
Diluted shares outstanding		18,687,354		18,625,372		18,932,235			

The dilutive effect of share-based awards is reflected in diluted net income per share by application of the treasury stock method, which includes consideration of unamortized share-based compensation expense.

Options to purchase 230,135, 910,060 and 997,459 shares of common stock for fiscal years ended September 30, 2017, 2016, and 2015, respectively, were excluded from the calculation of diluted earnings per share because they would have been anti-dilutive.

Note 4 - Assets and Liabilities, at Fair Value

Fair value is defined by U.S. GAAP as the exchange price that would be received for an asset or paid to transfer a liability (an exit price) in the principal or most advantageous market for the asset or liability in an orderly transaction between willing market participants on the measurement date.

Fair value is a market-based measure considered from the perspective of a market participant rather than an entity-specific measure. Therefore, even when market assumptions are not readily available, the Company is required to develop a set of assumptions that reflect those that market participants would use in pricing the asset or liability at the measurement date. The Company uses prices and inputs that are current as of the measurement date, including periods of market dislocation. In periods of market dislocation, the observability of prices and inputs may be reduced for many securities. This condition could cause a security to be reclassified to a lower level within the fair value hierarchy.

The Company has designed independent price verification controls and periodically performs such controls to ensure the reasonableness of such values.

In accordance with FASB ASC 820, *Fair Value Measurement*, the Company groups its assets and liabilities measured at fair value in three levels based on the markets in which the assets and liabilities are traded and the reliability of the assumptions used to determine fair value. These levels are:

Level 1 - Valuation is based upon unadjusted quoted prices in active markets that are accessible at the measurement date for identical, unrestricted assets or liabilities. Level 1 consists of financial assets and liabilities whose fair values are estimated using quoted market prices.

Level 2 - Valuation is based upon quoted prices for identical or similar assets or liabilities in markets that are less active, that is, markets in which there are few transactions for the asset or liability that are observable for substantially the full term. Included in Level 2 are those financial assets and liabilities for which fair values are estimated using models or other valuation methodologies. These models are primarily industry-standard models that consider various observable inputs, including time value, yield curve, volatility factors, observable current market and contractual prices for the underlying financial instruments, as well as other relevant economic measures.

Level 3 - Valuation is generated from prices or valuation techniques that require inputs that are both significant to the fair value measurement and unobservable (i.e., supported by little or no market activity). Level 3 comprises financial assets and liabilities whose fair value is estimated based on internally developed models or methodologies utilizing significant inputs that are not readily observable from objective sources.

Financial and nonfinancial assets and liabilities are classified in their entirety based on the lowest level of input that is significant to the fair value measurement. The hierarchy gives the highest priority to unadjusted quoted prices in active markets for identical assets or liabilities (Level 1 measurements) and the lowest priority to unobservable inputs (Level 3 measurements).

A market is active if there are sufficient transactions on an ongoing basis to provide current pricing information for the asset or liability, pricing information is released publicly, and price quotations do not vary substantially either over time or among market makers. Observable inputs reflect the assumptions market participants would use in pricing the asset or liability developed based on market data obtained from sources independent of the reporting entity.

The guidance requires the Company to consider counterparty credit risk of all parties of outstanding derivative instruments that would be considered by a market participant in the transfer or settlement of such contracts (exit price). The Company's exposure to credit risk on derivative financial instruments relates to the portfolio of OTC derivative contracts as all exchange-traded contracts held can be settled on an active market with a credit guarantee by the respective exchange. The Company requires each counterparty to deposit margin collateral for all OTC instruments and is also required to deposit margin collateral with counterparties. The Company has assessed the nature of these deposits and used its discretion to adjust each based on the underlying credit considerations for the counterparty and determined that the collateral deposits minimize the exposure to counterparty credit risk in the evaluation of the fair value of OTC instruments as determined by a market participant.

Fair value of financial and nonfinancial assets and liabilities that are carried on the Consolidated Balance Sheets at fair value on a recurring basis

Cash and cash equivalents reported at fair value on a recurring basis includes money market funds, which are valued at period-end at the net asset value provided by the fund's administrator, and certificates of deposit, which are stated at cost plus accrued interest, which approximates fair value.

Cash, securities and other assets segregated under federal and other regulations reported at fair value on a recurring basis include the value of pledged investments, primarily U.S. Treasury obligations and commodities warehouse receipts.

Deposits with and receivables from broker-dealers, clearing organizations and counterparties and payable to customers and broker-dealers, clearing organizations and counterparties include the value of money market funds and other pledged investments, primarily U.S. Treasury obligations and foreign government obligations. These balances also include the fair value of exchange-traded options on futures and exchange-cleared OTC swaps and options determined by quoted prices on the applicable exchange.

Financial instruments owned and sold, not yet purchased include the value of common and preferred stock, American Depository Receipts ("ADRs"), and Global Depository Receipts ("GDRs"), exchangeable foreign ordinary equities, ADRs, and GDRs, corporate and municipal debt obligations, U.S. Treasury obligations, U.S. government agency obligations, foreign government obligations, agency mortgage-backed obligations, asset-backed obligations, derivative financial instruments, commodities warehouse receipts, exchange firm common stock, and mutual funds and investments in managed funds. The fair value of exchange firm common stock is determined by quoted market prices, and the fair value of exchange memberships is determined by recent sale transactions.

Physical commodities inventory includes precious metals that are a part of the trading activities of a regulated broker-dealer subsidiary and is recorded at fair value using spot prices. Physical commodities inventory also includes agricultural and energy commodities that are a part of the trading activities of a non-broker dealer subsidiary and are also recorded at net realizable value using spot prices.

Cash equivalents, securities, commodities warehouse receipts, physical commodities inventory, derivative financial instruments and contingent liabilities are carried at fair value, on a recurring basis, and are classified and disclosed into three levels in the fair value hierarchy.

The following section describes the valuation methodologies used by the Company to measure classes of financial instruments at fair value and specifies the level within the fair value hierarchy where various financial instruments are classified.

The Company uses quoted prices in active markets, where available, and classifies such instruments within Level 1 of the fair value hierarchy. Examples include U.S. Treasury obligations, commodities warehouse receipts, some common and preferred stock, ADRs, and GDRs, some exchangeable foreign ordinary equities, ADRs, and GDRs, some corporate and municipal obligations, physical precious metals, agricultural, and energy commodities, equity investments in exchange firms, mutual funds, as well as futures and options on futures contracts traded on national exchanges. The fair value of exchange memberships is determined by recent sale transactions and is included within Level 1.

When instruments are traded in secondary markets and observable prices are not available for substantially the full term, the Company generally relies on internal valuation techniques or prices obtained from third-party pricing services or brokers or a combination thereof, and accordingly, classified these instruments as Level 2. Examples include U.S. government agency obligations, agency-mortgage backed obligations, asset-backed obligations, foreign government obligations, some common and preferred stock, ADRs, and GDRs, certain exchangeable foreign ordinary equities, ADRs, and GDRs, OTC commodity and foreign exchange forwards, swaps, and options, OTC firm purchase and sale commitments related to precious metals commodities, and OTC firm purchase and sale commitments related to the Company's agricultural and energy commodities.

Derivatives without a quoted price in an active market and derivatives executed OTC are valued using internal valuation techniques, including pricing models which utilize significant inputs observable to market participants. The valuation techniques and inputs depend on the type of derivative and the nature of the underlying instrument. The key inputs depend upon the type of derivative and the nature of the underlying instrument and include interest yield curves, foreign exchange rates, commodity prices, volatilities and correlation. These derivative instruments are included within Level 2 of the fair value hierarchy.

With the exception of certain derivative instruments, financial instruments owned and sold are primarily valued using third party pricing sources. Third party vendors compile prices from various sources and often apply matrix pricing for similar securities when no prices are observable. The Company reviews the pricing methodologies provided by the various vendors in order to determine if observable market information is being used, versus unobservable inputs. When evaluating the propriety of an internal trader price compared with vendor prices, considerations include the range and quality of vendor prices. Trader or broker prices are used to ensure the reasonableness of a vendor price; however valuing financial instruments involves judgments acquired from knowledge of a particular market. If a trader asserts that a vendor or market price is not reflective of market value, justification for using the trader price, including recent sales activity where possible, must be provided to and approved by the appropriate levels of management. Financial instruments owned and sold that are valued using third party pricing sources are included within either Level 1 or Level 2 of the fair value hierarchy based upon the observability of the inputs used and the level of activity in the market.

Level 3 comprises financial assets and liabilities whose fair value is estimated based on internally developed models or methodologies utilizing significant inputs that are not readily observable from objective sources. Included in Level 3 are some common stock and ADRs, some corporate and municipal obligations, and contingent liabilities. Level 3 assets and liabilities are valued using an income approach based upon management developed discounted cash flow projections, which are an unobservable input.

The fair value estimates presented herein are based on pertinent information available to management as of September 30, 2017 and 2016. Although management is not aware of any factors that would significantly affect the estimated fair value amounts, such amounts have not been comprehensively revalued for purposes of these financial statements since that date and current estimates of fair value may differ significantly from the amounts presented bergin

The following tables set forth the Company's financial and nonfinancial assets and liabilities accounted for at fair value, on a recurring basis, as of September 30, 2017 and September 30, 2016 by level in the fair value hierarchy. There were no assets or liabilities that were measured at fair value on a nonrecurring basis as of September 30, 2017 and 2016.

	September 30, 2017									
(in millions)		Level 1		Level 2		Level 3		Netting (1)		Total
Assets:										
Certificate of deposits		3.8		_		_		_		3.8
Unrestricted cash equivalents - certificates of deposits	\$	3.8	\$	_	\$	_	\$		\$	3.8
Commodities warehouse receipts		21.0		_		_			-	21.0
U.S. Treasury obligations		33.5		_		_		_		33.5
Securities and other assets segregated under federal and other regulations		54.5		_						54.5
U.S. Treasury obligations		244.7		_		_				244.7
"To be announced" (TBA) and forward settling securities		_		8.8		_		_		8.8
Foreign government obligations		_		6.4		_		_		6.4
Derivatives		2,608.6		289.1		_		(2,952.9)		(55.2
Deposits with and receivables from broker-dealers, clearing organizations and counterparties		2,853.3	-	304.3		_		(2,952.9)		204.7
Common and preferred stock, ADRs, and GDRs		31.2	_	3.4	_	0.1	_		_	34.7
Exchangeable foreign ordinary equities, ADRs, and GDRs		9.2		1.2		_		_		10.4
Corporate and municipal bonds		28.2		0.9		_		_		29.1
U.S. Treasury obligations		60.0		_		_		_		60.0
U.S. government agency obligations		_		368.9		_		_		368.9
Foreign government obligations		_		10.2		_		_		10.2
Agency mortgage-backed obligations		_		920.9		_		_		920.9
Asset-backed obligations		_		47.3		_		_		47.3
Derivatives		1.3		1,413.4		_		(1,252.6)		162.1
Commodities leases		_		174.1		_		(138.7)		35.4
Commodities warehouse receipts		38.5		_		_				38.5
Exchange firm common stock		8.3		_		_		_		8.3
Mutual funds and other		6.0		_		_		_		6.0
Financial instruments owned	-	182.7		2,940.3		0.1		(1,391.3)		1,731.8
Physical commodities inventory		73.2								73.2
Total assets at fair value	\$	3,167.5	\$	3,244.6	\$	0.1	\$	(4,344.2)	\$	2,068.0
Liabilities:	<u> </u>	-,	Ė	-,	_		÷	()-	<u> </u>	,,,,,,,,,,,,,,,,,,,,,,,,,,,,,,,,,,,,,,,
Accounts payable and other accrued liabilities - contingent liabilities	\$		\$		\$	1.0	\$		\$	1.0
TBA and forward settling securities	Ψ		Ψ	4.9	Ψ	1.0	Ψ	(0.1)	Ψ	4.8
Derivatives		2,476.2		292.8				(2,769.0)		4.0
Payables to broker-dealers, clearing organizations and counterparties	_	2,476.2		297.7			_	(2,769.1)	_	4.8
Common and preferred stock, ADRs, and GDRs		33.7		0.7				(2,703.1)		34.4
Exchangeable foreign ordinary equities, ADRs, and GDRs		10.3		0.7		_		_		10.5
Corporate and municipal bonds		0.3		— —						0.3
U.S. Treasury obligations		285.9		_				_		285.9
U.S government agency obligations		203.3		27.9		_				27.9
Agency mortgage-backed obligations		_		0.1						0.1
Derivatives				1,427.2		_		(1,110.2)		317.0
Commodities leases						-				
Financial instruments sold, not yet purchased		330.2		191.1		<u> </u>		(149.6)		41.5 717.6
Total liabilities at fair value	\$	2,806.4	\$	1,647.2 1,944.9	\$	1.0	\$	(1,259.8) (4,028.9)	\$	717.6 723.4

⁽¹⁾ Represents cash collateral and the impact of netting across the levels of the fair value hierarchy. Netting among positions classified within the same level are included in that level.

Total liabilities at fair value

	September 30, 2016									
(in millions)		Level 1		Level 2		Level 3		Netting ⁽¹⁾		Total
Assets:										
Unrestricted cash equivalents - certificates of deposits	\$	7.1	\$	_	\$	_	\$	_	\$	7.1
Commodities warehouse receipts		23.3		_						23.3
U.S. government obligations		_		595.5		_		_		595.5
Securities and other assets segregated under federal and other regulations		23.3		595.5						618.8
Money market funds		512.7								512.7
U.S. government obligations		_		472.1		_		_		472.1
TBA and forward settling securities		_		0.3		_		_		0.3
Derivatives		2,149.9		8.0		_		(2,289.7)		(131.8)
Deposits and receivables from broker-dealers, clearing organizations and counterparties		2,662.6		480.4				(2,289.7)		853.3
Common and preferred stock, ADRs, and GDRs		34.6		1.7		0.2				36.5
Exchangeable foreign ordinary equities, ADRs, and GDRs		25.2		0.5		_		_		25.7
Corporate and municipal bonds		36.9		0.9		3.0		_		40.8
U.S. government obligations		_		514.9		_		_		514.9
Foreign government obligations		_		14.6		_		_		14.6
Mortgage-backed securities		_		747.5		_		_		747.5
Derivatives		206.9		1,350.8		_		(1,363.8)		193.9
Commodities leases		_		137.2		_		(129.1)		8.1
Commodities warehouse receipts		8.9		_		_				8.9
Exchange firm common stock		6.4		_		_		_		6.4
Mutual funds and other		8.8		_		_		_		8.8
Financial instruments owned		327.7		2,768.1		3.2		(1,492.9)	-	1,606.1
Physical commodities inventory		71.2		_		_		_		71.2
Total assets at fair value	\$	3,091.9	\$	3,844.0	\$	3.2	\$	(3,782.6)	\$	3,156.5
Liabilities:										
Accounts payable and other accrued liabilities - contingent liabilities	\$	_	\$	_	\$	0.8	\$	_	\$	0.8
TBA and forward settling securities		_	_	2.6	<u> </u>		Ť	0.9	<u> </u>	3.5
Derivatives		1,961.7		97.5		_		(2,059.2)		_
Payable to broker-dealers, clearing organizations and counterparties - derivatives		1,961.7	_	100.1				(2,058.3)	-	3.5
Common and preferred stock, ADRs, and GDRs		23.5		0.4						23.9
Exchangeable foreign ordinary equities, ADRs, and GDRs		25.3		0.5		_		_		25.8
Corporate and municipal bonds		6.9		_		_		_		6.9
U.S. government obligations				509.8		_		_		509.8
Foreign government obligations								_		
Mortgage-backed securities		_		_		_		_		_
Derivatives		199.4		1,319.3				(1,307.8)		210.9
Commodities leases				207.8		_		(145.7)		62.1
Financial instruments sold, not yet purchased		255.1		2,037.8				(1,453.5)		839.4
		-JJ,1		2,007.0		·		(±,-100.0)		333.4

⁽¹⁾ Represents cash collateral and the impact of netting across the levels of the fair value hierarchy. Netting among positions classified within the same level are included in that level.

Realized and unrealized gains and losses are included in 'trading gains, net' and 'cost of sales of physical commodities' in the consolidated income statements.

2,216.8

2,137.9

0.8 \$

(3,511.8)

843.7

Information on Level 3 Financial Assets and Liabilities

The Company's financial assets at fair value classified within level 3 of the fair value hierarchy as of September 30, 2017 and 2016 are summarized below:

(in millions)	Septe	mber 30, 2017	Sep	tember 30, 2016
Total level 3 assets	\$	0.1	\$	3.2
Level 3 assets for which the Company bears economic exposure	\$	0.1	\$	3.2
Total assets	\$	6,243.4	\$	5,950.3
Total financial assets at fair value	\$	2,068.0	\$	3,156.5
Total level 3 assets as a percentage of total assets		%		0.1%
Level 3 assets for which the Company bears economic exposure as a percentage of total assets		%		0.1%
Total level 3 assets as a percentage of total financial assets at fair value		—%		0.1%

The following tables set forth a summary of changes in the fair value of the Company's Level 3 financial assets and liabilities during the fiscal years ended September 30, 2017 and 2016, including a summary of unrealized gains (losses) during the fiscal year ended on the Company's Level 3 financial assets and liabilities still held as of September 30, 2017.

Level 3 Financial	Assets	and Financial	Liabilities
For the Year	Ended	September 30	2017

	For the Year Ended September 30, 2017											
(in millions)	alances at ginning of period	of (losses) during gains (losses) Purchases/		or		Transfers in or (out) of Level 3		Balances at nd of period				
Assets:												
Common and preferred stock and ADRs	\$ 0.2	\$	_	\$	(0.1)	\$	_	\$	_	\$	_	\$ 0.1
Corporate and municipal bonds	3.0		_		_		_		(3.0)		_	_
	\$ 3.2	\$	_	\$	(0.1)	\$		\$	(3.0)	\$		\$ 0.1
				-								
(in millions)	alances at ginning of period	(losse	ized gains es) during eriod	g	emeasurement gains (losses) uring period	A	cquisitions	Se	ettlements	or	ansfers in (out) of Level 3	Balances at nd of period
Liabilities:												
Contingent liabilities	\$ 0.8	\$	_	\$	0.2	\$		\$		\$		\$ 1.0

Level 3 Financial Assets and Financial Liabilities For the Year Ended September 30, 2016

(in millions)	beg	inning of eriod		losses) during period	 gains (losses) during period	 Purchases/ issuances	!	Settlements		or (out) of Level 3	Balances at end of period
Assets:											
Common and preferred stock and ADRs	\$	0.5	\$	_	\$ (0.3)	\$ _	\$	_	\$	_	\$ 0.2
Corporate and municipal bonds		3.2		_	(0.2)	_		_		_	3.0
	\$	3.7	\$	_	\$ (0.5)	\$ _	\$	_	\$	_	\$ 3.2
	Bal	ances at	F	Realized gains	Remeasurement				7	ransfers in	

(in millions)	begin	nces at ming of riod	Realized gains losses) during period	Remeasurement gains (losses) during period	Acquisitions Settlements		Settlements	Transfers in or (out) of Level 3	Balances at end of period	
Liabilities:										
Contingent liabilities	\$	3.3	\$ _	\$ 0.4	\$	_	\$	(2.9)	\$ _	\$ 0.8

The Company had debentures issued by a single asset owning company of Suriwongse Hotel located in Chiang Mai, Thailand. As of September 30, 2016, the Company's investment in the hotel was \$3.0 million, and was included within the corporate and municipal bonds classification in the Level 3 financial assets and financial liabilities table. The Company classified its investment in the hotel within Level 3 of the fair value hierarchy because the fair value was determined using significant

unobservable inputs, which included projected cash flows. These cash flows were discounted employing present value techniques. In December 2016, the Company sold the debentures and collected an amount approximating their carrying value.

The Company is required to make additional future cash payments based on certain financial performance measures of its acquired businesses. The Company is required to remeasure the fair value of the cash earnout arrangements on a recurring basis The Company has classified its liabilities for the contingent earnout arrangements within Level 3 of the fair value hierarchy because the fair value is determined using significant unobservable inputs, which include projected cash flows. The estimated fair value of the contingent purchase consideration is based upon management-developed forecasts, a Level 3 input in the fair value hierarchy. These cash flows are discounted employing present value techniques in arriving at fair value. The discount rate was developed using market participant company data and there have been no significant changes in the discount rate environment. From the dates of acquisition to September 30, 2017, certain acquisitions have had changes in the estimates of undiscounted cash flows, based on actual performances fluctuating from estimates. During the fiscal years ended September 30, 2017 and 2016, the fair value of the contingent consideration increased \$0.2 million and \$0.4 million, respectively, with the corresponding expense classified as 'other' in the consolidated income statements.

The value of an exchange-traded derivative contract is equal to the unrealized gain or loss on the contract determined by marking the contract to the current settlement price for a like contract on the valuation date of the contract. A settlement price may not be used if the market makes a limit move with respect to a particular derivative contract or if the securities underlying the contract experience significant price fluctuations after the determination of the settlement price. When a settlement price cannot be used, derivative contracts will be valued at their fair value as determined in good faith pursuant to procedures adopted by management of the Company.

The Company has classified equity investments in exchange firms' common stock not pledged for clearing purposes as trading securities. The investments are recorded at fair value, with unrealized gains and losses recorded, net of taxes, included in earnings. As of September 30, 2017, the cost and fair value of the equity investments in exchange firms is \$3.9 million and \$8.3 million, respectively. As of September 30, 2016, the cost and fair value of the equity investments in exchange firms was \$3.7 million and \$6.4 million, respectively.

Additional disclosures about the fair value of financial instruments that are not carried on the Consolidated Balance Sheets at fair value

Many, but not all, of the financial instruments that the Company holds are recorded at fair value in the Consolidated Balance Sheets. The following represents financial instruments in which the ending balance at September 30, 2017 and 2016 was not carried at fair value in accordance with U.S. GAAP on our Consolidated Balance Sheets:

Short-term financial instruments: The carrying value of short-term financial instruments, including cash and cash equivalents, cash segregated under federal and other regulations, securities purchased under agreements to re-sell and securities sold under agreements to re-purchase, and securities borrowed and loaned are recorded at amounts that approximate the fair value of these instruments due to their short-term nature and level of collateralization. These financial instruments generally expose us to limited credit risk and have no stated maturities or have short-term maturities and carry interest rates that approximate market rates. Under the fair value hierarchy, cash and cash equivalents and cash segregated under federal and other regulations are classified as Level 1. Securities purchased under agreements to re-sell and securities sold under agreements to re-purchase, and securities borrowed and loaned are classified as Level 2 under the fair value hierarchy as they are generally overnight and are collateralized by common stock, U.S. Treasury obligations, U.S. government agency obligations, agency mortgage-backed obligations, and asset-backed obligations.

Receivables and other assets: Receivables from broker-dealers, clearing organizations, and counterparties, receivables from customers, net, notes receivables, net and certain other assets are recorded at amounts that approximate fair value due to their short-term nature and are classified as Level 2 under the fair value hierarchy.

Payables: Payables to customers and payables to brokers-dealers, clearing organizations, and counterparties are recorded at amounts that approximate fair value due to their short-term nature and are classified as Level 2 under the fair value hierarchy.

Lender under loans: Payables to lenders under loans carry variable rates of interest and thus approximate fair value and are classified as Level 2 under the fair value hierarchy.

Senior unsecured notes: The fair value of the Company's senior unsecured notes was estimated to be \$46.2 million (carrying value of \$45.5 million) as of September 30, 2016 based on the transaction price at public exchanges for the same issue and is classified as Level 1 under the fair value hierarchy. The senior secured notes were redeemed during the year ended September 30, 2017, as discussed further in Note 11.

Note 5 - Financial Instruments with Off-Balance Sheet Risk and Concentrations of Credit Risk

The Company is party to certain financial instruments with off-balance sheet risk in the normal course of its business. The Company has sold financial instruments that it does not currently own and will therefore be obliged to purchase such financial instruments at a future date. The Company has recorded these obligations in the consolidated financial statements as of September 30, 2017 at the fair values of the related financial instruments. The Company will incur losses if the fair value of the underlying financial instruments increases subsequent to September 30, 2017. The total of \$717.6 million as of September 30, 2017 includes \$317.0 million for derivative contracts, which represent a liability to the Company based on their fair values as of September 30, 2017.

Derivatives

The Company utilizes derivative products in its trading capacity as a dealer in order to satisfy customer needs and mitigate risk. The Company manages risks from both derivatives and non-derivative cash instruments on a consolidated basis. The risks of derivatives should not be viewed in isolation, but in aggregate with the Company's other trading activities. The Company's derivative positions are included in the consolidating balance sheets in 'deposits with and receivables from broker-dealers, clearing organizations, and counterparties', 'financial instruments owned and sold, not yet purchased, at fair value' and 'payables to broker-dealers, clearing organizations and counterparties'.

The Company employs an interest rate risk management strategy using derivative financial instruments in the form of interest rate swaps as well as outright purchases of medium-term U.S. Treasury notes to manage a portion of the aggregate interest rate position. The Company's objective when using interest rate swaps under the strategy, is to invest certain amounts of customer deposits in high quality, short-term investments and swap the resulting variable interest earnings into medium-term interest earnings. When used, the risk mitigation of these interest rate swaps are not within the documented hedging designation requirements of the Derivatives and Hedging Topic of the ASC, and as a result are recorded at fair value, with changes in the fair value of the interest rate swaps recorded within 'trading gains, net' in the consolidated income statements. At September 30, 2016, the Company had \$375 million in notional principal of interest rate swaps outstanding with a weighted-average life of 15 months. During the year ended September 30, 2017, the Company settled these interest rate swaps in advance of their original maturity date.

Listed below are the fair values of the Company's derivative assets and liabilities as of September 30, 2017 and 2016. Assets represent net unrealized gains and liabilities represent net unrealized losses.

	 Septemb	er 30,	2017	 Septemb	er 30, 2016		
(in millions)	Assets (1)		Liabilities (1)	Assets (1)]	Liabilities (1)	
Derivative contracts not accounted for as hedges:							
Exchange-traded commodity derivatives	\$ 2,094.2	\$	1,975.0	\$ 2,022.1	\$	1,920.5	
OTC commodity derivatives	1,084.0		1,110.3	1,217.0		1,188.9	
Exchange-traded foreign exchange derivatives	66.0		52.0	12.2		7.5	
OTC foreign exchange derivatives	618.5		609.8	346.5		290.2	
Exchange-traded interest rate derivatives	228.4		203.6	78.7		120.5	
Equity index derivatives	221.3		245.4	39.1		50.3	
TBA and forward settling securities	8.8		4.9	0.3		2.6	
Gross fair value of derivative contracts	4,321.2		4,201.0	 3,715.9		3,580.5	
Impact of netting and collateral	(4,205.5)		(3,879.2)	(3,653.5)		(3,366.1)	
Total fair value included in 'Deposits with and receivables from broker-dealers, clearing organizations and counterparties'	\$ (46.4)			\$ (131.5)			
Total fair value included in 'Financial instruments owned, at fair value'	\$ 162.1			\$ 193.9			
Total fair value included in 'Payables to broker-dealers, clearing organizations and counterparties		\$	4.8		\$	3.5	
Fair value included in 'Financial instruments sold, not yet purchased, at fair value'		\$	317.0		\$	210.9	

(1) As of September 30, 2017 and 2016, the Company's derivative contract volume for open positions was approximately 6.1 million and 4.0 million contracts, respectively.

The Company's derivative contracts are principally held in its Commodities and Risk Management Services ("Commercial Hedging") segment. The Company assists its Commercial Hedging segment customers in protecting the value of their future production by entering into option or forward agreements with them on an OTC basis. The Company also provides its Commercial Hedging segment customers with option products, including combinations of buying and selling puts and calls. The Company mitigates its risk by generally offsetting the customer's transaction simultaneously with one of the Company's trading counterparties or will offset that transaction with a similar but not identical position on the exchange. The risk mitigation of these offsetting trades is not within the documented hedging designation requirements of the Derivatives and Hedging Topic of the ASC. These derivative contracts are traded along with cash transactions because of the integrated nature of the markets for these products. The Company manages the risks associated with derivatives on an aggregate basis along with the risks associated with its proprietary trading and market-making activities in cash instruments as part of its firm-wide risk management policies. In particular, the risks related to derivative positions may be partially offset by inventory, unrealized gains in inventory or cash collateral paid or received.

The Company transacts in derivative instruments, which consist of futures, mortgage-backed TBA securities and forward settling transactions, that are used to manage risk exposures. The fair value of these transactions is recorded in receivables or payables to broker-dealers, clearing organizations and counterparties. Realized and unrealized gains and losses on securities and derivative transactions are reflected in 'trading gains, net'.

The Company enters into TBA securities transactions for the sole purpose of managing risk associated with the purchase of mortgage pass-through securities. TBA securities are included within payables to broker-dealers, clearing organizations and counterparties. Forward settling securities represent non-regular way securities and are included in financial instruments owned and sold. As of September 30, 2017, these transactions are summarized as follows (in millions):

	Gain	/ (Loss)	Notional Amounts
Unrealized gain on TBA securities purchased within payables to broker-dealers, clearing organizations and counterparties and related notional amounts (1)	\$	— \$	51.3
Unrealized loss on TBA securities purchased within payables to broker-dealers, clearing organizations and counterparties and related notional amounts (1)	\$	(2.9) \$	1,236.8
Unrealized gain on TBA securities sold within deposits with and receivables from broker-dealers, clearing organizations and counterparties and related notional amounts (1)	\$	5.8 \$	(1,881.9)
Unrealized loss on TBA securities sold within deposits with and receivables from broker-dealers, clearing organizations and counterparties and related notional amounts (1)	\$	(0.1) \$	(404.1)
Unrealized loss on forward settling securities purchased within payables to broker-dealers, clearing organizations and counterparties and related notional amounts	\$	(2.0) \$	882.9
Unrealized gain on forward settling securities sold within receivables from broker-dealers, clearing organizations and counterparties and related notional amounts	\$	3.0 \$	(590.2)
(1) The notional amounts of these instruments reflect the extent of the Company's involvement in TBA securities and do not represent risk	of loss of	due to counte	erparty non-

performance.

The following table sets forth the Company's net gains (losses) related to derivative financial instruments for the fiscal years ended September 30, 2017, 2016, and 2015, in accordance with the Derivatives and Hedging Topic of the ASC. The net gains (losses) set forth below are included in 'trading gains, net' and 'cost of sales of physical commodities' in the consolidated income statements.

	Year Ended September 30,									
(in millions)		2017		2016		2015				
Commodities	\$	47.3	\$	41.8	\$	78.6				
Foreign exchange		8.7		9.7		7.5				
Interest rate and equity		(0.1)		0.8		3.2				
TBA and forward settling securities		(2.5)		(14.4)		(5.1)				
Net gains from derivative contracts	\$	53.4	\$	37.9	\$	84.2				

Credit Risk

In the normal course of business, the Company purchases and sells financial instruments, commodities and foreign currencies as either principal or agent on behalf of its customers. If either the customer or counterparty fails to perform, the Company may be required to discharge the obligations of the nonperforming party. In such circumstances, the Company may sustain a loss if the fair value of the financial instrument or foreign currency is different from the contract value of the transaction.

The majority of the Company's transactions and, consequently, the concentration of its credit exposure are with commodity exchanges, customers, broker-dealers and other financial institutions. These activities primarily involve collateralized and uncollateralized arrangements and may result in credit exposure in the event that a counterparty fails to meet its contractual obligations. The Company's exposure to credit risk can be directly impacted by volatile financial markets, which may impair the ability of counterparties to satisfy their contractual obligations. The Company seeks to control its credit risk through a variety of reporting and control procedures, including establishing credit limits based upon a review of the counterparties' financial condition and credit ratings. The Company monitors collateral levels on a daily basis for compliance with regulatory and internal guidelines and requests changes in collateral levels as appropriate.

The Company is a party to financial instruments in the normal course of its business through customer and proprietary trading accounts in exchange-traded and OTC derivative instruments. These instruments are primarily the execution of orders for commodity futures, options on futures and forward foreign currency contracts on behalf of its customers, substantially all of which are transacted on a margin basis. Such transactions may expose the Company to significant credit risk in the event margin requirements are not sufficient to fully cover losses which customers may incur. The Company controls the risks associated with these transactions by requiring customers to maintain margin deposits in compliance with individual exchange regulations and internal guidelines. The Company monitors required margin levels daily and, therefore, may require customers to deposit additional collateral or reduce positions when necessary. The Company also establishes credit limits for customers, which are monitored daily. The Company evaluates each customer's creditworthiness on a case by case basis. Clearing, financing, and settlement activities may require the Company to maintain funds with or pledge securities as collateral with other financial institutions. Generally, these exposures to both customers and counterparties are subject to master netting, or customer agreements, which reduce the exposure to the Company by permitting receivables and payables with such customers to be offset in the event of a customer default. Management believes that the margin deposits held as of September 30, 2017 and September 30, 2016 were adequate to minimize the risk of material loss that could be created by positions held at that time. Additionally, the Company monitors collateral fair value on a daily basis and adjusts collateral levels in the event of excess market exposure.

Derivative financial instruments involve varying degrees of off-balance sheet market risk whereby changes in the fair values of underlying financial instruments may result in changes in the fair value of the financial instruments in excess of the amounts reflected in the consolidated balance sheets. Exposure to market risk is influenced by a number of factors, including the relationships between the financial instruments and the Company's positions, as well as the volatility and liquidity in the markets in which the financial instruments are traded. The principal risk components of financial instruments include, among other things, interest rate volatility, the duration of the underlying instruments and changes in commodity pricing and foreign exchange rates. The Company attempts to manage its exposure to market risk through various techniques. Aggregate market limits have been established and market risk measures are routinely monitored against these limits.

Note 6 - Allowance for Doubtful Accounts

Deposits with and receivables from broker-dealers, clearing organizations, and counterparties, net, receivables from customers, net, and notes receivable, net include an allowance for doubtful accounts, which reflects the Company's best estimate of probable losses inherent in the accounts. The Company provides for an allowance for doubtful accounts based on a specific-identification basis. The Company continually reviews its allowance for doubtful accounts. The allowance for doubtful accounts related to deposits with and receivables from broker-dealers, clearing organizations, and counterparties was \$47.0 million and zero as of September 30, 2017 and 2016, respectively. The allowance for doubtful accounts related to receivable from customers was \$7.6 million and \$9.5 million as of September 30, 2017 and 2016, respectively. The allowance for doubtful accounts related to notes receivable was zero and \$0.2 million as of September 30, 2017 and 2016, respectively.

During the year ended September 30, 2017, the Company recorded bad debt expense related to customers, net of recoveries, of \$4.3 million, including provision increases of \$4.2 million, direct write-offs of \$0.1 million. The increase in bad debts during fiscal 2017 primarily related to \$3.8 million of customer deficits in the Commercial Hedging segment, primarily related to account deficits from South Korean and Dubai commercial LME customers, \$0.2 million of uncollectible customer receivables in the Physical Commodities segment, and \$0.3 million of uncollectible customer receivables in the Clearing and Execution segment, primarily related to our derivatives voice brokerage business.

During the fourth quarter of fiscal 2017, the Company recorded a charge to earnings of \$47.0 million, to record an allowance for doubtful accounts related to a bad debt incurred in the physical coal business conducted solely in INTL Asia Pte. Ltd., with a coal supplier, as further discussed in Note 2.

During the year ended September 30, 2016, the Company recorded bad debt expense related to customers, net of recoveries, of \$4.4 million, including provision increases of \$4.2 million and direct write-offs of \$0.4 million, offset by recoveries of \$0.2 million. The increase in bad debts during fiscal 2016 primarily related to \$3.6 million of customer deficits in the Commercial

Hedging segment, \$0.4 million of uncollectible customer receivables in the Physical Commodities segment, and \$0.4 million of uncollectible service fees and notes in the Securities segment.

During the year ended September 30, 2015, the Company recorded bad debt expense related to customers, net of recoveries, of \$7.3 million, including provision increases of \$6.6 million and direct write-offs of \$0.7 million, offset by minimal recoveries. The increase in bad debts during fiscal 2015 related to \$2.8 million of receivables from a renewable fuels customer in the Physical Commodities segment, \$2.3 million of OTC customer deficits and \$0.6 million of LME customer deficits in the Commercial Hedging segment, \$0.5 million of uncollectible service fees and notes in our Securities segment, and \$1.1 million of notes receivable related to loans pertaining to a former acquisition.

Activity in the allowance for doubtful accounts for the years ended September 30, 2017, 2016, and 2015 was as follows:

(in millions)	201	7	2016	2015
Balance, beginning of year	\$	9.7	\$ 11.2	\$ 5.8
Provision for bad debts		51.0	4.2	6.0
Charge-offs		(6.1)	(5.7)	(0.6)
Balance, end of year	\$	54.6	\$ 9.7	\$ 11.2

The Company originates short-term notes receivable from customers with the outstanding balances typically being insured 90% to 98% by a third party, including accrued interest, subject to applicable deductible amounts. The total balance outstanding under insured notes receivable was \$2.1 million and \$5.0 million as of September 30, 2017 and 2016, respectively. The Company has sold \$2.1 million and \$4.6 million of the insured portion of the notes through non-recourse participation agreements with other third parties as of September 30, 2017 and 2016, respectively. The Company has completed its exit of the majority of this activity during the year ended September 30, 2017. The Company believes the run-off of the remaining activity will have a minimal impact on the Company.

See discussion of notes receivable related to commodity repurchase agreements in Note 14.

Note 7 – Physical Commodities Inventory

The Company's inventories consist of finished physical commodities. Inventories by component of the Company's Physical Commodities segment are shown below.

(in millions)	September 30, 2017		ember 30, 2016
Physical Ag & Energy ⁽¹⁾	\$	65.1	\$ 65.9
Precious metals - held by broker-dealer subsidiary ⁽²⁾		13.3	5.3
Precious metals - held by non-broker-dealer subsidiaries ⁽³⁾		46.4	52.6
Physical commodities inventory	\$	124.8	\$ 123.8

- (1) Physical Ag & Energy maintains agricultural commodity inventories, including corn, soybeans, wheat, dried distillers grain, canola, sorghum, coffee and others. The agricultural commodity inventories are carried at net realizable value, which approximates fair value less disposal costs, with changes in net realizable value included as a component of 'cost of sales of physical commodities' on the consolidated income statement. The agricultural inventories have reliable, readily determinable and realizable market prices, have relatively insignificant costs of disposal and are available for immediate delivery. Physical Ag & Energy also maintains energy inventory, primarily coal, kerosene, and propane which are valued at the lower of cost or market.
- (2) Precious metals held by the Company's subsidiary, INTL FCStone Ltd, a United Kingdom based broker-dealer subsidiary, is measured at fair value, with changes in fair value included as a component of 'trading gains, net' on the consolidated income statement, in accordance with U.S. GAAP accounting requirements for broker-dealers.
- (3) Precious metals inventory held by subsidiaries that are not broker-dealers are valued at the lower of cost or market value.

The Company has recorded lower of cost or market ("LCM") adjustments for certain precious metals inventory of \$0.7 million and \$0.6 million as of September 30, 2017 and 2016, respectively. The adjustments are included in 'cost of sales of physical commodities' in the consolidated income statements.

Note 8-Property and Equipment, net

Property and equipment are stated at cost, and reported net of accumulated depreciation on the consolidated balance sheets. Depreciation on property and equipment is calculated using the straight-line method over the estimated useful lives of the

assets. The estimated useful lives of property and equipment range from 3 to 10 years. During the fiscal years ended September 30, 2017, 2016, and 2015, depreciation expense was \$7.0 million, \$6.6 million and \$5.7 million, respectively.

A summary of property and equipment, at cost less accumulated depreciation as of September 30, 2017 and 2016 is as follows:

(in millions)	September 30, 2017		September 30, 2016	
Property and equipment:				
Furniture and fixtures	\$	7.2	\$	6.8
Software		25.3		22.8
Equipment		22.6		20.6
Leasehold improvements		15.4		11.9
Total property and equipment		70.5		62.1
Less accumulated depreciation		(31.8)		(32.7)
Property and equipment, net	\$	38.7	\$	29.4

Note 9 - Goodwill

Goodwill allocated to the Company's operating segments as of September 30, 2017 and 2016 is as follows:

(in millions)	September 30, 2017		ember 30, 2016
Commercial Hedging	\$	30.7	\$ 30.7
Global Payments		6.3	6.3
Physical Commodities		2.4	2.4
Securities		7.7	8.1
Goodwill	\$	47.1	\$ 47.5

Note 10 – Intangible Assets

During the year ended September 30, 2017, the Company recorded additional customer base intangible assets of \$6.0 million as part of the ICAP acquisition. See Note 19 - Acquisitions for additional discussion.

The gross and net carrying values of intangible assets as of the balance sheet dates, by major intangible asset class are as follows (in millions):

		September 30, 2017				September 30, 2016						
	Gross A	Accumulated Gross Amount Amortization Net Amount		Accumulated Gross Amount Amortization			Net Amour					
Intangible assets subject to amortization:												
Trade name	\$	_	\$	_	\$	_	\$	1.1	\$	(0.6)	\$	0.5
Software programs/platforms		2.7		(2.5)		0.2		2.7		(2.4)		0.3
Customer base		20.0		(7.9)		12.1		14.0		(5.7)		8.3
Total intangible assets	\$	22.7	\$	(10.4)	\$	12.3	\$	17.8	\$	(8.7)	\$	9.1

Amortization expense related to intangible assets was \$2.8 million, \$1.6 million, and \$1.5 million for the fiscal years ended September 30, 2017, 2016, and 2015, respectively. The estimated future amortization expense as of September 30, 2017 is as follows (in millions):

Year ending September 30,	
2018	\$ 2.2
2019	2.2
2020	2.0
2021	1.9
2022 and thereafter	4.0
	\$ 12.3

Note 11 - Credit Facilities

Variable-Rate Credit Facilities

The Company has four committed credit facilities under which the Company and its subsidiaries may borrow up to \$532.0 million, subject to the terms and conditions for these facilities. The amounts outstanding under these credit facilities are short term borrowings and carry variable rates of interest, thus approximating fair value. The Company's credit facilities are as follows:

- A three-year syndicated committed loan facility under which \$262.0 million is available to the Company for general working capital requirements. The line of credit is secured by a pledge of shares held in certain of the Company's subsidiaries. Unused portions of the loan facility require a commitment fee of 0.625% on the unused commitment. Borrowings under the facility bear interest at the Eurodollar Rate, as defined, plus 3.00% or the Base Rate, as defined, plus 2.00%, and averaged 4.20% as of September 30, 2017. The agreement contains financial covenants related to consolidated tangible net worth, consolidated funded debt to net worth ratio, consolidated fixed charge coverage ratio and consolidated net unencumbered liquid assets, as defined. The agreement also contains a non-financial covenant related to the allowable annual consolidated capital expenditures permitted under the agreement.
 - On November 30, 2017, the Company amended the loan facility to increase the allowable annual consolidated capital expenditures from \$15.0 million to \$17.5 million. The agreement also amended the definition of consolidated EBITDA for the purposes of the consolidated fixed charge coverage ratio. This amendment allowed the Company to add back a portion of the bad debt on physical coal discussed in Note 2 in calculating consolidated EBITDA. Under the terms of the agreement, the amendment was deemed effective as of September 30, 2017. As a result of this amendment, the Company was in compliance with all covenants under the loan facility as of September 30, 2017.
- An unsecured syndicated committed line of credit under which \$75.0 million is available to the Company's subsidiary, INTL FCStone Financial to provide short term funding of margin to commodity exchanges as necessary. This line of credit is subject to annual review, and the continued availability of this line of credit is subject to INTL FCStone Financial's financial condition and operating results continuing to be satisfactory as set forth in the agreement. Unused portions of the margin line require a commitment fee of 0.50% on the unused commitment. Borrowings under the margin line are on a demand basis and bear interest at the Base Rate, as defined, plus 2.00%, which was 6.25% as of September 30, 2017. The agreement contains financial covenants related to INTL FCStone Financial's tangible net worth, excess net capital and maximum net loss over a trailing twelve month period, as defined. INTL FCStone Financial was in compliance with these covenants as of September 30, 2017. The facility is guaranteed by the Company.
- A syndicated committed borrowing facility under which \$170.0 million is available to the Company's subsidiary, FCStone Merchant Services, LLC ("FCStone Merchants") for financing traditional commodity financing arrangements and commodity repurchase agreements. The facility is secured by the assets of FCStone Merchants, and guaranteed by the Company. Unused portions of the borrowing facility require a commitment fee of 0.50% on the unused commitment. The borrowings outstanding under the facility bear interest at a rate per annum equal to the Eurodollar Rate plus Applicable Margin, as defined, or the Base Rate plus Applicable Margin, as defined, which averaged 4.00% as of September 30, 2017. The agreement contains financial covenants related to tangible net worth, as defined. FCStone Merchants was in compliance with this covenant as of September 30, 2017. FCStone Merchants paid minimal debt issuance costs in connection with this credit facility.
- A syndicated committed borrowing facility under which \$25.0 million is available to the Company's subsidiary, INTL FCStone Ltd for short term
 funding of margin to commodity exchanges. The borrowings outstanding under the facility bear interest at a rate per annum equal to 2.50% plus the
 Federal Funds Rate, as defined. The agreement contains financial covenants related to consolidated tangible net worth, as defined. INTL FCStone
 Ltd was in compliance with this covenant as of September 30, 2017. INTL FCStone Ltd paid minimal debt issuance costs in connection with this
 credit facility. The facility is guaranteed by the Company.

The Company also has a secured, uncommitted loan facility, under which the Company's wholly owned subsidiary, INTL FCStone Ltd may borrow up to approximately \$25.0 million, collateralized by commodity warehouse receipts, to facilitate financing of commodities under repurchase agreement services to its customers, subject to certain terms and conditions of the credit agreement.

The Company also has a secured, uncommitted loan facility, under which the Company's wholly owned subsidiary, INTL FCStone Financial may borrow up to \$50.0 million, collateralized by commodity warehouse receipts, to facilitate U.S. commodity exchange deliveries of its customers, subject to certain terms and conditions of the credit agreement. There were \$23.0 million in borrowings outstanding under this credit facility at September 30, 2017, and no borrowings outstanding at September 30, 2016.

The Company also has a secured uncommitted loan facility under which the Company's wholly owned subsidiary, INTL FCStone Financial may borrow for short term funding of firm and customer securities margin requirements, subject to certain terms and conditions of the agreement. The uncommitted amount available to be borrowed is not specified, and all requests for borrowing are subject to the sole discretion of the lender. The facility bears interest at a rate per annum equal to such rate in respect of such day as determined by the bank in its sole discretion. In the event that the Company fails to pay the principal and interest on the scheduled due date, the facilities bear penalty interest at a rate equal to the Federal Funds rate plus 2%. The amounts borrowed under the facilities are payable on demand. As of September 30, 2017 and September 30, 2016, the Company had no borrowings outstanding under this credit facility.

The Company also has a secured uncommitted loan facility under which the Company's wholly owned subsidiary, INTL FCStone Financial may borrow up to \$100.0 million for short term funding of firm and customer securities margin requirements, subject to certain terms and conditions of the agreement. The loans are payable on demand and bear interest at a rate mutually agreed to with the lender. The borrowings are secured by first liens on firm owned marketable securities or customer owned securities which have been pledged to us under a clearing arrangement. There were \$11.0 million in borrowings outstanding under this credit facility at September 30, 2017, and no borrowings outstanding at September 30, 2016.

Note Payable to Bank

In April 2015, the Company obtained a \$4.0 million loan from a commercial bank, secured by equipment purchased with the proceeds. The note is payable in monthly installments, ending in March 2020. The note bears interest at a rate per annum equal to LIBOR plus 2.00%.

Senior Unsecured Notes

In July 2013, the Company completed an offering of \$45.5 million aggregate principal amount of the Company's 8.5% Senior Notes due 2020 (the "Notes"). The net proceeds of the sale of the Notes were being used for general corporate purposes. The Notes bore interest at a rate of 8.5% per year (payable quarterly on January 30, April 30, July 30 and October 30 of each year). The Notes were scheduled to mature on July 30, 2020. The Company could redeem the Notes, in whole or in part, at any time on and after July 30, 2016, at a redemption price equal to 100% of the principal amount redeemed plus accrued and unpaid interest to, but not including, the redemption date. The Company incurred debt issuance costs of \$1.7 million in connection with the issuance of the Notes, which were being amortized over the term of the Notes.

On September 15, 2016, the Company provided notice, through the trustee of the Notes, to the record holders of the Notes that the Company would redeem the outstanding \$45.5 million aggregate principal amount of the Notes in full. On October 15, 2016, the Company redeemed the Notes at a prices equal to 100% of the principal amount redeemed plus accrued and unpaid interest to, but not including, October 15, 2016. The remaining unamortized deferred financing costs of \$1.0 million were written off in connection with the redemption of the Notes and are included in 'interest expense' in the consolidated income statement for the year ended September 30, 2017.

The following table sets forth a listing of credit facilities, the current committed amounts, as of the report date, on the facilities, and outstanding borrowings on the facilities as well as indebtedness on a promissory note and on senior notes as of September 30, 2017 and 2016:

(in millions)

<u>Credit Facilities</u>					Amounts Outstanding																			
<u>Borrower</u>	<u>Security</u>	Renewal / Expiration Date	Co	Total ommitment	September 30, 2017																		Sep	otember 30, 2016
Committed Credit Facilities																								
INTL FCStone Inc.	Pledged shares of certain subsidiaries	March 18, 2019	\$	262.0	\$	150.0	\$	136.5																
INTL FCStone Financial, Inc.	None	April 5, 2018		75.0		_		_																
FCStone Merchants Services, LLC	Certain commodities assets	May 1, 2018		170.0		44.2		43.5																
INTL FCStone Ltd.	None	November 7, 2018		25.0		_		_																
			\$	532.0		194.2		180.0																
Uncommitted Credit Facilities																								
INTL FCStone Financial, Inc.	Commodity warehouse receipts an certain pledged securities	nd n/a		_		34.0		_																
INTL FCStone Ltd.	Commodity warehouse receipts	n/a		_		_		_																
Note Payable to Bank																								
Monthly installments, due March 2020 a	and secured by certain equipment					2.0		2.8																
Senior Unsecured Notes																								
8.50% senior notes, redeemed October 1	5, 2016					_		44.5																
Total indebtedness					\$	230.2	\$	227.3																

As reflected above, \$245 million of the Company's committed credit facilities are scheduled to expire during the fiscal year ended September 30, 2018. The Company intends to renew or replace these facilities as they expire, and based on the Company's liquidity position and capital structure, the Company believes it will be able to do so.

Note 12 - Commitments and Contingencies

Legal Proceedings

Certain conditions may exist as of the date the financial statements are issued, which may result in a loss to the Company but which will only be resolved when one or more future events occur or fail to occur. The Company assesses such contingent liabilities, and such assessment inherently involves an exercise of judgment. In assessing loss contingencies related to legal proceedings that are pending against the Company or unasserted claims that may result in such proceedings, the Company's legal counsel evaluates the perceived merits of any legal proceedings or unasserted claims as well as the perceived merits of the amount of relief sought or expected to be sought therein.

If the assessment of a contingency indicates that it is probable that a material loss had been incurred at the date of the financial statements and the amount of the liability can be estimated, then the estimated liability would be accrued in the Company's financial statements. If the assessment indicates that a potentially material loss contingency is not probable, but is reasonably possible, or is probable but cannot be estimated, then the nature of the contingent liability, together with an estimate of the range of possible loss if determinable and material, would be disclosed. Neither accrual nor disclosure is required for loss contingencies that are deemed remote. The Company accrues legal fees related to contingent liabilities as they are incurred.

In addition to the matters discussed below, from time to time and in the ordinary course of business, the Company is involved in various legal actions and proceedings, including tort claims, contractual disputes, employment matters, workers' compensation claims and collections. The Company carries insurance that provides protection against certain types of claims, up to the policy limits of the insurance.

As of September 30, 2017 and 2016, the consolidated balance sheets include loss contingency accruals, recorded during and prior to these fiscal years then ended, which are not material, individually or in the aggregate, to the Company's financial position or liquidity. In the opinion of management, possible exposure from loss contingencies in excess of the amounts accrued, and in addition to the possible losses discussed below, is not material to the Company's earnings, financial position or liquidity.

The following is a summary of a significant legal matter involving the Company:

Sentinel Litigation

Prior to the July 1, 2015 merger into INTL FCStone Financial, our subsidiary, FCStone, LLC, had a portion of its excess segregated funds invested with Sentinel Management Group Inc. ("Sentinel"), a registered futures commission merchant ("FCM") and an Illinois-based money manager that provided cash management services to other FCMs. In August 2007, Sentinel halted redemptions to customers and sold certain of the assets it managed to an unaffiliated third party at a significant discount. On August 17, 2007, subsequent to Sentinel's sale of certain assets, Sentinel filed for bankruptcy protection. In aggregate, \$15.5 million of FCStone, LLC's \$21.9 million in invested funds were returned to it before and after Sentinel's bankruptcy petition.

In August 2008, the bankruptcy trustee of Sentinel filed adversary proceedings against FCStone, LLC, and a number of other FCMs in the Bankruptcy Court for the Northern District of Illinois. The case was subsequently reassigned to the U.S. District Court, for the Northern District of Illinois. In the complaint, the trustee sought avoidance of alleged transfers or withdrawals of funds received by FCStone, LLC and other FCMs within 90 days prior to the filing of the Sentinel bankruptcy petition, as well as avoidance of post-petition distributions and disallowance of the proof of claim filed by FCStone, LLC. The trustee sought recovery of pre- and post-petition transfers totaling approximately \$15.5 million.

The trial of this matter took place during October 2012. The trial court entered a judgment against FCStone, LLC in January 2013. In January 2013, the trial court entered an agreed order, staying execution and enforcement, pending an appeal of the judgment. In March 2014, the appeal court ruled in favor of FCStone, LLC. In April 2014, the trustee filed a petition for rehearing of the appeal. In May 2014, the U.S. Court of Appeals for the Seventh Circuit denied the petition. The trustee did not file a writ for certiorari with the U.S. Supreme Court during the time allotted to do so.

In February 2015, based on a new theory, the trustee filed a motion for judgment against FCStone, LLC in the U.S. District Court, for the Northern District of Illinois, seeking to claw back the post-petition transfer of \$14.5 million and to recover the funds held in reserve in the name of FCStone, LLC. FCStone, LLC filed its opposition brief and an associated motion for judgment in March 2015.

In March 2016, the U.S. District Court for the Northern District of Illinois entered an order in favor of FCStone, LLC (now INTL FCStone Financial Inc.) and against the trustee on the trustee's post-petition claim, in light of the Seventh Circuit's opinion. The same court previously ruled against INTL FCStone Financial and in favor of the trustee with respect to the funds held in reserve accounts.

In April 2016, INTL FCStone Financial filed a notice of appeal to the U.S. Court of Appeals for the Seventh Circuit relating to the portion of the final judgment dated March 28, 2016 of the district court and INTL FCStone Financial's claim to funds in reserve accounts. In April 2016, the trustee filed its notice of appeal from the March 28, 2016 final judgment of the district court. During April 2016, the court consolidated the two appeals and directed the trustee to file an opening brief. In June 2016, the trustee filed its appellate brief. In August 2016, the Futures Industry Association, Inc. filed a voluntary brief in support of INTL FCStone Financial's cross-appeal.

Oral argument was heard in the Seventh Circuit on June 7, 2017. On August 14, 2017, the Seventh Circuit ruled in favor of all of INTL FCStone Financial's arguments. The trustee petitioned the Seventh Circuit for a rehearing on September 11, 2017, seeking reconsideration of the court's prior ruling. On October 2, 2017 that petition was denied. With the Seventh Circuit having issued a mandate requiring the U.S. District Court for the Northern District of Illinois to enter a judgment in favor of INTL FCStone Financial on all counts on the issue of liability, INTL FCStone Financial filed a motion in the District Court on October 13, 2017 for an order directing the distribution of reserve funds in the approximate amount of \$2.0 million. This motion was argued in the District Court on October 19, 2017, and the District Court directed the parties to file proposed orders relating to the distribution of the reserve funds.

On October 24, 2017, INTL FCStone Financial Inc. submitted a judgment order and an order directing the trustee to carry out the requirements of the judgment. On October 24, 2017, the trustee filed an objection to INTL FCStone Financial's motion, and on November 8, 2017, INTL FCStone Financial filed its reply. The parties appeared before the District Court on November 28, 2017 to address the motions. INTL FCStone Financial requested immediate payment of funds due based on the August 14, 2017 ruling in its favor, however the trustee requested that the distribution of those reserve funds be held in abeyance pending his final appeal to the United States Supreme Court.

The Company has determined that losses related to this matter are neither probable nor reasonably possible. The Company believes the case is without merit and intends to defend itself vigorously.

Our assessments are based on estimates and assumptions that have been deemed reasonable by management, but that may later prove to be incomplete or inaccurate, and unanticipated events and circumstances may occur that might cause us to change those estimates and assumptions.

Contractual Commitments

Contingent Liabilities - Acquisition

Under the terms of the purchase agreement, the Company has a contingent liability related to the acquisition in fiscal year 2015 further discussed in Note 19. The Company has an obligation to pay additional consideration if specific conditions and earnings targets are met by the acquired business. The fair value of the additional consideration was recognized as a contingent liability as of the acquisition date, and is remeasured to its fair value each reporting period with changes in fair value recorded in current earnings. The contingent liability for these estimated additional purchase price considerations of \$1.0 million and \$0.8 million are included in 'accounts payable and other accrued liabilities' in the consolidated balance sheets as of September 30, 2017 and 2016, respectively. The change in fair value during the years ended September 30, 2017, 2016, and 2015 were increases of \$0.2 million, \$0.4 million and \$1.8 million, respectively, and are included in 'other' in the consolidated income statements. The estimated total purchase price, including contingent consideration, is \$27.5 million as of September 30, 2017, of which \$1.0 million remains outstanding.

Operating Leases

The Company is obligated under various noncancelable operating leases for the rental of office facilities, automobiles, service obligations and certain office equipment, and accounts for these lease obligations on a straight line basis. The expense associated with operating leases was \$11.3 million, \$9.9 million and \$10.1 million, for fiscal years ended September 30, 2017, 2016, and 2015, respectively. The expenses associated with the operating leases and service obligations are reported in the consolidated income statements in 'occupancy and equipment rental', 'transaction-based clearing expenses' and 'other' expenses.

Future aggregate minimum lease payments under noncancelable operating leases as of September 30, 2017 are as follows:

(in millions)

Year ending September	r 30,	
2018		\$ 8.9
2019		8.3
2020		7.7
2021		6.7
2022		4.7
Thereafter		10.1
		\$ 46.4

Purchase Commitments

The Company determines an estimate of contractual purchase commitments in the ordinary course of business primarily for the purchase of precious metals and agricultural and energy commodities. Unpriced contract commitments have been estimated using September 30, 2017 fair values. The purchase commitments and other obligations as of September 30, 2017 for less than one year, one to three years and three to five years were \$675.7 million, \$1.8 million and \$2.1 million, respectively. There were \$1.7 million in purchase commitments and other obligations after five years as of September 30, 2017. The purchase commitments for less than one year will be partially offset by corresponding sales commitments of \$583.5 million.

Exchange Member Guarantees

The Company is a member of various exchanges that trade and clear futures and option contracts. In connection with the Sterne acquisition, the Company is also a member of and provides guarantees to securities clearinghouses and exchanges in connection with customer trading activities. Associated with its memberships, the Company may be required to pay a proportionate share of the financial obligations of another member who may default on its obligations to the exchanges. While the rules governing different exchange memberships vary, in general the Company's guarantee obligations would arise only if the exchange had previously exhausted its resources. In addition, any such guarantee obligation would be apportioned among the other non-defaulting members of the exchange. Any potential contingent liability under these arrangements is not quantifiable and could exceed the cash and securities it has posted to the clearinghouse as collateral.

The Company has not recorded any contingent liability in the consolidated financial statements for these agreements and believes that any potential requirement to make payments under these agreements is remote.

Self-Insurance

The Company self-insures its costs related to medical and dental claims. The Company is self-insured, up to a stop loss amount, for eligible participating employees and retirees, and for qualified dependent medical and dental claims, subject to deductibles

and limitations. Liabilities are recognized based on claims filed and an estimate of claims incurred but not reported. The Company has purchased stop-loss coverage to limit its exposure on a per claim basis and in aggregate in the event that aggregated actual claims would exceed 120% of actuarially estimated claims. The Company is insured for covered costs in excess of these limits. Although the ultimate outcome of these matters may exceed the amounts recorded and additional losses may be incurred, the Company does not believe that any additional potential exposure for such liabilities will have a material adverse effect on the Company's consolidated financial position or results of operations. As of September 30, 2017 and 2016, the Company had \$0.8 million and \$1.0 million, respectively, accrued for self-insured medical and dental claims included in 'accounts payable and other liabilities' in the consolidated balance sheets.

Note 13 - Regulatory Requirements and Subsidiary Dividend Restrictions

The Company's subsidiary INTL FCStone Financial is registered as a broker dealer and member of the Financial Industry Regulatory Authority ("FINRA") subject to the SEC Uniform Net Capital Rule 15c3-1, which requires the maintenance of minimum net capital. INTL FCStone Financial is also a commodity futures commission merchant registered with the CFTC and subject to the net capital requirements of the CFTC Regulation 1.17. Under the more restrictive of these rules, INTL FCStone Financial is required to maintain "adjusted net capital", equivalent to the greater of \$1,000,000 or 8 percent of customer and noncustomer risk maintenance margin requirements on all positions, as defined in such rules, regulations, and requirements. Net capital and the related net capital requirement may fluctuate on a daily basis. INTL FCStone Financial also has restriction on dividends, which restricts the withdrawal of equity capital if the planned withdrawal would reduce net capital, subsequent to haircuts and charges, to an amount less than 120% of the greatest minimum requirement.

INTL FCStone Financial as a registered securities carrying broker dealer is also subject to Rule 15c3-3 of the Securities Exchange Act of 1934, which requires the Company to maintain separate accounts for the benefit of securities customers and proprietary accounts of broker dealers ("PABs"). These customer protection rules requires the Company to maintain special reserve bank accounts ("SRBAs") for the exclusive benefit of securities customers and PABs.

Pursuant to the requirements of the Commodity Exchange Act, funds deposited by customers of INTL FCStone Financial relating to their trading of futures and options on futures on a U.S. commodities exchange must be carried in separate accounts which are designated as segregated customers' accounts. Pursuant to the requirements of the CFTC, funds deposited by customers of INTL FCStone Financial relating to their trading of futures and options on futures traded on, or subject to the rules of, a foreign board of trade must be carried in separate accounts in an amount sufficient to satisfy all of INTL FCStone Financial's current obligations to customers trading foreign futures and foreign options on foreign commodity exchanges or boards of trade, which are designated as secured customers' accounts. See below for additional information regarding INTL FCStone Financial's calculation of segregated and secured customer funds.

The Company's subsidiaries INTL Custody & Clearing Solutions Inc. (formerly Sterne Agee Clearing, Inc.) and SA Stone Wealth Management Inc. (formerly Sterne Agee Financial Services, Inc.) are subject to the SEC Uniform Net Capital Rule 15c3-1 under the Securities Exchange Act of 1934.

The Company's subsidiary INTL FCStone Ltd is regulated by the Financial Conduct Authority ("FCA"), the regulator of the financial services industry in the United Kingdom, as a Financial Services Firm under part IV of the Financial Services and Markets Act 2000. The regulations impose regulatory capital, as well as conduct of business, governance, and other requirements. The conduct of business rules include those that govern the treatment of customer money and other assets which under certain circumstances for certain classes of customer must be segregated from the firm's own assets.

The Company's subsidiary INTL FCStone Pty Ltd is regulated by the Australian Securities and Investment Commission and is subject to a net tangible asset capital requirement.

FCStone Commodity Services (Europe), Ltd. is domiciled in Ireland and subject to regulation by the Central Bank of Ireland, and is subject to a net capital requirement.

INTL FCStone DTVM Ltda. ("INTL FCStone DTVM") is a registered broker-dealer and regulated by the Brazilian Central Bank and Securities and Exchange Commission of Brazil, and is subject to a capital adequacy requirement.

All subsidiaries of the Company are in compliance with all of their regulatory requirements as of September 30, 2017, as follows:

(in millions)	As of September 30, 2017				
<u>Subsidiary</u>	Regulatory Authority	Requirement Type	Actual	-	Minimum equirement
INTL FCStone Financial Inc.	SEC and CFTC	Net capital	\$ 157.1	\$	74.0
INTL FCStone Financial Inc.	CFTC	Segregated funds	\$ 2,248.0	\$	2,195.7
INTL FCStone Financial Inc.	CFTC	Secured funds	\$ 165.1	\$	148.7
INTL FCStone Financial Inc.	SEC	Customer reserve	\$ 7.2	\$	_
INTL FCStone Financial Inc.	SEC	PAB reserve	\$ 13.5	\$	0.2
INTL Custody & Clearing Solutions Inc.	SEC	Net capital	\$ 1.5	\$	0.1
SA Stone Wealth Management Inc.	SEC	Net capital	\$ 4.9	\$	0.3
INTL FCStone Ltd	FCA (United Kingdom)	Net capital	\$ 158.7	\$	88.3
INTL FCStone Ltd	FCA (United Kingdom)	Segregated funds	\$ 107.1	\$	106.6
INTL Netherlands BV	FCA (United Kingdom)	Net capital	\$ 158.0	\$	88.3
INTL FCStone DTVM Ltda.	Brazilian Central Bank and Securities and Exchange Commission of Brazil	Capital adequacy	\$ 13.0	\$	0.5
INTL Gainvest S.A.	National Securities Commission ("CNV")	Capital adequacy	\$ 5.1	\$	0.2
INTL Gainvest S.A.	CNV	Net capital	\$ 0.4	\$	0.1
INTL CIBSA S.A.	CNV	Capital adequacy	\$ 7.6	\$	0.9
INTL CIBSA S.A.	CNV	Net capital	\$ 1.4	\$	0.5

Certain other non-U.S. subsidiaries of the Company are also subject to capital adequacy requirements promulgated by authorities of the countries in which they operate. As of September 30, 2017, these subsidiaries were in compliance with their local capital adequacy requirements.

Note 14 - Securities and Commodity Financing Transactions

The Company's outstanding notes receivable in connection with repurchase agreements for agricultural and energy commodities, whereby the customers sell to the Company certain commodity inventory and agree to repurchase the commodity inventory at a future date at a fixed price were \$0.8 million and \$1.5 million as of September 30, 2017 and 2016, respectively.

The Company enters into securities purchased under agreements to resell, securities sold under agreements to repurchase, securities borrowed and securities loaned transactions to, among other things, finance financial instruments, acquire securities to cover short positions, acquire securities for settlement, and to accommodate counterparties' needs. These agreements are recorded as collateralized financings at their contractual amounts plus accrued interest. The related interest is recorded in the consolidated income statements as interest income or interest expense, as applicable. In connection with these agreements and transactions, it is the policy of the Company to receive or pledge cash or securities to adequately collateralize such agreements and transactions in accordance with general industry guidelines and practices. The value of the collateral is valued daily and the Company may require counterparties to deposit additional collateral or return collateral pledged, when appropriate. The carrying amounts of these agreements and transactions approximate fair value due to their short-term nature and the level of collateralization.

The Company pledges financial instruments owned to collateralize repurchase agreements. At September 30, 2017, financial instruments owned, at fair value of \$19.4 million were pledged as collateral under repurchase agreements. The counterparty has the right to repledge the collateral in connection with these transactions. These financial instruments owned have been pledged as collateral and have been parenthetically disclosed on the consolidated balance sheet.

The Company also has repledged securities borrowed and securities held on behalf of correspondent brokers to collateralize securities loaned agreements with a fair value of \$108.4 million.

In addition, as of September 30, 2017, the Company pledged financial instruments owned, at fair value of \$1,406.6 million as collateral for tri-party repurchase agreements. For these securities, the counterparties do not have the right to sell or repledge the collateral.

At September 30, 2017, the Company has accepted collateral that it is permitted by contract to sell or repledge. This collateral consists primarily of securities received in reverse repurchase agreements, securities borrowed agreements, and margin securities held on behalf of correspondent brokers. The fair value of such collateral at September 30, 2017, was \$631.7 million of which

\$306.9 million was used to cover securities sold short which are recorded in financial instruments sold, not yet purchased on the consolidated balance sheet. In the normal course of business, this collateral is used by the Company to cover financial instruments sold, not yet purchased, to obtain financing in the form of repurchase agreements, and to meet counterparties' needs under lending arrangements. At September 30, 2017, substantially all of the above collateral had been delivered against financial instruments sold, not yet purchased or repledged by the Company to obtain financing.

The following table provides the contractual maturities of gross obligations under repurchase and securities lending agreements as of September 30, 2017 (in millions):

	Overnight and				
	Open	Less than 30 Days	30-90 Days	Over 90 Days	Total
Securities sold under agreements to repurchase	\$640.2	\$432.9	\$320.0	_	\$1,393.1
Securities loaned	111.1	_	_	_	111.1
Gross amount of secured financing	\$751.3	\$432.9	\$320.0	_	\$1,504.2

The following table provides the underlying collateral types of the gross obligations under repurchase and securities lending agreements as of September 30, 2017 (in millions):

\$ 7.0
332.6
36.4
1,017.1
\$ 1,393.1
\$

Securities loaned:	
Common stock	111.1
Total securities loaned	111.1
Gross amount of secured financing	\$ 1,504.2

Note 15 - Share-Based Compensation

Share-based compensation expense is included in 'compensation and benefits' in the consolidated income statements and totaled \$6.3 million, \$5.1 million and \$3.6 million for the fiscal years ended September 30, 2017, 2016, and 2015, respectively.

Stock Option Plans

The Company sponsors a stock option plan for its directors, officers, employees and consultants. The 2013 Stock Option Plan, which was approved by the Company's Board of Directors and shareholders, authorizes the Company to issue stock options covering up to 1.0 million shares of the Company's common stock. As of September 30, 2017, there were 0.7 million shares authorized for future grant under this plan. Awards that expire or are canceled generally become available for issuance again under the plan. The Company settles stock option exercises with newly issued shares of common stock.

Fair value is estimated at the grant date based on a Black-Scholes-Merton option-pricing model using the following weighted-average assumptions:

	Year 1		
	2017	2016	2015
Expected stock price volatility	31%	28%	28%
Expected dividend yield	%	—%	%
Risk free interest rate	0.99%	0.83%	0.66%
Average expected life (in years)	3.08	3.06	3.22

Expected stock price volatility rates are primarily based on the historical volatility. The Company has not paid dividends in the past and does not currently expect to do so in the future. Risk free interest rates are based on the U.S. Treasury yield curve in effect at the time of grant for periods corresponding with the expected life of the option or award. The average expected life

represents the estimated period of time that options or awards granted are expected to be outstanding, based on the Company's historical share option exercise experience for similar option grants. The weighted average fair value of options issued during fiscal years ended September 30, 2017, 2016, and 2015 was \$8.67, \$6.40 and \$4.31, respectively.

The following is a summary of stock option activity for the year ended September 30, 2017:

	Shares Available for Grant	Number of Options Outstanding	E	Weighted Average xercise Price	Weighted Average Grant Date Fair Value		Average Grant Date		Average Grant Date		Average Grant Date		Average Grant Date		Weighted Average Remaining Term (in years)	Aggregate Intrinsic Value (\$ millions)
Balances at September 30, 2016	754,163	1,215,821	\$	29.55	\$	12.88	3.80	\$ 14.1								
Granted	(110,000)	110,000	\$	38.77	\$	8.67		_								
Exercised		(155,588)	\$	22.54	\$	9.05										
Forfeited	8,331	(106,996)	\$	26.15	\$	13.20										
Expired		(181,834)	\$	54.02	\$	19.93										
Balances at September 30, 2017	652,494	881,403	\$	27.31	\$	11.55	3.57	\$ 9.8								
Exercisable at September 30, 2017		222,116	\$	24.42	\$	10.43	2.52	\$ 3.1								

The total compensation cost not yet recognized for non-vested awards of \$3.9 million as of September 30, 2017 has a weighted-average period of 3.92 years over which the compensation expense is expected to be recognized. The total intrinsic value of options exercised during fiscal years 2017, 2016 and 2015 was \$2.6 million, \$1.9 million and \$3.6 million, respectively.

The options outstanding as of September 30, 2017 broken down by exercise price are as follows:

Exercise Price		Number of Options Outstanding	eighted Average Exercise Price	Weighted Average Remaining Term (in Years)
\$ — - \$	5.00		 n/a	n/a
\$ 5.00 - \$	10.00		n/a	n/a
\$ 10.00 - \$	15.00	_	n/a	n/a
\$ 15.00 - \$	20.00	22,414	\$ 19.24	0.30
\$ 20.00 - \$	25.00	97,911	\$ 21.77	0.84
\$ 25.00 - \$	30.00	580,000	\$ 25.91	4.37
\$ 30.00 - \$	35.00	73,578	\$ 31.37	2.28
\$ 35.00 - \$	40.00	107,500	\$ 38.77	3.27
\$ 40.00 - \$	45.00	-	n/a	n/a
\$ 45.00 - \$	50.00		n/a	n/a
\$ 50.00 - \$	55.00	-	n/a	n/a
		881.403	\$ 27.31	3.57

Restricted Stock Plan

The Company's ponsors a restricted stock plan for its directors, officers and employees. The Company's 2017 restricted stock plan, which was approved by the Company's Board of Directors and shareholders, authorizes up to 1.5 million shares to be issued. As of September 30, 2017, 1.5 million shares were authorized for future grant under the restricted stock plan. Awards that expire or are canceled generally become available for issuance again under the plan. The Company utilizes newly issued shares of common stock to make restricted stock grants.

The following is a summary of restricted stock activity through September 30, 2017:

	Intrinsic Value (\$ millions)
9 :	\$ 13.9
	_
6	\$ 13.6

The total compensation cost not yet recognized of \$8.2 million as of September 30, 2017 has a weighted-average period of 1.26 years over which the compensation expense is expected to be recognized. Compensation expense is amortized on a straight-line basis over the vesting period. Restricted stock grants are included in the Company's total issued and outstanding common shares.

Note 16 - Retirement Plans

Defined Benefit Retirement Plans

The Company has a frozen defined benefit pension plan (the "Plan") and recognizes its funded status, measured as the difference between the fair value of the plan assets and the projected benefit obligation, in "accounts payable and other accrued liabilities" in the consolidated balance sheets. Plan assets, which are managed in a third-party trust, primarily consist of a diversified blend of approximately 80% debt securities and 20% equity investments and had a total fair value of \$36.4 million and \$33.7 million as of September 30, 2017 and 2016, respectively. All plan assets fall within Level 2 of the fair value hierarchy. The benefit obligation associated with the Plan will vary over time only as a result of changes in market interest rates, the life expectancy of the plan participants, and benefit payments, since the accrual of benefits was suspended when the Plan was frozen in 2006. The benefit obligation was \$36.5 million and \$38.5 million and the discount rate assumption used in the measurement of this obligation was 3.75% and 3.60% as of September 30, 2017 and 2016, respectively. The Company's unfunded pension obligation was \$0.1 million and \$4.8 million as of September 30, 2017 and 2016, respectively.

The Company recognized a net periodic benefit \$0.3 million for the year ended September 30, 2017. The net periodic benefit cost associated with the Plan was \$0.2 million for the year ended September 30, 2015. The expected long-term return on plan assets assumption is 6.00% for 2017. The Company made contributions of \$2.0 million and \$1.8 million to the Plan in the years ended September 30, 2017 and 2016, respectively. The Company complies with minimum funding requirements. The estimated undiscounted future benefit payments are expected to be \$2.1 million in 2018, \$2.1 million in 2019, \$2.0 million in 2020, \$2.0 million in 2021, \$1.9 million in 2022 and \$9.5 million in 2023 through 2027.

Defined Contribution Retirement Plans

The Company offers participation in the INTL FCStone Inc. 401(k) Plan ("401(k) Plan"), a defined contribution plan providing retirement benefits, to all domestic employees who have reached 21 years of age, and provided four months of service to the Company. Employees may contribute from 1% to 80% of their annual compensation to the 401(k) Plan, limited to a maximum annual amount as set periodically by the Internal Revenue Service. The Company makes matching contributions to the 401(k) Plan in an amount equal to 62.5% of each participant's eligible elective deferral contribution to the 401(k) Plan, up to 8% of employee compensation. Matching contributions vest, by participant, based on the following years of service schedule: less than two years – none, after two years – 66%, and after four years – 100%.

U.K. based employees of INTL FCStone are eligible to participate in a defined contribution pension plan. The Company contributes double the employee's contribution up to 10% of total base salary for this plan. For this plan, employees are 100% vested in both the employee and employer contributions at all times.

For fiscal years ended September 30, 2017, 2016, and 2015, the Company's contribution to these defined contribution plans were \$6.1 million, \$5.3 million and \$5.1 million, respectively.

Note 17 – Other Expenses

Other expenses for the years ended September 30, 2017, 2016, and 2015 are comprised of the following:

	Year Ended September 30,					
(in millions)	2017		2016	2015		
Contingent consideration, net ⁽¹⁾	0.1		0.4	1.8		
Insurance	2.7		2.1	1.7		
Advertising, meetings and conferences	4.0)	5.1	2.7		
Non-trading hardware and software maintenance and software licensing	11.6	i	7.1	4.7		
Office supplies and printing	2.1		1.1	1.2		
Other clearing related expenses	2.6	i	1.3	1.1		
Other non-income taxes	4.6	i	4.3	3.7		
Other	9.8		8.0	6.6		
Total other expenses	\$ 37.5	\$	29.4	\$ 23.5		

⁽¹⁾ Contingent consideration includes remeasurement of contingent liabilities related to business combinations accounted for in accordance with the provisions of the Business Combinations Topic of the ASC (see Note 4).

Note 18 - Income Taxes

Income tax expense (benefit) for the years ended September 30, 2017, 2016, and 2015 was allocated as follows:

	Year Ended September 30,					
(in millions)		2017		2016		2015
Income tax expense attributable to income from operations	\$	8.8	\$	18.0	\$	22.4
Taxes allocated to stockholders' equity, related to unrealized losses on available-for-sale securities		_		_		(0.4)
Taxes allocated to stockholders' equity, related to pension liabilities		1.0		0.2		(0.8)
Taxes allocated to additional paid-in capital, related to share-based compensation		0.1		(8.0)		(0.5)
Total income tax expense	\$	9.9	\$	17.4	\$	20.7

The components of income tax expense (benefit) attributable to income from operations were as follows:

	Year Ended September 30,					
(in millions)		2017		2016		2015
Current taxes:						
U.S. federal	\$	0.7	\$	1.3	\$	8.0
U.S. State and local		1.2		0.8		1.2
International		16.7		16.8		15.4
Total current taxes		18.6		18.9		17.4
Deferred taxes		(9.8)		(8.0)		5.0
Income tax benefit attributable to interest income	\$	_	\$	(0.1)	\$	_
Income tax expense	\$	8.8	\$	18.0	\$	22.4

U.S. and international components of (loss) income from operations, before tax, was as follows:

	Year Ended September 30,					
(in millions)		2017		2016		2015
U.S.	\$	(13.9)	\$	4.9	\$	14.5
International		29.1		67.9		63.7
Income from operations, before tax	\$	15.2	\$	72.8	\$	78.2

Items accounting for the difference between income taxes computed at the federal statutory rate and income tax expense were as follows:

	Year Ended September 30,				
	2017	2016	2015		
Federal statutory rate effect of:	35.0 %	35.0 %	35.0 %		
U.S. State and local income taxes	(2.6)%	1.3 %	1.8 %		
Foreign earnings and losses taxed at lower rates	11.5 %	(11.0)%	(11.1)%		
Change in foreign valuation allowance	(1.4)%	(0.3)%	(0.1)%		
Change in state valuation allowance	4.1 %	— %	0.6 %		
U.S. permanent items	3.6 %	0.8 %	0.5 %		
Foreign permanent items	8.1 %	1.9 %	2.1 %		
U.S. bargain purchase gain	—%	(3.0)%	— %		
Other reconciling items	(0.6)%	0.3 %	(0.1)%		
Effective rate	57.7 %	25.0 %	28.7 %		

The components of deferred income tax assets and liabilities were as follows:

(in millions)	September 30, 2017	September 30, 2016
Deferred tax assets:		
Share-based compensation	\$ 3.7	\$ 4.3
Pension liability	0.1	1.9
Deferred compensation	2.0	2.0
Foreign net operating loss carryforwards	5.6	2.0
U.S. State and local net operating loss carryforwards	6.6	4.9
U.S. federal net operating loss carryforwards	21.9	12.4
Intangible assets	6.1	8.3
Bad debt reserve	1.4	1.6
Tax credit carryforwards	1.6	1.4
Other compensation	3.6	3.3
Other	1.9	1.8
Total gross deferred tax assets	54.5	43.9
Less valuation allowance	(4.0)	(3.6)
Deferred tax assets	50.5	40.3
Deferred income tax liabilities:		
Unrealized gain on securities	3.2	1.3
Prepaid expenses	2.5	1.9
Property and equipment	2.2	2.6
Deferred income tax liabilities	7.9	5.8
Deferred income taxes, net	\$ 42.6	\$ 34.5

Deferred income tax balances reflect the effects of temporary differences between the carrying amounts of assets and liabilities and their tax bases and are stated at enacted tax rates expected to be in effect when taxes are actually paid or recovered.

As of September 30, 2017 and 2016, the Company has net operating loss carryforwards for U.S. federal, state, local, and foreign income tax purposes of \$30.1 million and \$15.7 million, net of valuation allowances, respectively, which are available to offset future taxable income in these jurisdictions. The U.S. federal net operating loss carryforward of \$21.9 million begins to expire after September 2033. The state and local net operating loss carryforwards of \$4.4 million, net of valuation allowance, begin to expire after September 2020. The Company has an Alternative Minimum Tax credit carryforward of \$1.3 million, which has an indefinite life, and an R&D credit carryforward of \$0.4 million that begins to expire after September 2031. INTL

Asia Pte. Ltd. has a net operating loss carryforward of \$3.8 million. This Singapore net operating loss has an indefinite carryforward and, in the judgment of management, is more likely than not to be realized.

The valuation allowance for deferred tax assets as of September 30, 2017 was \$4.0 million. The net change in the total valuation allowance for the year ended September 30, 2017 was an increase of \$0.4 million. The valuation allowances as of September 30, 2017 and 2016 were primarily related to U.S. state and local and foreign net operating loss carryforwards that, in the judgment of management, are not more likely than not to be realized. In assessing the realizability of deferred tax assets, management considers whether it is more likely than not that some or all of the deferred tax assets will not be realized.

The Company incurred U.S. federal, state, and local taxable income/(losses) for the years ended September 30, 2017, 2016, and 2015 of \$(24.7) million, \$(9.7) million, and \$16.5 million, respectively. The differences between actual levels of past taxable income (losses) and pre-tax book income (losses) are primarily attributable to temporary differences in these jurisdictions. When evaluating if U.S. federal, state, and local deferred taxes are realizable, the Company considered deferred tax liabilities of \$4.9 million that are scheduled to reverse from 2018 to 2020 and \$3.1 million of deferred tax liabilities associated with unrealized gains in securities which the Company could sell, if necessary. Furthermore, the Company considered its ability to implement business and tax planning strategies that would allow the remaining U.S. federal, state, and local deferred tax assets, net of valuation allowances, to be realized within approximately 11 years. Based on the tax planning strategies that can be implemented, management believes that it is more likely than not that the Company will realize the tax benefit of the deferred tax assets, net of the existing valuation allowance, in the future.

The total amount of undistributed earnings in the Company's foreign subsidiaries, for income tax purposes, was \$321.3 million and \$294.3 million as of September 30, 2017 and 2016, respectively. It is the Company's current intention to reinvest undistributed earnings of its foreign subsidiaries in the foreign jurisdictions, resulting in the indefinite postponement of the remittance of those earnings. Accordingly, no provision has been made for foreign withholding taxes or U.S. federal income taxes which may become payable if undistributed earnings of foreign subsidiaries were paid as dividends to the Company.

The Company recognizes the tax benefit from an uncertain tax position only if it is more likely than not that the tax position will be sustained on examination by the taxing authority, based upon the technical merits of the position. The tax benefit recognized in the consolidated financial statements from such a position is measured based on the largest benefit that has a greater than 50% likelihood of being realized upon ultimate settlement.

A reconciliation of the beginning and ending amount of unrecognized tax benefits is as follows:

	Year Ended September 30,						
(in millions)	2	017		2016		2015	
Balance, beginning of year	\$	0.1	\$	_	\$	_	
Gross increases for tax positions related to current year		_		_		_	
Gross increases for tax positions related to prior years		_		0.1		_	
Gross decreases for tax positions of prior years		_		_		_	
Settlements		_		_		_	
Lapse of statute of limitations		_		_		_	
Balance, end of year	\$	0.1	\$	0.1	\$	_	

The Company has a minimal balance of unrecognized tax benefits as of September 30, 2017, that, if recognized, would affect the effective tax rate. While it is expected that the amount of unrecognized tax benefits will change in the next twelve months, the Company does not expect this change to have a material impact on the results of operations or the financial position of the Company.

Accrued interest and penalties are included in the related tax liability line in the consolidated balance sheets. The Company had no accrued interest and penalties included in the consolidated balance sheets as of September 30, 2017 and 2016.

The Company recognizes accrued interest and penalties related to income taxes as a component of income tax expense. The Company had no amount of interest, net of federal benefit, and penalties recognized as a component of income tax expense during the years ended September 30, 2017, 2016, and 2015.

The Company and its subsidiaries file income tax returns with the U.S. federal jurisdiction and various U.S. state and local and foreign jurisdictions. The Company has open tax years ranging from September 30, 2010 through September 30, 2017 with U.S. federal and state and local taxing authorities. In the U.K., the Company has open tax years ending September 30, 2016 to September 30, 2017. In Brazil, the Company has open tax years ranging from December 31, 2012 through December 31, 2016. In Argentina, the Company has open tax years ranging from September 30, 2017 to September 30, 2017.

Note 19 – Acquisitions

The Company's consolidated financial statements include the operating results of the acquired businesses from the dates of acquisition.

Acquisition in Fiscal 2017

ICAP's EMEA Oils Broking Business

Effective October 1, 2016, the Company's subsidiary, INTL FCStone Ltd acquired the London-based EMEA oils business of ICAP Plc. The business included more than 30 front office employees across the fuel, crude, middle distillates, futures and options desks that have relationships with more than 200 commercial and institutional customers throughout Europe, the Middle East and Africa. The terms of the agreement included cash consideration of \$6.0 million paid directly to ICAP as well as incentive amounts payable to employees acquired based upon their continued employment. The cash consideration paid to ICAP was dependent upon the number of brokers who accepted INTL FCStone Ltd's employment offer. The transaction was accounted for as an asset acquisition in accordance with FASB ASC 805-50 and FASB ASC 350. The cash consideration paid was allocated entirely to the intangible asset recognized related to the customer base acquired. The intangible asset was assigned to the Clearing and Execution Services segment and will be amortized over a useful life of 5 years.

Acquisition in Fiscal 2016

Sterne Agee

Effective July 1, 2016, the Company acquired all of the equity interests of Sterne Agee, LLC's (a wholly-owned subsidiary of Stifel Financial Corp.) legacy independent brokerage and clearing businesses, Sterne Agee & Leach, Inc.; Sterne Agee Clearing, Inc.; Sterne Agee Financial Services, Inc. Effective August 1, 2016, the Company acquired all of the equity interests of Sterne Agee, LLC's legacy Registered Investment Advisor ("RIA") business, Sterne Agee Asset Management, Inc. and Sterne Agee Investment Advisor Services, Inc. - collectively ("Sterne Agee") for cash consideration. Effective July 1, 2017, Sterne Agee & Leach, Inc. was merged into the Company's wholly-owned regulated U.S. subsidiary, INTL FCStone Financial. Additionally, during 2017, Sterne Agee Clearing, Inc., Sterne Agee Financial Services, Inc., Sterne Agee Asset Management, Inc., and Sterne Agee Investment Advisor Services, Inc. were renamed INTL Custody & Clearing Solutions, Inc., SA Stone Wealth Management, Inc., INTL Advisory Consultants, Inc., and SA Stone Investment Advisors, Inc., respectively.

The acquisition-date fair value of the consideration transferred totaled \$45.0 million. The purchase price allocation resulted in \$24.9 million in cash, \$151.6 million in receivables, \$5.7 million in deferred tax assets, \$4.8 million in other assets and \$136.0 million in liabilities assumed. The fair value of identifiable assets acquired and liabilities assumed exceeded the fair value of the consideration transferred. Consequently, the Company reassessed the recognition and measurement of identifiable assets acquired and liabilities assumed and concluded that all acquired assets and assumed liabilities were recognized and that the valuation procedures and resulting measures were appropriate. As a result, the Company recognized a gain of \$6.2 million for the year ended September 30, 2016, which is included in the line item 'gain on acquisition' in the consolidated income statement. The Company believes the transaction resulted in a gain primarily due to the Company's ability to incorporate these business activities into its existing business structure, and its ability to utilize certain deferred tax assets and other assets while operating the business that may not have been likely to be realized by the seller. There were no purchase price adjustments recorded during the measurement period and the purchase price allocation is now considered final.

The businesses have been included within the Company's Clearing and Execution Services Segment. The Company's consolidated income statement for the year ended September 30, 2016 includes the post-acquisition results of the Sterne Agee businesses, which were immaterial. The acquired businesses contributed net operating revenues of \$8.6 million and net loss of \$0.1 million to the Company for the period from July 1, 2016 to September 30, 2016.

Acquisition in Fiscal 2015

G.X. Clarke & Co.

Effective January 1, 2015, the Company acquired all of the partnership interests of G.X. Clarke & Co., an SEC registered institutional dealer in fixed income securities. G.X. Clarke was based in New Jersey, transacted in U.S. Treasury, U.S. government agency and agency mortgage-backed securities, and was a FINRA member with an institutional customer base consisting of asset managers, commercial bank trust and investment departments, broker-dealers, and insurance companies. The purchase price payable by the Company was equal to G.X. Clarke's net tangible book value at closing of approximately \$25.9 million plus a premium of \$1.5 million, and up to an additional \$1.5 million over the next three years, subject to the achievement of certain profitability thresholds. In conjunction with the acquisition, the name of G.X. Clarke was changed to INTL FCStone Partners L.P. INTL FCStone Partners L.P. was subsequently merged into the Company's wholly-owned regulated U.S. subsidiary, INTL FCStone Financial.

The acquisition agreement included the purchase of certain tangible assets and assumption of certain liabilities. For the acquisition, management made an initial fair value estimate of the assets acquired and liabilities assumed as of January 1, 2015. The Company believed that due to the short-term nature of many of the tangible assets acquired and liabilities assumed, that their carrying values, as included in the historical financial statements of G.X. Clarke, approximated their fair values. The Company finalized its purchase accounting estimates with the assistance of a third-party valuation expert. The portion of the purchase price representing the initial premium of \$1.5 million and the contingent consideration of \$0.1 million has been assigned to the customer base and software programs/platforms intangible assets (see Note 10). The Company assigned useful lives of 5 years for the customer base and software programs/platforms intangible assets.

As part of the net cash paid, the Company and G.X. Clarke established two escrow accounts totaling \$10.0 million, related to an Adjustment Escrow and Indemnity Escrow. The Adjustment Escrow, of \$5.0 million, related to potential purchase price adjustment obligations was released, during year ended September 30, 2015, upon determination of the final tangible book value of net assets of G.X. Clarke. The Indemnity Escrow, of \$5.0 million, related to potential claims made by the Company for indemnification in accordance with the terms of the acquisition agreement and was to be released immediately following the twenty-four month anniversary of the closing date of the acquisition. The Indemnity Escrow was released during the year ended September 30, 2017.

In addition, as part of the net cash paid for the acquisition, the Company deferred payment of \$5.0 million, in accordance with the terms of the acquisition agreement. The deferred payment is equal to \$5.0 million less the aggregate net loss, if any, incurred for the twelve full fiscal quarters commencing after the closing date. The deferred payment amount shall be due upon and payable shortly after the twelfth full fiscal quarter commencing after the closing date. A pro rata share of the deferred payment amount is due to partners who are terminated prior to the maturity date assuming certain conditions of the agreement are met. The unpaid deferred payment amount of \$4.5 million is included in 'accounts payable and other accrued liabilities' in the consolidated balance sheet.

As discussed above, the terms of the acquisition agreement include a contingent payment of an additional purchase price of up to \$1.5 million, based on the performance of the acquired business. The contingent consideration, which in no event shall exceed \$1.5 million, is expected to be paid in two payments. The first payment was made after the first four full fiscal quarters commencing after the closing date, and totaled \$0.5 million, as the acquired business generated more than \$5.0 million in after-tax net income over the first four full fiscal quarters after the closing date. The second and final payment is expected to occur in February 2018. This payment is estimated to be \$1.0 million, if the acquired business has generated accumulated after-tax net income of greater than \$30.0 million over the twelve full fiscal quarters commencing after the closing date.

Note 20 – Accumulated Other Comprehensive Income (Loss)

Comprehensive income consists of net income and other gains and losses affecting stockholders' equity that, under U.S. GAAP, are excluded from net income. Other comprehensive income (loss) includes net actuarial gains from defined benefit pension plans and losses on foreign currency translations.

The following table summarizes the changes in accumulated other comprehensive income (loss) for the year ended September 30, 2017.

(in millions)		Foreign Currency Translation Adjustment						on Benefits justment	nulated Other rehensive Loss
Balances as of September 30, 2016	\$	(20.1)	\$	(4.5)	\$ (24.6)				
Other comprehensive income (loss), net of tax before reclassifications		(1.4)		1.2	(0.2)				
Amounts reclassified from AOCI, net of tax		_		0.3	0.3				
Other comprehensive income (loss), net of tax		(1.4)		1.5	 0.1				
Balances as of September 30, 2017	\$	(21.5)	\$	(3.0)	\$ (24.5)				

Note 21 - Segment and Geographic Information

The Company reports its operating segments based on services provided to customers. The Company's business activities are managed as operating segments and organized into reportable segments as follows:

- Commercial Hedging (includes components Financial Agricultural (Ag) & Energy and LME Metals)
- · Global Payments
- Securities (includes components Equity Market-Making, Debt Trading, Investment Banking, and Asset Management)
- Physical Commodities (includes components Precious Metals and Physical Ag & Energy)
- Clearing and Execution Services (includes components Exchange-traded Futures and Options, FX Prime Brokerage, Correspondent Clearing, Independent Wealth Management, and Derivative Voice Brokerage)

Commercial Hedging

The Company serves its commercial customers through its team of risk management consultants, providing a high-value-added service that it believes differentiates the Company from its competitors and maximizes the opportunity to retain customers. The Company's risk management consulting services are designed to quantify and monitor commercial entities' exposure to commodity and financial risk. Upon assessing this exposure, the Company develops a plan to control and hedge these risks with post-trade reporting against specific customer objectives. Customers are assisted in the execution of their hedging strategies through a wide range of products from listed exchange-traded futures and options, to basic OTC instruments that offer greater flexibility, to structured OTC products designed for customized solutions.

The Company's services span virtually all traded commodity markets, with the largest concentrations in agricultural and energy commodities (consisting primarily of grains, energy and renewable fuels, coffee, sugar, cotton, and food service) and base metals products listed on the LME. The Company's base metals business includes a position as a Category One ring dealing member of the LME, providing execution, clearing and advisory services in exchange-traded futures and OTC products. The Company also provides execution of foreign currency forwards and options and interest rate swaps as well as a wide range of structured product solutions to commercial customers who are seeking cost-effective hedging strategies. Generally, customers direct their own trading activity and the Company's risk management consultants do not have discretionary authority to transact trades on behalf of customers.

Global Payments

The Company provides global payment solutions to banks and commercial businesses as well as charities and non-governmental organizations and government organizations. The Company offers payments services in more than 175 countries and 140 currencies, which it believes is more than any other payments solution provider, and provides competitive and transparent pricing. Its proprietary FXecute global payments platform is integrated with a financial information exchange ("FIX") protocol. This FIX protocol is an electronic communication method for the real-time exchange of information, and the Company believes it represents one of the first FIX offerings for cross-border payments in exotic currencies. FIX functionality allows customers to view real time market rates for various currencies, execute and manage orders in real-time, and view the status of their payments through the easy-to-use portal.

Additionally, as a member of the Society for Worldwide Interbank Financial Telecommunication ("SWIFT"), the Company is able to offer its services to large money center and global banks seeking more competitive international payments services.

Through this single comprehensive platform and our commitment to customer service, the Company believes it is able to provide simple and fast execution, ensuring delivery of funds in any of these countries quickly through its global network of approximately 300 correspondent banks. In this business, the Company primarily acts as a principal in buying and selling foreign currencies on a spot basis. The Company derives revenue from the difference between the purchase and sale prices.

The Company believes its customers value its ability to provide exchange rates that are significantly more competitive than those offered by large international banks, a competitive advantage that stems from its years of foreign exchange expertise focused on smaller, less liquid currencies.

Securities

The Company provides value-added solutions that facilitate cross-border trading and believes its customers value the Company's ability to manage complex transactions, including foreign exchange, utilizing its local understanding of market convention, liquidity and settlement protocols around the world. The Company's customers include U.S.-based regional and national broker-dealers and institutions investing or executing customer transactions in international markets and foreign institutions seeking access to the U.S. securities markets. The Company is one of the leading market makers in foreign securities, including unlisted ADRs, GDRs and foreign ordinary shares. The Company makes markets in over 3,600 ADRs, GDRs and foreign ordinary shares, of which over 2,000 trade in the OTC market. In addition, it will, on request, make prices in

more than 10,000 unlisted foreign securities. The Company is also a broker-dealer in Argentina where we are active in providing institutional executions in the local capital markets.

The Company acts as an institutional dealer in fixed income securities, including U.S. Treasury, U.S. government agency, agency mortgage-backed and asset-backed securities to a customer base including asset managers, commercial bank trust and investment departments, broker-dealers and insurance companies.

The Company also originates, structures and places debt instruments in the international and domestic capital markets. These instruments include complex asset-backed securities (primarily in Argentina) and domestic municipal securities. On occasion, the Company may invest its own capital in debt instruments before selling them. The Company also actively trades in a variety of international debt instruments and operates an asset management business in which it earns fees, commissions and other revenues for management of third party assets and investment gains or losses on its investments in funds and proprietary accounts managed either by its investment managers or by independent investment managers.

Physical Commodities

This segment consists of the Company's physical Precious Metals trading and Physical Agricultural and Energy commodity businesses. In Precious Metals, the Company provides a full range of trading and hedging capabilities, including OTC products, to select producers, consumers, and investors. In the Company's trading activities, it acts as a principal, committing its own capital to buy and sell precious metals on a spot and forward basis.

In the Company's Physical Ag & Energy commodity business, it acts as a principal to facilitate financing, structured pricing and logistics services to clients across the commodity complex, including energy commodities, grains, oil seeds, cotton, coffee, cocoa, edible oils and feed products. The Company provides financing to commercial commodity-related companies against physical inventories. The Company uses sale and repurchase agreements to purchase commodities evidenced by warehouse receipts, subject to a simultaneous agreement to sell such commodities back to the original seller at a later date.

Transactions where the sale and repurchase price are fixed upon execution, and meet additional required conditions, are accounted for as product financing arrangements, and accordingly no commodity inventory, purchases or sales are recorded. Transactions where the repurchase price is not fixed at execution do not meet all the criteria to be accounted for as product financing arrangements, and therefore are recorded as commodity inventory, purchases and sales.

INTL FCStone Ltd precious metals sales and cost of sales are presented on a net basis and included as a component of 'trading gains, net' in the consolidated income statements, in accordance with U.S GAAP accounting requirements for broker-dealers. Precious metals sales and cost of sales for subsidiaries that are not broker-dealers continue to be recorded on a gross basis.

Precious metals inventory held by subsidiaries that are not broker-dealers continues to be valued at the lower of cost or market value. Precious metals sales and cost of sales for subsidiaries that are not broker-dealers continue to be recorded on a gross basis. The agricultural commodity inventories are carried at net realizable value, which approximates fair value less disposal costs. The agricultural inventories have reliable, readily determinable and realizable market prices, have relatively insignificant costs of disposal and are available for immediate delivery. The Company records its Physical Ag & Energy commodities revenues on a gross basis.

Operating revenues and losses from its precious metals commodities derivatives activities are included in 'trading gains, net' in the consolidated income statements. Operating revenues and losses from our Physical Ag and Energy commodity business are included in 'cost of sales of physical commodities' in the consolidated income statements The Company generally mitigates the price risk associated with commodities held in inventory through the use of derivatives. The Company does not elect hedge accounting under U.S. GAAP in accounting for this price risk mitigation. The Company's management continues to evaluate performance and allocated resources on an operating revenue basis.

Clearing and Execution Services (CES)

The Company provides competitive and efficient clearing and execution in all major futures and securities exchanges globally as well as prime brokerage in all major foreign currency pairs and swap transactions. Through its platform, customer orders are accepted and directed to the appropriate exchange for execution. The Company then facilitates the clearing of customers' transactions. Clearing involves the matching of customers' trades with the exchange, the collection and management of customer margin deposits to support the transactions, and the accounting and reporting of the transactions to customers.

As of September 30, 2017, the Company held \$2.2 billion in required customer segregated assets, which it believes makes it the third largest independent futures commission merchant ("FCM") in the United States not affiliated with a major financial institution or commodity intermediary, end-user or producer, as measured by required customer segregated assets. The Company seeks to leverage its capabilities and capacity by offering facilities management or outsourcing solutions to other FCM's.

Following the Company's acquisition of the Sterne Agee correspondent clearing business, it is an independent full-service provider to introducing broker-dealers ("IBD's") of clearing, custody, research, syndicated and security-based lending products and services, including a proprietary technology platform which offers seamless connectivity to ensure a positive customer experience through the clearing and settlement process. Also as part of this transaction, the Company acquired Sterne Agee's independent wealth management business which offers a comprehensive product suite to retail customers nationwide. As a result it is one of the leading mid-market clearer's in the securities industry, with approximately 50 correspondent clearing relationships with over \$15 billion in assets under management or administration as of September 30, 2017.

In addition, the Company believes it is one of the largest non-bank prime brokers and swap dealers in the world. Through this offering, it provides prime brokerage foreign exchange services to financial institutions and professional traders. The Company provides its customers with the full range of OTC products, including 24-hour a day execution of spot, forwards and options as well as non-deliverable forwards in both liquid and exotic currencies. The Company also operates a proprietary foreign exchange desk that arbitrages the exchange-traded foreign exchange markets with the cash markets.

Following the October 1, 2016 acquisition of ICAP plc's London-based EMEA oil voice brokerage business, the Company employs over 30 employees providing brokerage services across the fuel, crude and middle distillates markets with over 200 well known commercial and institutional customers throughout Europe, the Middle East and Africa.

The total revenues reported combine gross revenues for the physical commodities business and net revenues for all other businesses. In order to reflect the way that the Company's management views the results, the tables below also reflect the segment contribution to 'operating revenues', which is shown on the face of the consolidated income statements and which is calculated by deducting physical commodities cost of sales from total revenues.

Segment data includes the profitability measure of net contribution by segment. Net contribution is one of the key measures used by management to assess the performance of each segment and for decisions regarding the allocation of the Company's resources. Net contribution is calculated as revenue less direct cost of sales, transaction-based clearing expenses, variable compensation, introducing broker commissions, and interest expense. Variable compensation paid to risk management consultants/traders generally represents a fixed percentage of an amount equal to revenues generated, and in some cases, revenues produced less transaction-based clearing charges, base salaries and an overhead allocation.

Segment data also includes segment income which is calculated as net contribution less non-variable direct expenses of the segment. These non-variable direct expenses include trader base compensation and benefits, operational employee compensation and benefits, communication and data services, business development, professional fees, bad debts and other direct expenses.

Inter-segment revenues, charges, receivables and payables are eliminated upon consolidation, except revenues and costs related to foreign currency transactions undertaken on an arm's length basis by the foreign exchange trading business for the securities business. The foreign exchange trading business competes for this business as it does for any other business. If its rates are not competitive, the securities businesses buy or sell their foreign currency through other market counterparties.

On a recurring basis, the Company sweeps excess cash from certain operating segments to a centralized corporate treasury function in exchange for an intercompany receivable asset. The intercompany receivable asset is eliminated during consolidation, and therefore this practice may impact reported total assets between segments.

Information concerning operations in these segments of business is shown in accordance with the Segment Reporting Topic of the ASC as follows:

	Year Ended September 30,			30,	0,		
(in millions)		2017		2016		2015	
Total revenues:							
Commercial Hedging	\$	244.6	\$	236.1	\$	262.4	
Global Payments		89.2		73.2		77.1	
Securities		151.7		175.2		129.8	
Physical Commodities		28,684.4		14,120.5		34,092.0	
Clearing and Execution Services		259.8		151.1		123.4	
Corporate unallocated		(6.1)		(1.2)		8.5	
Total	\$	29,423.6	\$	14,754.9	\$	34,693.2	
Operating revenues (loss):					-		
Commercial Hedging	\$	244.6	\$	236.1	\$	262.4	
Global Payments		89.2		73.2		77.1	
Securities		151.7		175.2		129.8	
Physical Commodities		44.8		36.6		23.1	
Clearing and Execution Services		259.8		151.1		123.4	
Corporate unallocated		(6.1)		(1.2)		8.5	
Total	\$	784.0	\$	671.0	\$	624.3	
Net operating revenues (loss):					-		
Commercial Hedging	\$	194.3	\$	188.2	\$	214.7	
Global Payments	Ψ	80.6	Ψ	65.3	.	68.5	
Securities		94.6		121.9		88.6	
Physical Commodities		37.3		31.5		21.2	
Clearing and Execution Services		102.2		48.8		38.3	
Corporate unallocated		(16.4)		(11.8)		0.5	
Total	\$	492.6	\$	443.9	\$	431.8	
Net contribution:			· —		Ť		
(Revenues less cost of sales, transaction-based clearing expenses, variable bonus compensation, introducing broker							
commissions and interest expense):							
Commercial Hedging Global Payments	\$	141.8	\$	134.4	\$	151.7	
Securities		64.4		52.2		54.5	
Physical Commodities		75.6		97.5		67.4	
Clearing and Execution Services		27.2		23.4		16.9	
Total		78.0		39.5		30.1	
Segment income:	\$	387.0	\$	347.0	\$	320.6	
(Net contribution less non-variable direct segment costs):							
Commercial Hedging	\$	72.8	\$	68.7	\$	85.6	
Global Payments		50.6		39.8		43.3	
Securities		46.6		69.4		40.5	
Physical Commodities (1)		(31.4)		13.3		5.8	
Clearing and Execution Services		30.4		14.8		12.9	
Total	\$	169.0	\$	206.0	\$	188.1	
Reconciliation of segment income to income from operations, before tax:							
Segment income	\$	169.0	\$	206.0	\$	188.1	
Costs not allocated to operating segments		153.8		133.3		110.0	
Income from operations, before tax	\$	15.2	\$	72.7	\$	78.1	

⁽¹⁾ During the fourth quarter of fiscal 2017, the Company recorded a charge to earnings of \$47.0 million, to record an allowance for doubtful accounts related to a bad debt incurred in the physical coal business conducted solely in INTL Asia Pte. Ltd., with a coal supplier, as further discussed in Note 2.

(in millions)	As of September 30, 2017		As of September 30, 2016				of September 30, 2015
Total assets:							
Commercial Hedging	\$ 1,650.3	\$	1,637.5	\$	1,548.1		
Global Payments	199.5		191.4		207.3		
Securities	2,101.7		2,130.7		1,861.0		
Physical Commodities	339.5		258.0		190.9		
Clearing and Execution Services	1,818.9		1,617.4		1,163.8		
Corporate unallocated	 133.5		115.3		98.9		
Total	\$ 6,243.4	\$	5,950.3	\$	5,070.0		

Information regarding revenues and operating revenues for the years ended September 30, 2017, 2016, and 2015, and information regarding long-lived assets (defined as property, equipment, leasehold improvements and software) as of September 30, 2017, 2016, and 2015 in geographic areas were as follows:

	Year Ended			ided September 30,			
(in millions)	2017		2016			2015	
Total revenues:							
United States	\$	1,168.0	\$	817.1	\$	25,959.0	
Europe		166.9		463.5		121.2	
South America		53.9		64.8		49.0	
Asia		28,030.3		13,405.1		8,560.0	
Other		4.5		4.4		4.0	
Total	\$	29,423.6	\$	14,754.9	\$	34,693.2	
Operating revenues:							
United States	\$	529.4	\$	457.0	\$	424.3	
Europe		166.9		120.2		125.0	
South America		54.0		64.8		49.0	
Asia		29.2		24.6		21.9	
Other		4.5		4.4		4.1	
Total	\$	784.0	\$	671.0	\$	624.3	
(in millions)	As of September 30, 2017		september As of September , 2017 30, 2016		As o	of September 30, 2015	
Long-lived assets, as defined:							
United States	\$	29.7	\$	23.3	\$	13.8	
Europe		7.3		4.8		4.0	
South America		1.5		1.2		1.7	
Asia		0.2		0.1		0.2	
Total	\$	38.7	\$	29.4	\$	19.7	

Note 22 – Quarterly Financial Information (Unaudited)

The Company has set forth certain quarterly unaudited financial data for the past two years in the tables below:

For the 2017 Fiscal Quarter Ended

		For the 2017 Fiscal Quarter Ended								
(in millions, except per share amounts)	Se	September 30 ⁽¹⁾ June 30 March 31			March 31	December 31				
Total revenues	\$	12,382.5	\$ 5,505.		\$	5,505.9	\$	5,460.8	\$	6,074.4
Cost of sales of physical commodities		12,177.4		5,308.3		5,265.0		5,888.9		
Operating revenues		205.1		197.6		195.8		185.5		
Transaction-based clearing expenses		35.1		33.9		33.7		33.6		
Introducing broker commissions		26.9		29.2		28.2		28.7		
Interest expense		12.0		11.2		10.0		8.9		
Net operating revenues		131.1		123.3		123.9		114.3		
Compensation and benefits		73.0		75.5		76.6		70.6		
Bad debts		0.4		0.1		1.3		2.5		
Bad debt on physical coal		47.0		_		_		_		
Other expenses		33.2		32.7		31.7		32.8		
Total compensation and other expenses		153.6		108.3		109.6		105.9		
(Loss) income from operations, before tax		(22.5)		15.0		14.3		8.4		
Income tax expense		1.1		2.3		3.3		2.1		
Net (loss) income	\$	(23.6)	\$	12.7	\$	11.0	\$	6.3		
Net basic (loss) earnings per share	\$	(1.27)	\$	0.67	\$	0.58	\$	0.34		
Net diluted (loss) earnings per share	\$	(1.27)	\$	0.66	\$	0.58	\$	0.34		

⁽¹⁾ During the fourth quarter of fiscal 2017, the Company recorded a charge to earnings of \$47.0 million, to record an allowance for doubtful accounts related to a bad debt incurred in the physical coal business conducted solely in INTL Asia Pte. Ltd., with a coal supplier, as further discussed in Note 2.

For the 2016 Fiscal Quarter Ended

(in millions, except per share amounts)	September 30	eptember 30 June 30 March 31		March 31	December 31					
Total revenues	\$ 2,777.6	\$	4,868.5	\$	3,708.9	\$	3,399.9			
Cost of sales of physical commodities	2,599.0		4,693.5		3,542.8		3,248.6			
Operating revenues	178.6		175.0		166.1		151.3			
Transaction-based clearing expenses	32.0		35.2		32.9		29.8			
Introducing broker commissions	28.1		14.8		13.2		12.8			
Interest expense	7.5		7.7		7.1		6.0			
Net operating revenues	111.0		117.3		112.9		102.7			
Compensation and benefits	66.2		69.4		65.2		63.1			
Bad debts	(0.2)		_		2.6		2.0			
Other expenses	32.0		26.5		25.1		25.5			
Total compensation and other expenses	98.0		95.9		92.9		90.6			
Gain on acquisition	6.2		_		_		_			
Income from operations, before tax	19.2		21.4		20.0		12.1			
Income tax expense	2.4		6.8		5.5		3.3			
Net income	\$ 16.8	\$	14.6	\$	14.5	\$	8.8			
Net basic earnings per share	\$ 0.91	\$	0.79	\$	0.77	\$	0.47			
Net diluted earnings per share	\$ 0.90	\$	0.78	\$	0.76	\$	0.46			

INTL FCStone Inc. Condensed Balance Sheets Parent Company Only

(in millions)	September 30, 2017		September 30, 2016	
ASSETS				
Cash and cash equivalents	\$	2.0	\$	1.3
Deposits and receivables from broker-dealers, clearing organizations and counterparties		_		2.9
Receivable from subsidiaries, net		3.8		3.6
Notes receivable, net		4.8		6.9
Income taxes receivable		8.6		14.0
Investment in subsidiaries ⁽¹⁾		312.3		316.3
Financial instruments owned, at fair value		_		1.3
Deferred income taxes, net		26.5		15.7
Property and equipment, net		24.8		12.7
Other assets		7.6		16.2
Total assets	\$	390.4	\$	390.9
LIABILITIES AND EQUITY				
Liabilities:				
Accounts payable and other accrued liabilities	\$	19.8	\$	27.7
Payable to customers		2.1		4.6
Payable to lenders under loans		152.0		139.3
Payable to subsidiaries, net		49.4		17.1
Senior unsecured notes		_		44.5
Financial instruments sold, not yet purchased, at fair value		25.3		35.9
Total liabilities		248.6		269.1
Equity:				
INTL FCStone Inc. (Parent Company Only) stockholders' equity:				
Preferred stock, \$0.01 par value. Authorized 1,000,000 shares; no shares issued or outstanding				
Common stock, \$0.01 par value. Authorized 30,000,000 shares; 20,855,243 issued and 18,733,286 outstanding at September 30, 2017 and 20,557,175 issued and 18,435,218 outstanding at September 30, 2016		0.2		0.2
Common stock in treasury, at cost - 2,121,957 shares at September 30, 2017 and 2016		(46.3)		(46.3)
Additional paid-in capital		259.0		249.4
Retained earnings ⁽¹⁾		(71.1)		(81.5)
Total INTL FCStone Inc. (Parent Company Only) stockholders' equity		141.8		121.8
Total liabilities and equity	\$	390.4	\$	390.9

⁽¹⁾ Within the Condensed Balance Sheets and Condensed Statements of Operations of INTL FCStone Inc. - Parent Company Only, the Company has accounted for its investment in wholly owned subsidiaries using the cost method of accounting. Under this method, the Company's share of the earnings or losses of such subsidiaries are not included in the Condensed Balance Sheet or Condensed Statements of Operations. If the accounting for its investment in wholly owned subsidiaries were presented under the equity method of accounting, investment in subsidiaries and retained earnings would each increase by \$332.6 million as of September 30, 2017, respectively, and \$336.6 million, as of September 30, 2016, respectively.

INTL FCStone Inc. Condensed Statements of Operations Parent Company Only

		Year Ended September 30,		
(in millions)	2017	2016	2015	
Revenues:				
Management fees from affiliates	\$ 39.	1 \$ 30.1	\$ 26.6	
Trading (losses) gains, net	(1.	0) 0.7	3.2	
Consulting fees	_	- 2.2	2.1	
Interest income	1.	2 1.8	4.6	
Dividend income from subsidiaries ⁽²⁾	52.	7 31.0	6.0	
	92.	0 65.8	42.5	
Interest expense	14.	4 13.4	12.7	
Net revenues	77.	6 52.4	29.8	
Non-interest expenses:				
Compensation and benefits	60.	3 52.8	43.5	
Clearing and related expenses	1.	2 1.7	1.2	
Introducing broker commissions	_	- 0.6	0.5	
Communication and data services	7.	3 6.7	5.7	
Occupancy and equipment rental	2.	5 2.8	2.1	
Professional fees	3.	7 4.8	4.6	
Travel and business development	2.	7 1.7	1.4	
Depreciation and amortization	3.	3 2.5	1.8	
Bad debts and impairments	_	- 0.2	1.6	
Management services fees to affiliates	_	- 1.2	4.3	
Other	13.	0 11.7	10.2	
Total non-interest expenses	94.	0 86.7	76.9	
Gain on acquisition	_	- 6.2	· —	
Loss from operations, before tax	(16.	4) (28.1	.) (47.1)	
Income tax benefit	26.	8 24.7	19.4	
Net income (loss)	\$ 10.	4 \$ (3.4	\$ (27.7)	

⁽²⁾ Within the Condensed Balance Sheets and Condensed Statements of Operations of INTL FCStone Inc. - Parent Company Only, the Company has accounted for its investment in wholly owned subsidiaries using the cost method of accounting. Under this method, the Company's share of the earnings or losses of such subsidiaries are not included in the Condensed Balance Sheet or Condensed Statements of Operations. If the accounting for its investment in wholly owned subsidiaries were presented under the equity method of accounting, revenues would include a loss from investment in subsidiaries of \$4.0 million for the year ended September 30, 2017, and income from investment in subsidiaries of \$58.1 million and \$83.4 million for the years ended September 30, 2016 and 2015, respectively.

INTL FCStone Inc. Condensed Statements of Cash Flows Parent Company Only

		Year Ended September 30,					
(in millions)		2017		2016	2015		
Cash flows from operating activities:							
Net income (loss)	\$	10.4	\$	(3.4) \$	(27.7)		
Adjustments to reconcile net loss to net cash (used in) provided by operating activities:							
Depreciation and amortization		3.3		2.5	1.8		
Provision for impairments		_		0.2	1.6		
Deferred income taxes		(10.7)		(3.3)	4.6		
Amortization and extinguishment of debt issuance costs		1.7		1.0	0.8		
Amortization of share-based compensation expense		5.5		5.1	3.6		
Gain on acquisition		_		(6.2)	_		
Changes in operating assets and liabilities:							
Deposits and receivables from broker-dealers, clearing organizations, and counterparties		2.9		(2.8)	_		
Receivables from subsidiaries, net		(0.3)		(3.1)	_		
Due to/from subsidiaries		27.0		(86.6)	33.2		
Notes receivable, net		2.1		39.1	(7.8)		
Income taxes receivable		5.4		10.3	(11.4)		
Financial instruments owned, at fair value		1.3		1.7	(3.0)		
Other assets		7.8		0.3	(3.9)		
Accounts payable and other accrued liabilities		(7.8)		0.4	12.6		
Payable to customers		(2.5)		(26.1)	4.9		
Financial instruments sold, not yet purchased, at fair value		(10.6)		35.9	_		
Net cash provided by (used in) operating activities		35.5		(35.0)	9.3		
Cash flows from investing activities:				(331)			
Capital contribution in affiliates		_		(48.4)	(22.4)		
Capital withdrawals from affiliates		_		_	7.8		
Purchase of property and equipment		(6.1)		(5.5)	(7.8)		
Net cash used in investing activities		(6.1)		(53.9)	(22.4)		
Cash flows from financing activities:	_	(0.1)		(55.5)	(22.4)		
Net change in lenders under loans		13.5		108.5	13.0		
Proceeds from note payable		15.5		100.5	4.0		
Payments of notes payable		(0.8)		(0.8)			
Repayment of senior unsecured notes		(45.5)		(0.6)	(0.4)		
Payments related to earn-outs on acquisitions		(45.5)		(3.0)	(2.2)		
Share repurchase		_		(2.9)	(2.2)		
Debt issuance costs		_		(19.5)	(4.7)		
Exercise of stock options		- 2.4		(1.9)	(0.1)		
Income tax benefit on stock options and awards		3.4		3.5	2.5		
Net cash (used in) provided by financing activities		0.7	_	0.8	0.5		
Net increase (decrease) in cash and cash equivalents	<u> </u>	(28.7)		87.7	12.6		
Cash and cash equivalents at beginning of period		0.7		(1.2)	(0.5)		
Cash and cash equivalents at end of period		1.3		2.5	3.0		
Supplemental disclosure of cash flow information:	\$	2.0	\$	1.3 \$	2.5		
Cash paid for interest	\$	8.2	\$	9.0 \$	11.9		
Income taxes (received) paid, net of cash refunds	\$	(22.3)	\$	(33.8) \$	(12.9)		
Supplemental disclosure of non-cash investing and financing activities:							
Additional consideration payable related to acquisitions	\$	(0.2)	\$	(0.4) \$	1.9		

Item 9. Changes in and Disagreements with Accountants on Accounting and Financial Disclosure

None.

Item 9A. Controls and Procedures

(a) Evaluation of Disclosure Controls and Procedures

In connection with the filing of this Form 10-K, our management, including our Chief Executive Officer and Chief Financial Officer, evaluated the effectiveness of the design and operation of our disclosure controls and procedures (as such term is defined in Rules 13a-15(e) and 15d-15(e) under the Securities Exchange Act of 1934, as amended (the "Exchange Act")) as of September 30, 2017. We seek to design our disclosure controls and procedures to provide reasonable assurance that the reports we file or submit under the Exchange Act contain the required information and that we submit these reports within the time periods specified in SEC rules and forms. We also seek to design these controls and procedures to ensure that we accumulate and communicate correct information to our management, including our Chief Executive Officer and Chief Financial Officer, as appropriate, to allow timely decisions regarding required disclosure.

Based upon that evaluation, our Chief Executive Officer and Chief Financial Officer have concluded that our disclosure controls and procedures were not effective as of September 30, 2017, based on the material weaknesses discussed in Management's Report on Internal Control over Financial Reporting described below.

Notwithstanding such material weaknesses in internal control over financial reporting, our management concluded that the consolidated financial statements in this annual report on Form 10-K present fairly, in all material respects, the Company's financial position, results of operations and cash flows as of the dates, and for the periods presented, in conformity with U.S. generally accepted accounting principles ("U.S. GAAP").

(b) Management's Report on Internal Control Over Financial Reporting

Our management is responsible for establishing and maintaining adequate internal control over financial reporting, as such term is defined in Exchange Act Rule 13a-15(f) and 15d-15(f). Our internal control over financial reporting is a process designed to provide reasonable assurance regarding the reliability of financial reporting and the preparation of financial statements for external purposes in accordance with U.S. GAAP. Our internal control over financial reporting includes those policies and procedures that: (i) pertain to the maintenance of records that in reasonable detail accurately and fairly reflect the transactions and dispositions of the assets of the Company; (ii) provide reasonable assurance that transactions are recorded as necessary to permit preparation of financial statements in accordance with U.S. GAAP, and that receipts and expenditures of the Company are being made only in accordance with authorizations of management and directors of the Company; and (iii) provide reasonable assurance regarding prevention or timely detection of unauthorized acquisition, use or disposition of the Company's assets that could have a material effect on the financial statements.

There are limitations inherent in any internal control, such as the possibility of human error and the circumvention or overriding of controls. A control system, no matter how well conceived and operated, can provide only reasonable, not absolute, assurance that the objectives of the control system are met, and may not prevent or detect misstatements. As conditions change over time, so too may the effectiveness of internal controls.

A material weakness is a deficiency, or a combination of deficiencies, in internal control over financial reporting such that there is a reasonable possibility that a material misstatement of our annual or interim financial statements will not be prevented or detected on a timely basis.

Management, with the participation of our Chief Executive Officer and Chief Financial Officer, evaluated the Company's internal control over financial reporting as of September 30, 2017, based on the framework in Internal Control - Integrated Framework (2013) issued by the Committee of Sponsoring Organizations (COSO) of the Treadway Commission. Based on management's assessment using these criteria, management identified the following deficiencies in our internal control over financial reporting as of September 30, 2017.

Management concluded that the Company did not:

- Design, conduct and document an effective continuous risk assessment process related to new business lines, specifically at one of the Company's Singapore subsidiaries, to identify, analyze and monitor risks impacting financial reporting, and implement business process level controls and monitoring activities that are responsive to those risks.
- Design and operate effective process level controls related to physical coal trading activities in the Company's Singapore subsidiary, INTL Asia Pte. Ltd., specifically, the Company did not:
 - Design and operate controls over the existence of physical commodities inventory.

- Design and operate controls over the completeness, existence, accuracy and valuation of amounts due to be reimbursed by an INTL Asia Pte. Ltd. supplier, including demurrage and other fees related to physical coal business activities, which are recorded within deposits with and receivables from broker-dealers, clearing organizations and counterparties, net.
- Establish appropriate segregation of duties within the purchasing, accounts payable and cash disbursements process.

These deficiencies resulted in immaterial misstatements related to amounts due to be reimbursed by an INTL Asia Pte. Ltd. supplier and payable to customers related to physical coal business activities for each of the interim periods during the year ended September 30, 2017, which were corrected in the consolidated balance sheet as of September 30, 2017. However, these control deficiencies created a reasonable possibility that a material misstatement to the consolidated financial statements would not have been prevented or detected on a timely basis. Accordingly, our management concluded that the deficiencies represented material weaknesses in our internal control over financial reporting as of September 30, 2017.

KPMG LLP was engaged to audit the effectiveness of our internal control over financial reporting as of September 30, 2017 and issued an adverse audit report regarding their assessment of the effectiveness of internal control over financial reporting which is included on page 63 in this Annual Report on Form 10-K.

(c) Remediation Steps to Address Material Weaknesses

Management, and the Company's Board of Directors, is focused on improving the Company's processes and internal controls. Management, with the concurrence of the Audit Committee of the Board of Directors of the Company, has directed management to proceed with a remediation plan. The following actions and plans have been or are currently being implemented:

- We have ceased and exited the physical coal business, which was only conducted in INTL Asia Pte. Ltd. Additionally, we have evaluated other business lines located in INTL Asia Pte. Ltd. to determine the effects, if any, of these control deficiencies on those business lines. Management has determined that these control deficiencies do not exist within those other business lines.
- We will introduce new policies requiring an internal audit of business process level controls and monitoring activities subsequent to new businesses
 to ensure that information systems, business processes, internal controls, monitoring activities and personnel are fully aligned with our control
 environment and financial reporting objectives.
- We will introduce a new policy requiring quarterly analysis by management, including consideration of changes in risk assessment, of new business
 lines in order to conduct and document an effective continuous risk assessment process to identify, analyze, and monitor risks impacting financial
 reporting, and implement business process level controls and monitoring activities that are responsive to those risks.

(d) Changes in Internal Control Over Financial Reporting

During the fourth quarter of 2017, the Company implemented a new trading system related to certain over-the-counter ("OTC") commodities business activities. As a result of the new trading system, the Company began to internally value certain OTC derivative positions that were previously valued by an unrelated third party. As such, we have implemented new internal controls related to internally valued OTC derivative transactions. Except as previously discussed above for controls that were not operating in earlier periods, there were no changes in our internal controls over financial reporting that occurred during the quarter ended September 30, 2017 that materially affected, or are reasonably likely to materially affect, our internal control over financial reporting.

Item 9B. Other Information

None.

PART III

Item 10. Directors, Executive Officers and Corporate Governance

We will include a list of our executive officers and biographical and other information about them and our directors in the definitive Proxy Statement for our 2018 Annual Meeting of Stockholders to be held on February 14, 2018. We will file the proxy within 120 days of the end of our fiscal year ended September 30, 2017 (the "2018 Proxy Statement"). The 2018 Proxy Statement is incorporated herein by reference. Information about our Audit Committee may be found in the Proxy Statement. That information is incorporated herein by reference.

We adopted a code of ethics that applies to the directors, officers and employees of the Company and each of its subsidiaries. The code of ethics is publicly available on our Website at www.intlfcstone.com/ethics.aspx. If we make any substantive amendments to the code of ethics or grant any waiver, including any implicit waiver, from a provision of the code to our Chief Executive Officer, Chief Financial Officer, or Chief Accounting Officer, we will disclose the nature of the amendment or waiver on that website or in a report on Form 8-K.

Item 11. Executive Compensation

We will include information relating to our executive officer and director compensation and the compensation committee of our board of directors in the 2018 Proxy Statement and is incorporated herein by reference.

Item 12. Security Ownership of Certain Beneficial Owners and Management and Related Stockholder Matters

We will include information relating to security ownership of certain beneficial owners of our common stock and information relating to the security ownership of our management in the 2018 Proxy Statement and is incorporated herein by reference.

The following table provides information generally as of September 30, 2017, the last day of fiscal 2017, regarding securities to be issued on exercise of stock options, and securities remaining available for issuance under our equity compensation plans that were in effect during fiscal 2017.

<u>Plan Category</u>	Number of securities to be issued upon exercise of outstanding options, warrants and rights		ighted average exercise e of outstanding options, warrants and rights	Number of securities remaining available for future issuance under equity compensation plans
Equity compensation plans approved by stockholders	881,403	\$	27.31	652,494
Equity compensation plans not approved by stockholders	_		_	_
Total	881,403	\$	27.31	652,494

Item 13. Certain Relationships and Related Transactions, and Director Independence

We will include information regarding certain relationships and related transactions and director independence in the 2018 Proxy Statement and is incorporated herein by reference.

Item 14. Principal Accountant Fees and Services

Information regarding principal accountant fees and services will be included in the 2018 Proxy Statement and is incorporated herein by reference.

PART IV

Item 15. Exhibits

- 3.1 Amended and Restated Certificate of Incorporation (incorporated by reference from the Company's Form 8-K filed with the SEC on October 9, 2009).
- 3.2 Amended and Restated By-laws (incorporated by reference from the Company's Quarterly Report on Form 10-Q filed with the SEC on August 14, 2007).
- 4.1 International Assets Holding Corporation 2003 Stock Option Plan (incorporated by reference from the Company's Proxy Statement on Schedule 14A filed on January 14, 2003).
- 4.2 Amendment to International Assets Holding Corporation 2003 Stock Option Plan (incorporated by reference from the Company's Proxy Statement on Form 14A filed with the SEC on February 11, 2004).
- 4.3 Amendment to International Assets Holding Corporation 2003 Stock Option Plan (incorporated by reference from the Company's Proxy Statement on Form 14A filed with the SEC on January 23, 2006).
- 4.4 INTL FCStone Inc. 2013 Stock Option Plan (incorporated by reference from the Company's Proxy Statement on Schedule 14A filed on January 11, 2013).
- 10.1 Registration Rights Agreement, dated October 22, 2002, by and between the Company, and Sean O'Connor (incorporated by reference from the Company's Form 8-K filed with the SEC on October 24, 2002).
- 10.2 First Amendment to Registration Rights Agreement, dated December 6, 2002, by and between the Company and Sean O'Connor (incorporated by reference from the Company's Form 8-K filed with the SEC on December 10, 2002).
- 10.3 Registration Rights Agreement, dated October 22, 2002, by and between the Company and Scott Branch (incorporated by reference from the Company's Form 8- K filed with the SEC on October 24, 2002).
- 10.4 First Amendment to Registration Rights Agreement, dated December 6, 2002, by and between the Company and Scott Branch (incorporated by reference from the Company's Form 8-K filed with the SEC on December 10, 2002).
- 10.5 Registration Rights Agreement, dated October 22, 2002, by and between the Company and John Radziwill (incorporated by reference from the Company's Form 8-K filed with the SEC on October 24, 2002).
- 10.6 First Amendment to Registration Rights Agreement, dated December 6, 2002, by and between the Company and John Radziwill (incorporated by reference from the Company's Form 8-K filed with the SEC on December 10, 2002).
- 10.7 Employment Agreement, effective December 1, 2004, by and between the Company and Brian T. Sephton (incorporated by reference from the Company's Form 8-K, as filed with the SEC on November 24, 2004).
- 10.8 2012 Restricted Stock Plan (incorporated by reference from the Company's Proxy Statement on Form 14A filed with the SEC on January 13, 2012).
- 10.9 INTL FCStone Inc. 2016 Executive Performance Plan (incorporated by reference from the Company's Proxy Statement on Form 14A filed with the SEC on January 15, 2016).
- 10.10 INTL FCStone Inc. 2016 Long-Term Performance Incentive Plan (incorporated by reference from the Company's Proxy Statement on Form 14A filed with the SEC on January 15, 2016).
- 10.11 2017 Restricted Stock Plan (incorporated by reference from the Company's Proxy Statement on Form 14A filed with the SEC on January 13, 2017).
- 10.12 Farmers Commodities Corporation Supplemental Nonqualified Pension Plan (incorporated by reference from Amendment No. 2 to the Registration Statement on Form S-4 filed by FCStone Group, Inc. with the SEC on December 9, 2004)
- 10.13 Form of Director Indemnification Agreement (incorporated by reference from Amendment No. 3 to the Registration Statement on Form S-4 filed by FCStone Group, Inc. with the SEC on December 30, 2004)
- 10.14 Credit Agreement made as of September 20, 2013 by and between INTL FCStone Inc. as Borrower, the Subsidiaries of INTL FCStone Inc. identified therein, as guarantors, Bank of America, N.A., as Administrative Agent, Swing Line Lender and L/C Issuer, Bank of America Merrill Lynch and Capital One, N.A., as Joint Lead Arrangers and Joint Book Managers, Bank Hapoalim B.M., BMO Harris Bank N.A. and The Korea Development Bank, New York Branch, as additional Lenders, and with the lenders from time to time parties thereto (incorporated by reference from the Company's Current Report on Form 8-K filed with the SEC on September 24, 2013).
- 10.15 First Amendment to Credit Agreement, made as of April 18, 2014, by and between INTL FCStone Inc., as Borrower, the Subsidiaries of INTL FCStone Inc. identified therein, as Guarantors, with Bank of America, N.A., as Administrative Agent, Swing Line Lender and L/C Issuer, Bank of America Merrill Lynch and Capital One, N.A., as Joint Lead Arrangers and Joint Book Managers, Bank Hapoalim B.M., BMO Harris Bank N.A. and The Korea Development Bank, New York Branch, as additional Lenders (incorporated by reference from the Company's Current Report on Form 8-K filed with the SEC on April 22, 2014).

- 10.16 Second Amendment to Credit Agreement entered into as of May 12, 2015 with Bank of America, N.A., as Administrative Agent, Lender, L/C Issuer and Swing Line Lender, Capital One, N.A., Bank Hapoalim B.M., BMO Harris Bank N.A. and The Korea Development Bank, New York Branch, as additional Lenders, and with the lenders from time to time parties thereto (incorporated by reference from the Company's Current Report on Form 8-K filed with the SEC on May 18, 2015).
- 10.17 Third Amendment to Credit Agreement entered into as of March 18, 2016 with Bank of America, N.A., as Administrative Agent, Lender, L/C Issuer and Swing Line Lender, Capital One, N.A., as Syndication Agent and a Lender, Bank Hapoalim B.M., BMO Harris Bank N.A. BankUnited, N.A., and Barclays Bank PLC, as additional Lenders, and with the lenders from time to time parties thereto (incorporated by reference from the Company's Current Report on Form 8-K filed with the SEC on March 23, 2016).
- 10.18 Fourth Amendment to Credit Agreement entered into as of May 26, 2017 with Bank of America, N.A., as Administrative Agent, Lender, L/C Issuer and Swing Line Lender, Capital One, N.A., as Syndication Agent and a Lender, Bank Hapoalim B.M., BMO Harris Bank N.A. BankUnited, N.A., and Barclays Bank PLC, as additional Lenders, and with the lenders from time to time parties thereto. *
- 10.19 Fifth Amendment to Credit Agreement entered into as of November 30, 2017 with Bank of America, N.A., as Administrative Agent, Lender, L/C Issuer and Swing Line Lender, Capital One, N.A., as Syndication Agent and a Lender, Bank Hapoalim B.M., BMO Harris Bank N.A. BankUnited, N.A., and Barclays Bank PLC, as additional Lenders, and with the lenders from time to time parties thereto. *
- 10.20 Amended and Restated Credit Agreement, made as of June 21, 2010, by and between FCStone, LLC, as borrower, FCStone Group, Inc., as a guarantor, International Assets Holding Corporation, as a guarantor, Bank of Montreal, as administrative agent, BMO Capital Markets, as Sole Lead Arranger, and the lenders party thereto (incorporated by reference from the Company's Current Report on Form 8-K filed with the SEC on June 24, 2010).
- 10.21 Loan Authorization Agreement entered into as of May 5, 2015, by and between FCStone, LLC, as Borrower, and BMO Harris Bank N.A., as Bank (incorporated by reference from the Company's Current Report on Form 8-K filed with the SEC on May 8, 2015).
- 10.22 Reaffirmation and Assumption entered into as of June 30, 2015 with BMO Harris Bank N.A. (incorporated by reference from the Company's Current Report on Form 8-K filed with the SEC on July 7, 2015).
- 10.23 Tenth Amendment to Amended and Restated Credit Agreement entered into as of April 4, 2017 with Bank of Montreal, as Administrative Agent, and BMO Harris Financing, Inc., as a lender party thereto. *
- 10.24 Eleventh Amendment to Amended and Restated Credit Agreement entered into as of September 13, 2017 with Bank of Montreal, as Administrative Agent, and BMO Harris Financing, Inc., as a lender party thereto. *
- 10.25 Twelfth Amendment to Amended and Restated Credit Agreement entered into as of December 13, 2017 with Bank of Montreal, as Administrative Agent, and BMO Harris Financing, Inc., as a lender party thereto. *
- 10.26 Amended and Restated Credit Agreement, entered into as of March 15, 2016, by and among FCStone Merchant Services, LLC, as Borrower, INTL FCStone Inc., as Guarantor, Bank of Montreal, as Administrative Agent and a Lender, BMO Capital Markets, as Sole Lead Arranger and Sole Book Runner, and the lenders party thereto). (incorporated by reference from the Company's Current Report on Form 10-K filed with the SEC on December 14, 2016).
- 10.27 First Amendment to Amended and Restated Credit Agreement, entered into as of April 29, 2016, by and among FCStone Merchant Services, LLC, as Borrower, INTL FCStone Inc., as Guarantor, Bank of Montreal, as Administrative Agent and a Lender, BMO Capital Markets, as Sole Lead Arranger and Sole Book Runner, and the lenders party thereto), (incorporated by reference from the Company's Current Report on Form 10-K filed with the SEC on December 14, 2016).
- 10.28 Second Amendment to Amended and Restated Credit Agreement, entered into as of November 14, 2016, by and among FCStone Merchant Services, LLC, as Borrower, INTL FCStone Inc., as Guarantor, Bank of Montreal, as Administrative Agent and a Lender, BMO Capital Markets, as Sole Lead Arranger and Sole Book Runner, and the lenders party thereto). (incorporated by reference from the Company's Current Report on Form 10-K filed with the SEC on December 14, 2016).
- 10.29 Third Amendment to Amended and Restated Credit Agreement, entered into as of May 19, 2017, by and among FCStone Merchant Services, LLC, as Borrower, INTL FCStone Inc., as Guarantor, Bank of Montreal, as Administrative Agent and a Lender, BMO Capital Markets, as Sole Lead Arranger and Sole Book Runner, and the lenders party thereto). *
- 10.30 <u>Credit Agreement, made as of November 15, 2013, by and between INTL FCStone Ltd, as Borrower, INTL FCStone Inc., as Guarantor, Bank of America, N.A., as Administrative Agent and a Lender, Merrill Lynch, Pierce, Fenner & Smith Incorporated, as Sole Lead Arranger and Sole Book Manager, and with the lenders party thereto (incorporated by reference from the Company's Current Report on Form 8-K filed with the SEC on November 20, 2013).</u>
- 10.31 Second Amendment to Credit Agreement, made as of November 5, 2015, by and between INTL FCStone Ltd, as Borrower, INTL FCStone Inc., as Guarantor, Bank of America, N.A., as Administrative Agent and a Lender, and with the lenders party thereto (incorporated by reference from the Company's Current Report on Form 8-K filed with the SEC on November 10, 2015).
- 10.32 Third Amendment to Credit Agreement, made as of April 14, 2016, by and between INTL FCStone Ltd, as Borrower, INTL FCStone Inc., as Guarantor, Bank of America, N.A., as Administrative Agent and a Lender, and with the lenders party thereto. (incorporated by reference from the Company's Current Report on Form 10-K filed with the SEC on December 14, 2016).

- 10.33 Fourth Amendment to Credit Agreement, made as of October 27, 2016, by and between INTL FCStone Ltd, as Borrower, INTL FCStone Inc., as Guarantor, Bank of America, N.A., as Administrative Agent and a Lender, and with the lenders party thereto. (incorporated by reference from the Company's Current Report on Form 10-K filed with the SEC on December 14, 2016).
- 10.34 Fifth Amendment to Credit Agreement, made as of November 7, 2017, by and between INTL FCStone Ltd, as Borrower, INTL FCStone Inc., as Guarantor, Bank of America, N.A., as Administrative Agent and a Lender, and with the lenders party thereto. *
 - 14 International Assets Holding Corporation Code of Ethics (incorporated by reference from the Company's Form 10-KSB filed with the SEC on December 29, 2003).
 - 21 <u>List of the Company's subsidiaries.</u> *
- 23.1 Consent of KPMG LLP *
- 31.1 Certification of Chief Executive Officer, pursuant to Rule 13a—14(a). *
- 31.2 <u>Certification of Chief Financial Officer, pursuant to Rule 13a—14(a).</u>*
- 32.1 Certification of Chief Executive Officer, pursuant to 18 U.S.C. Section 1350, as adopted pursuant to Section 906 of the Sarbanes-Oxley Act of 2002. *
- 32.2 Certification of Chief Financial Officer, pursuant to 18 U.S.C. Section 1350, as adopted pursuant to Section 906 of the Sarbanes-Oxley Act of 2002.*
 - * Filed as part of this report.

Schedules and Exhibits Excluded

All schedules and exhibits not included are not applicable, not required or would contain information which is included in the Consolidated Financial Statements, Summary of Significant Accounting Policies, or the Notes to the Consolidated Financial Statements.

Signatures

Pursuant to the requirements of Section 13 or 15(d) of the Securities Exchange Act of 1934, the registrant has duly caused this report to be signed on its behalf by the undersigned, thereunto duly authorized.

INTL FCStone Inc.

/s/ SEAN M. O'CONNOR

Sean M. O'Connor Chief Executive Officer

Dated: December 14, 2017

Pursuant to the requirements of the Securities Exchange Act of 1934, this report has been signed below by the following persons on behalf of the registrant and in the capacities and on the dates indicated.

<u>Signature</u>	<u>Title</u>	<u>Date</u>
/s/ JOHN RADZIWILL	Director and Chairman of the Board	December 14, 2017
John Radziwill	-	
/s/ SEAN M. O'CONNOR	Director, President and Chief Executive Officer	December 14, 2017
Sean M. O'Connor	(Principal Executive Officer)	
/s/ SCOTT J. BRANCH	Director	December 14, 2017
Scott J. Branch	-	
/s/ PAUL G. ANDERSON	Director	December 14, 2017
Paul G. Anderson	-	
/s/ EDWARD J. GRZYBOWSKI	Director	December 14, 2017
Edward J. Grzybowski	-	
/s/ JOHN M. FOWLER	Director	December 14, 2017
John M. Fowler		
/s/ BRUCE KREHBIEL	Director	December 14, 2017
Bruce Krehbiel	-	
/s/ DARYL HENZE	Director	December 14, 2017
Daryl Henze		
/s/ ERIC PARTHEMORE	Director	December 14, 2017
Eric Parthemore	-	
/s/ WILLIAM J. DUNAWAY	Chief Financial Officer	December 14, 2017
William J. Dunaway	(Principal Financial and Accounting Officer)	

FOURTH AMENDMENT TO CREDIT AGREEMENT

THIS FOURTH AMENDMENT TO CREDIT AGREEMENT (this "Agreement"), dated as of May 26, 2017 (the "Fourth Amendment Effective Date"), is entered into among INTL FCSTONE INC., a Delaware corporation (the "Borrower"), the Guarantors party hereto, the Lenders party hereto, the New Lender (as defined below), and BANK OF AMERICA, N.A., as Administrative Agent for the Lenders (in such capacity, the "Administrative Agent"). Capitalized terms used herein and not otherwise defined shall have the meanings ascribed thereto in the Credit Agreement (as defined below).

RECITALS

WHEREAS, the Borrower, the Guarantors, the Lenders and Bank of America, N.A., as Administrative Agent, Swing Line Lender and L/C Issuer, are parties to that certain Credit Agreement, dated as of September 20, 2013 (as amended or modified from time to time, the "Credit Agreement");

WHEREAS, the Borrower has requested that the Lenders amend the Credit Agreement as set forth below, subject to the terms and conditions specified in this Agreement; and

WHEREAS, the Lenders are willing to amend the Credit Agreement, subject to the terms and conditions set forth below.

NOW, THEREFORE, in consideration of the agreements contained herein, and for other good and valuable consideration, the receipt and sufficiency of which is hereby acknowledged, the parties hereto agree as follows:

AGREEMENT

1. Amendments.

- (a) The definition of "Aggregate Revolving Commitments" in Section 1.01 of the Credit Agreement is hereby amended to read as follows:
 - "Aggregate Revolving Commitments" means the Revolving Commitments of all the Lenders. The amount of the Aggregate Revolving Commitments in effect on the Fourth Amendment Effective Date is \$262,000,000.
 - (b) The definition of "MLPFS" in Section 1.01 of the Credit Agreement is hereby amended to read as follows:
 - "MLPFS" means Merrill Lynch, Pierce, Fenner & Smith Incorporated (or any other registered broker-dealer wholly-owned by Bank of America Corporation to which all or substantially all of Bank of America Corporation's or any of its subsidiaries' investment banking, commercial lending services or related businesses may be transferred following the date of this Agreement), in its capacity as joint lead arranger and book manager.
 - (c) The definition of "L/C Issuer" in Section 1.01 of the Credit Agreement is hereby amended to read as follows:
 - "L/C Issuer" means Bank of America, through itself or through one of its designated Affiliates or branch offices, in its capacity as issuer of Letters of Credit hereunder, or any successor issuer of Letters of Credit hereunder.

- (d) The lead in to Section 2.01(b) of the Credit Agreement is hereby amended to read as follows:
- (b) Increases of the Aggregate Revolving Commitments. At any time after the Fourth Amendment Effective Date, the Borrower shall have the right, upon at least five Business Days' prior written notice to the Administrative Agent, to increase the Aggregate Revolving Commitments (but not the Letter of Credit Sublimit or Swing Line Sublimit) by up to \$50,000,000 in the aggregate in one or more increases, at any time prior to the date that is six months prior to the Maturity Date, subject, however, in any such case, to satisfaction of the following conditions precedent:
- (e) Section 2.01(b)(i) of the Credit Agreement is hereby amended to read as follows:
- (i) the Aggregate Revolving Commitments shall not exceed \$312,000,000 without the consent of the Required Lenders;
- (f) Schedule 2.01 to the Credit Agreement is hereby amended in its entirety to read in the form of Schedule 2.01 attached hereto.
- 2. Effectiveness; Conditions Precedent. This Agreement shall be effective upon satisfaction of the following conditions precedent:
 - (a) receipt by the Administrative Agent of copies of this Agreement duly executed by the Borrower, the Guarantors, the New Lender and the Required Lenders;
 - (b) receipt by the Administrative Agent of favorable opinions of legal counsel to the Loan Parties, addressed to the Administrative Agent and each Lender, dated as of the Fourth Amendment Effective Date, and in form and substance satisfactory to the Administrative Agent;
 - (c) receipt by the Administrative Agent of the following, in form and substance satisfactory to the Administrative Agent: (i) copies of the Organization Documents of each Loan Party certified to be true and complete as of a recent date by the appropriate Governmental Authority of the state or other jurisdiction of its incorporation or organization, where applicable, and certified by a secretary or assistant secretary of such Loan Party to be true and correct as of the Fourth Amendment Effective Date; (ii) such certificates of resolutions or other action, incumbency certificates and/or other certificates of Responsible Officers of each Loan Party as the Administrative Agent may require evidencing the identity, authority and capacity of each Responsible Officer thereof authorized to act as a Responsible Officer in connection with this Agreement; and (iii) such documents and certifications as the Administrative Agent may reasonably require to evidence that each Loan Party is duly organized or formed, and is validly existing, in good standing and qualified to engage in business in its state of organization or formation;
 - (d) receipt by the Administrative Agent of a certificate signed by a Responsible Officer of the Borrower certifying that the conditions specified in Section 8 have been satisfied; and
 - (e) the Borrower shall have paid all fees required to be paid to the Administrative Agent, the Lead Arrangers and the Lenders on the Fourth Amendment Effective Date in connection with the closing of this Agreement.

3. New Lender.

(a) On the Fourth Amendment Effective Date, Signature Bank (the "New Lender") hereby agrees to provide a Revolving Commitment in the amount set forth on Schedule 2.01 attached hereto and the initial Applicable Percentage of the New Lender shall be as set forth therein.

- (b) The New Lender (a) represents and warrants that (i) it has full power and authority, and has taken all action necessary, to execute and deliver this Agreement and to consummate the transactions contemplated hereby and to become a Lender under the Credit Agreement, (ii) it meets the requirements to become a Lender under Section 11.06(b)(iii) and (v) of the Credit Agreement, (iii) from and after the date hereof, it shall be bound by the provisions of the Credit Agreement as a Lender thereunder and shall have the obligations of a Lender thereunder, (iv) it has received a copy of the Credit Agreement, and has received or has been accorded the opportunity to receive copies of the most recent financial statements delivered pursuant to Section 7.01 of the Credit Agreement, as applicable, and such other documents and information as it deems appropriate to make its own credit analysis and decision to enter into this Agreement, (v) it has, independently and without reliance upon the Administrative Agent or any other Lender and based on such documents and information as it has deemed appropriate, made its own credit analysis and decision to enter into this Agreement, and (vi) if it is a Foreign Lender, it has delivered any documentation required to be delivered by it pursuant to the terms of the Credit Agreement, duly completed and executed by the New Lender; and (b) agrees that (i) it will, independently and without reliance on the Administrative Agent or any other Lender, and based on such documents and information as it shall deem appropriate at the time, continue to make its own credit decisions in taking or not taking action under the Loan Documents, and (ii) it will perform in accordance with their terms all of the obligations which by the terms of the Loan Documents are required to be performed by it as a Lender.
- (c) The Borrower, the Administrative Agent, the L/C Issuer and the Swing Line Lender agree that, as of the Fourth Amendment Effective Date, the New Lender shall (i) be a party to the Credit Agreement and the other Loan Documents, (ii) be a "Lender" for all purposes of the Credit Agreement and the other Loan Documents, and (iii) have the rights and obligations of a Lender under the Credit Agreement and the other Loan Documents.
- (d) The applicable address, facsimile number and electronic mail address of the New Lender for purposes of Section 11.02 of the Credit Agreement are as set forth in the New Lender's Administrative Questionnaire delivered by the New Lender to the Administrative Agent on or before the date hereof or to such other address, facsimile number and electronic mail address as shall be designated by the New Lender in a notice to the Administrative Agent.
- 4. Reallocation. The Lenders' Commitments under the Credit Agreement are hereby assigned and reallocated on the Fourth Amendment Effective Date among the Lenders, including the New Lender, without recourse, representation or warranty, such that each of the Lenders, including the New Lender, has a Commitment in the amount set forth on Schedule 2.01 and holds its Applicable Percentage of the outstanding Revolving Loans. Notwithstanding anything in the Credit Agreement or any other Loan Document to the contrary, all assignments and reallocations of Revolving Loans and Commitments pursuant to this Section 4 shall be deemed to be assignments made subject to and in compliance with Section 11.06 of the Credit Agreement (including, without limitation, the "Standard Terms and Conditions" applicable to Assignments and Assumptions).
- 5. Expenses. The Loan Parties agree to reimburse the Administrative Agent for all reasonable documented out-of-pocket costs and expenses of the Administrative Agent in connection with the preparation, execution and delivery of this Agreement, including without limitation the reasonable documented fees and expenses of Moore & Van Allen, PLLC.
- 6. Ratification of Credit Agreement. Each Loan Party acknowledges and consents to the terms set forth herein and agrees that this Agreement does not impair, reduce or limit any of its obligations under the Loan Documents, as amended hereby. This Agreement is a Loan Document.
 - 7. Authority/Enforceability. Each Loan Party represents and warrants as follows:

- (a) It has taken all necessary action to authorize the execution, delivery and performance of this Agreement.
- (b) This Agreement has been duly executed and delivered by such Loan Party and constitutes its legal, valid and binding obligations, enforceable in accordance with its terms, except as such enforceability may be subject to (i) applicable Debtor Relief Laws and (ii) general principles of equity (regardless of whether such enforceability is considered in a proceeding at law or in equity).
- (c) No material consent, approval, authorization or order of, or filing, registration or qualification with, any court or Governmental Authority or third party is required in connection with the execution, delivery or performance by such Loan Party of this Agreement.
- (d) The execution and delivery of this Agreement does not (i) violate, contravene or conflict with any provision of its Organization Documents or (ii) materially violate, contravene or conflict with any Laws applicable to it.
- 8. Representations and Warranties of the Loan Parties. Each Loan Party represents and warrants to the Lenders that after giving effect to this Agreement (a) the representations and warranties set forth in Article VI of the Credit Agreement are true and correct as of the date hereof unless they specifically refer to an earlier date, in which case they shall be true and correct as of such earlier date, and (b) no event has occurred and is continuing which constitutes a Default.
- 9. Waiver of Compensation for Losses. Each Lender hereby waives any right to compensation under Section 3.05 of the Credit Agreement in connection with any reallocation of the Revolving Commitments and/or Revolving Loans as contemplated by this Agreement.
- 10. Counterparts/Telecopy. This Agreement may be executed in any number of counterparts, each of which when so executed and delivered shall be an original, but all of which shall constitute one and the same instrument. Delivery of executed counterparts of this Agreement by telecopy or other secure electronic forma (.pdf) shall be effective as an original.
- 11. GOVERNING LAW. THIS AGREEMENT AND THE RIGHTS AND OBLIGATIONS OF THE PARTIES HEREUNDER SHALL BE GOVERNED BY AND CONSTRUED AND INTERPRETED IN ACCORDANCE WITH THE LAWS OF THE STATE OF NEW YORK.
- 12. Successors and Assigns. This Agreement shall be binding upon and inure to the benefit of the parties hereto and their respective successors and assigns.
- 13. Headings. The headings of the sections hereof are provided for convenience only and shall not in any way affect the meaning or construction of any provision of this Agreement.
- 14. Severability. If any provision of this Agreement is held to be illegal, invalid or unenforceable, (a) the legality, validity and enforceability of the remaining provisions of this Agreement shall not be affected or impaired thereby and (b) the parties shall endeavor in good faith negotiations to replace the illegal, invalid or unenforceable provisions with valid provisions the economic effect of which comes as close as possible to that of the illegal, invalid or unenforceable provisions. The invalidity of a provision in a particular jurisdiction shall not invalidate or render unenforceable such provision in any other jurisdiction.

[remainder of page intentionally left blank]

Each of the parties hereto has caused a counterpart of this Agreement to be duly executed and delivered as of the date first above written.

BORROWER: INTL FCSTONE INC.,

a Delaware corporation

By: /s/ Bruce Fields
Name: Bruce Fields
Title: Group Treasurer
By: /s/ Sean M. O'Connor
Name: Sean M. O'Connor

Title: CEO

GUARANTORS: INTL FCSTONE ASSETS, INC.,

a Florida corporation

By: /s/ Sean M. O'Connor Name: Sean M. O'Connor

Title: CEO

INTL COMMODITIES, INC., a Delaware corporation

By: /s/ William J. Dunaway Name: William J. Dunaway

Title: SVP

FCSTONE GROUP, INC., a Delaware corporation

By: /s/ William J. Dunaway Name: William J. Dunaway

Title: CFO

INTL FCSTONE MARKETS, LLC, an Iowa limited liability company

By: /s/ William J. Dunaway Name: William J. Dunaway

Title: CFO

FCSTONE MERCHANT SERVICES, LLC, a Delaware limited liability company

By: /s/ William J. Dunaway

By: /s/ William J. Dunaway Name: William J. Dunaway

Title: Treasurer

ADMINISTRATIVE

AGENT: BANK OF AMERICA, N.A.,

as Administrative Agent

By: /s/ Patrick Devitt Name: Patrick Devitt

Title: VP

LENDERS: BANK OF AMERICA, N.A.,

as a Lender, L/C Issuer and Swing Line Lender

By: /s/ Elizabeth F. Shore
Name: Elizabeth Shore
Title: Senior Vice President

CAPITAL ONE, NATIONAL ASSOCIATION,

as a Lender

By: /s/ William Casey Name: William Casey

Title: SVP

BANK HAPOALIM B.M.,

as a Lender

By: Name: Title: By: Name: Title:

BMO HARRIS BANK N.A.,

as a Lender

By: /s/ Krupa Tantuwaya Name: Krupa Tantuway Title: Vice President

BANKUNITED, N.A.,

as a Lender

By: /s/ John S. Wamboldt Name: John S. Wamboldt

Title: SVP

THE PRIVATEBANK AND TRUST COMPANY,

as a Lender

By: /s/ Michael King
Name: Michael King
Title: Managing Director

BARCLAYS BANK PLC,

as a Lender

By: /s/ Kevin Murphy Name: Kevin Murphy

Title: Director

NEW LENDER: SIGNATURE BANK,

as a Lender

By: /s/ Richard Ohl Name: Richard Ohl Title: Vice President

FIFTH AMENDMENT TO CREDIT AGREEMENT

THIS FIFTH AMENDMENT TO CREDIT AGREEMENT (this "Agreement"), dated as of November 30, 2017 (the "Fifth Amendment Effective Date"), is entered into among INTL FCSTONE INC., a Delaware corporation (the "Borrower"), the Guarantors party hereto, the Lenders party hereto, and BANK OF AMERICA, N.A., as Administrative Agent for the Lenders (in such capacity, the "Administrative Agent"). Capitalized terms used herein and not otherwise defined shall have the meanings ascribed thereto in the Credit Agreement (as defined below).

RECITALS

WHEREAS, the Borrower, the Guarantors, the Lenders and Bank of America, N.A., as Administrative Agent, Swing Line Lender and L/C Issuer, are parties to that certain Credit Agreement, dated as of September 20, 2013 (as amended or modified from time to time, the "Credit Agreement");

WHEREAS, the Borrower has requested that the Lenders amend the Credit Agreement as set forth below, subject to the terms and conditions specified in this Agreement; and

WHEREAS, the Lenders are willing to amend the Credit Agreement, subject to the terms and conditions set forth below.

NOW, THEREFORE, in consideration of the agreements contained herein, and for other good and valuable consideration, the receipt and sufficiency of which is hereby acknowledged, the parties hereto agree as follows:

AGREEMENT

1. Amendments.

(a) The following definitions are hereby added to Section 1.01 of the Credit Agreement in appropriate alphabetical order:

"Benefit Plan" means any of (a) an "employee benefit plan" (as defined in ERISA) that is subject to Title I of ERISA, (b) a "plan" as defined in Section 4975 of the Code or (c) any Person whose assets include (for purposes of ERISA Section 3(42) or otherwise for purposes of Title I of ERISA or Section 4975 of the Code) the assets of any such "employee benefit plan" or "plan".

"Fifth Amendment Effective Date" means November 30, 2017.

"PTE" means a prohibited transaction class exemption issued by the U.S. Department of Labor, as any such exemption may be amended from time to time.

(b) The definition of "Consolidated EBITDA" in Section 1.01 of the Credit Agreement is hereby amended to read as follows:

"Consolidated EBITDA" means, for any period, for the Borrower and its Subsidiaries on a consolidated basis, an amount equal to Consolidated Net Income for such period plus (a) the following to the extent deducted in calculating such Consolidated Net Income: (i) Consolidated Interest Charges for such period, (ii) the provision for federal, state, local and foreign income taxes payable for such period, (iii) the amount of

depreciation and amortization expense for such period (including amortization of goodwill and other intangibles), (iv) any net loss from disposed, abandoned or discontinued operations, (v) other non-recurring, non-cash charges (excluding write-downs of accounts receivable and any other non-cash expense to the extent it represents an accrual of or a reserve for cash

expenses in any future period), (vi) non-cash charges or expenses related to stock-based compensation and (vii) one-time charges incurred in connection with the Borrower's coal business and incurred in the fiscal quarters ending September 30, 2017 and December 31, 2017, provided that the aggregate amount added back pursuant to this clause (vii) shall not exceed \$40,800,000 minus (b) the following to the extent added in calculating such Consolidated Net Income: (i) any net gain from disposed, abandoned or discontinued operations, (ii) interest income received on third party customer deposits during such period to the extent such interest income is paid to third party customers, (iii) non-recurring, non-cash income or gains for such period and (iv) any gains resulting from recoveries made with respect to the charges added back pursuant to clause (a)(vii).

- (c) The definition of "ERISA" in Section 1.01 of the Credit Agreement is hereby amended to read as follows:
- "ERISA" means the Employee Retirement Income Security Act of 1974, as amended, and the rules and regulations promulgated thereunder.
- (d) A new clause (e) is hereby added to Section 6.12 of the Credit Agreement:
- (e) The Borrower represents and warrants as of the Fifth Amendment Effective Date that the Borrower is not and will not be using "plan assets" (within the meaning of 29 CFR § 2510.3-101, as modified by Section 3(42) of ERISA) of one or more Benefit Plans in connection with the Loans, the Letters of Credit or the Commitments.
- (e) The reference to "\$150,000,000" in Section 8.11(d) of the Credit Agreement is hereby amended to be "\$200,000,000".
- (f) The reference to "\$15,000,000" in Section 8.15 of the Credit Agreement is hereby amended to be "\$17,500,000".
- (g) A new Section 10.12, "ERISA Matters", is hereby added to the Credit Agreement in appropriate numerical order:

10.12 ERISA Matters.

- (a) Each Lender (x) represents and warrants, as of the date such Person became a Lender party hereto, to, and (y) covenants, from the date such Person became a Lender party hereto to the date such Person ceases being a Lender party hereto, for the benefit of, the Administrative Agent and its respective Affiliates, and not, for the avoidance of doubt, to or for the benefit of the Borrower or any other Loan Party, that at least one of the following is and will be true:
 - (i) such Lender is not using "plan assets" (within the meaning of 29 CFR § 2510.3-101, as modified by Section 3(42) of ERISA) of one or more Benefit Plans in connection with the Loans, the Letters of Credit or the Commitments,
 - (ii) the transaction exemption set forth in one or more PTEs, such as PTE 84-14 (a class exemption for certain transactions determined by independent qualified professional asset managers), PTE 95-60 (a class exemption for certain transactions involving insurance company general accounts), PTE 90-1 (a class exemption for certain transactions involving insurance company pooled separate accounts), PTE 91-38 (a class exemption for certain transactions involving bank collective investment funds) or PTE 96-23 (a class exemption for certain transactions determined by in-house asset managers), is applicable with respect to such Lender's entrance into, participation in, administration of and performance of the Loans, the Letters of Credit, the Commitments and this Agreement,

- (iii) (A) such Lender is an investment fund managed by a "Qualified Professional Asset Manager" (within the meaning of Part VI of PTE 84-14), (B) such Qualified Professional Asset Manager made the investment decision on behalf of such Lender to enter into, participate in, administer and perform the Loans, the Letters of Credit, the Commitments and this Agreement, (C) the entrance into, participation in, administration of and performance of the Loans, the Letters of Credit, the Commitments and this Agreement satisfies the requirements of sub-sections (b) through (g) of Part I of PTE 84-14 and (D) to the best knowledge of such Lender, the requirements of subsection (a) of Part I of PTE 84-14 are satisfied with respect to such Lender's entrance into, participation in, administration of and performance of the Loans, the Letters of Credit, the Commitments and this Agreement, or
- (iv) such other representation, warranty and covenant as may be agreed in writing between the Administrative Agent, in its sole discretion, and such Lender.
- (b) In addition, unless sub-clause (i) in the immediately preceding clause (a) is true with respect to a Lender or such Lender has not provided another representation, warranty and covenant as provided in sub-clause (iv) in the immediately preceding clause (a), such Lender further (x) represents and warrants, as of the date such Person became a Lender party hereto, to, and (y) covenants, from the date such Person became a Lender party hereto to the date such Person ceases being a Lender party hereto, for the benefit of, the Administrative Agent and its respective Affiliates, and not, for the avoidance of doubt, to or for the benefit of the Borrower or any other Loan Party, that:
 - (i) neither the Administrative Agent or any of its respective Affiliates is a fiduciary with respect to the assets of such Lender (including in connection with the reservation or exercise of any rights by the Administrative Agent under this Agreement, any Loan Document or any documents related to hereto or thereto),
 - (ii) the Person making the investment decision on behalf of such Lender with respect to the entrance into, participation in, administration of and performance of the Loans, the Letters of Credit, the Commitments and this Agreement is independent (within the meaning of 29 CFR § 2510.3-21) and is a bank, an insurance carrier, an investment adviser, a broker-dealer or other person that holds, or has under management or control, total assets of at least \$50 million, in each case as described in 29 CFR § 2510.3-21(c)(1)(i)(A)-(E),
 - (iii) the Person making the investment decision on behalf of such Lender with respect to the entrance into, participation in, administration of and performance of the Loans, the Letters of Credit, the Commitments and this Agreement is capable of evaluating investment risks independently, both in general and with regard to particular transactions and investment strategies (including in respect of the Obligations),
 - (iv) the Person making the investment decision on behalf of such Lender with respect to the entrance into, participation in, administration of and performance of the Loans, the Letters of Credit, the Commitments and this Agreement is a fiduciary under ERISA or the Code, or both, with respect to the Loans, the Letters of Credit, the Commitments and this Agreement and is responsible for exercising independent judgment in evaluating the transactions hereunder, and
 - (v) no fee or other compensation is being paid directly to the Administrative Agent or any of its respective Affiliates for investment advice (as opposed to other services) in connection with the Loans, the Letters of Credit, the Commitments or this Agreement.
- (c) The Administrative Agent hereby informs the Lenders that each such Person is not undertaking to provide impartial investment advice, or to give advice in a fiduciary capacity, in connection with the transactions contemplated hereby, and that such Person has a financial interest

in the transactions contemplated hereby in that such Person or an Affiliate thereof (i) may receive interest or other payments with respect to the Loans, the Letters of Credit, the Commitments and this Agreement, (ii) may recognize a gain if it extended the Loans, the Letters of Credit or the Commitments for an amount less than the amount being paid for an interest in the Loans, the Letters of Credit or the Commitments by such Lender or (iii) may receive fees or other payments in connection with the transactions contemplated hereby, the Loan Documents or otherwise, including structuring fees, commitment fees, arrangement fees, facility fees, upfront fees, underwriting fees, ticking fees, agency fees, administrative agent or collateral agent fees, utilization fees, minimum usage fees, letter of credit fees, fronting fees, deal-away or alternate transaction fees, amendment fees, processing fees, term out premiums, banker's acceptance fees, breakage or other early termination fees or fees similar to the foregoing.

- (h) Exhibit 7.02 to the Credit Agreement is hereby deleted in its entirety and replaced with Exhibit 7.02 attached hereto.
- 2. Effectiveness; Conditions Precedent. This Agreement shall be effective upon satisfaction of the following conditions precedent:
 - (a) receipt by the Administrative Agent of copies of this Agreement duly executed by the Borrower, the Guarantors and the Required Lenders; and
 - (b) receipt by the Administrative Agent of a fee for each Lender consenting to this Agreement in an amount equal to 0.05% of such Lender's Revolving Commitment.

Notwithstanding anything to the contrary contained herein, upon satisfaction of the foregoing conditions precedent, the amendments set forth in Sections 1(b), 1(i), 1(j) and 1(l) shall be deemed to be effective as of September 30, 2017.

- 3. Expenses. The Loan Parties agree to reimburse the Administrative Agent for all reasonable documented out-of-pocket costs and expenses of the Administrative Agent in connection with the preparation, execution and delivery of this Agreement, including without limitation the reasonable documented fees and expenses of Moore & Van Allen, PLLC.
- 4. Ratification of Credit Agreement. Each Loan Party acknowledges and consents to the terms set forth herein and agrees that this Agreement does not impair, reduce or limit any of its obligations under the Loan Documents, as amended hereby. This Agreement is a Loan Document.
 - 5. Authority/Enforceability. Each Loan Party represents and warrants as follows:
 - (a) It has taken all necessary action to authorize the execution, delivery and performance of this Agreement.
 - (b) This Agreement has been duly executed and delivered by such Loan Party and constitutes its legal, valid and binding obligations, enforceable in accordance with its terms, except as such enforceability may be subject to (i) applicable Debtor Relief Laws and (ii) general principles of equity (regardless of whether such enforceability is considered in a proceeding at law or in equity).
 - (c) No material consent, approval, authorization or order of, or filing, registration or qualification with, any court or Governmental Authority or third party is required in connection with the execution, delivery or performance by such Loan Party of this Agreement.
 - (d) The execution and delivery of this Agreement does not (i) violate, contravene or conflict with any provision of its Organization Documents or (ii) materially violate, contravene or conflict with any Laws applicable to it.
- 6. Representations and Warranties of the Loan Parties. Each Loan Party represents and warrants to the Lenders that after giving effect to this Agreement (a) the representations and warranties set forth in Article

VI of the Credit Agreement are true and correct as of the date hereof unless they specifically refer to an earlier date, in which case they shall be true and correct as of such earlier date, and (b) no event has occurred and is continuing which constitutes a Default.

- 7. Counterparts/Telecopy. This Agreement may be executed in any number of counterparts, each of which when so executed and delivered shall be an original, but all of which shall constitute one and the same instrument. Delivery of executed counterparts of this Agreement by telecopy or other secure electronic forma (.pdf) shall be effective as an original.
- 8. GOVERNING LAW. THIS AGREEMENT AND THE RIGHTS AND OBLIGATIONS OF THE PARTIES HEREUNDER SHALL BE GOVERNED BY AND CONSTRUED AND INTERPRETED IN ACCORDANCE WITH THE LAWS OF THE STATE OF NEW YORK.
- 9. Successors and Assigns. This Agreement shall be binding upon and inure to the benefit of the parties hereto and their respective successors and assigns.
- 10. Headings. The headings of the sections hereof are provided for convenience only and shall not in any way affect the meaning or construction of any provision of this Agreement.
- 11. Severability. If any provision of this Agreement is held to be illegal, invalid or unenforceable, (a) the legality, validity and enforceability of the remaining provisions of this Agreement shall not be affected or impaired thereby and (b) the parties shall endeavor in good faith negotiations to replace the illegal, invalid or unenforceable provisions with valid provisions the economic effect of which comes as close as possible to that of the illegal, invalid or unenforceable provisions. The invalidity of a provision in a particular jurisdiction shall not invalidate or render unenforceable such provision in any other jurisdiction.

[remainder of page intentionally left blank]

Each of the parties hereto has caused a counterpart of this Agreement to be duly executed and delivered as of the date first above written.

BORROWER: INTL FCSTONE INC.,

a Delaware corporation

By: /s/ Bruce Fields
Name: Bruce Fields
Title: Group Treasurer
By: /s/ Sean M. O'Connor
Name: Sean M. O'Connor

Title: CEO

GUARANTORS: INTL FCSTONE ASSETS, INC.,

a Florida corporation

By: /s/ Sean M. O'Connor Name: Sean M. O'Connor

Title: CEO

INTL COMMODITIES, INC., a Delaware corporation

By: /s/ William J. Dunaway Name: William J. Dunaway

Title: SVP

FCSTONE GROUP, INC., a Delaware corporation

By: /s/ William J. Dunaway Name: William J. Dunaway

Title: CFO

INTL FCSTONE MARKETS, LLC, an Iowa limited liability company

By: /s/ William J. Dunaway Name: William J. Dunaway

Title: CFO

FCSTONE MERCHANT SERVICES, LLC, a Delaware limited liability company

By: /s/ William J. Dunaway Name: William J. Dunaway

Title: Treasurer

ADMINISTRATIVE

AGENT: BANK OF AMERICA, N.A.,

as Administrative Agent

By: /s/ Michael D. Brannan Name: Michael D. Brannan Title: Sr. Vice President

LENDERS: BANK OF AMERICA, N.A.,

as a Lender, L/C Issuer and Swing Line Lender

By: /s/ Michael D. Brannan Name: Michael D. Brannan Title: Sr. Vice President

CAPITAL ONE, NATIONAL ASSOCIATION,

as a Lender

By: /s/ William A. Casey Name: William A. Casey

Title: SVP

BANK HAPOALIM B.M.,

as a Lender

By: Name: Title: By: Name: Title:

BMO HARRIS BANK N.A.,

as a Lender

By: /s/ Krupa Tantuwaya Name: Krupa Tantuway Title: Vice President

BANKUNITED, N.A.,

as a Lender

By: /s/ John S. Wamboldt Name: John S. Wamboldt

Title: SVP

THE PRIVATEBANK AND TRUST COMPANY,

as a Lender

By: /s/ Michael King
Name: Michael King
Title: Managing Director

BARCLAYS BANK PLC, as a Lender

By: /s/ Kevin Murphy Name: Kevin Murphy

Title: Director

SIGNATURE BANK, as a Lender

By: /s/ Richard Ohl Name: Richard Ohl Title: Vice President

TENTH AMENDMENT To AMENDED AND RESTATED CREDIT AGREEMENT

This Tenth Amendment to Amended and Restated Credit Agreement (herein, the "Amendment") is entered into as of April 4,2017, by and among INTL FCStone Financial Inc., a Florida corporation (f/k/a INTL FCStone Securities Inc.), as successor by merger to FCStone, LLC ("Borrower"), the Guarantors party to this Amendment, the financial institutions party to this Amendment, as lenders (the "Lenders"), and Bank of Montreal, as administrative agent (the "Administrative Agent").

PRELIMINARY STATEMENTS

- A. The Borrower, the Guarantors, the Lenders and the Administrative Agent entered into a certain Amended and Restated Credit Agreement dated as of June 21, 2010, as amended (the "Credit Agreement"). All capitalized terms used herein without definition shall have the same meanings herein as such terms have in the Credit Agreement.
- B. The Borrower has requested that the Lenders amend the Credit Agreement, and the Lenders are willing to do so under the terms and conditions set forth in this Amendment.

NOW, THEREFORE, for good and valuable consideration, the receipt and sufficiency of which is hereby acknowledged, the parties hereto agree as follows:

SECTION 1. AMENDMENT.

Subject to the satisfaction of the conditions precedent set forth in Section 2 below, the defined term "Termination Date" appearing in Section 5.1 of the Credit Agreement shall be amended and restated to read in its entirety as follows:

"Termination Date" means April 5, 2018 or such earlier date on which the Commitments are terminated in whole pursuant to Section 1.10, 9.2 or 9.3 hereof.

SECTION 2. CONDITIONS PRECEDENT.

This Amendment shall become effective upon satisfaction of all of the following conditions precedent:

- 2.1. The Borrower, the Guarantors, the Lenders and the Administrative Agent shall have executed and delivered this Amendment.
- 2.2. The Administrative Agent shall have received good standing certificates for each of the Borrower and the Guarantors from the Secretary of State from the state of its incorporation (dated no earlier than 30 days prior to the date of this Amendment).
- 2.3. Legal matters incident to the execution and delivery of this Amendment shall be satisfactory to the Administrative Agent and its counsel.

SECTION 3. REPRESENTATIONS.

- 3.1. In order to induce the Administrative Agent and the Lenders to execute and deliver this Amendment, the Borrower hereby represents to the Administrative Agent and the Lenders that as of the date hereof (a) the representations and warranties set forth in Section 6 of the Credit Agreement are and shall be and remain true and correct in all material respects (except to the extent that such representations and warranties relate to an earlier date) and (b) it is in compliance with the terms and conditions of the Credit Agreement and no Default or Event of Default has occurred and is continuing under the Credit Agreement or shall result after giving effect to this Amendment.
- 3.2. Except for the amendment to the Borrower's by-laws to formalize the change of the Borrower's name, there have been no amendments, modifications, restatements or supplements to the certificate of incorporation or articles of formation, as applicable, and by-laws or the operating agreement, as applicable, of the Borrower and the Parent since June 30, 2015, and such certificate of incorporation, articles of formation, by-laws and operating agreement are in full force and effect.
- 3.3. There have been no amendments, modifications, restatements or supplements to the certificate of incorporation and by-laws of Holdings since June 30, 2015, and such certificate of incorporation and by-laws are in full force and effect.
- 3.4. The resolutions of the Borrower and the Guarantors dated June 30, 2015 on file with the Administrative Agent have not been amended, modified or rescinded and are in full force and effect.

SECTION 4. MISCELLANEOUS.

- 4.1. Except as specifically amended herein, the Credit Agreement, including without limitation the Guarantees set forth in Section 11 thereof and the Notes issued pursuant to Section 1.9 thereof, shall continue in full force and effect in accordance with its original terms. Reference to this specific Amendment need not be made in the Credit Agreement, the Notes, or any other instrument or document executed in connection therewith, or in any certificate, letter or communication issued or made pursuant to or with respect to the Credit Agreement, any reference in any of such items to the Credit Agreement being sufficient to refer to the Credit Agreement as amended hereby.
- 4.2. The Borrower agrees to pay on demand all out of pocket costs and expenses of or incurred by the Administrative Agent in connection with the negotiation, preparation, execution and delivery of this Amendment, including the fees and expenses of counsel for the Administrative Agent.
- 4.3. This Amendment may be executed in any number of counterparts, and by the different parties on different counterpart signature pages, all of which taken together shall constitute one and the same agreement. Any of the parties hereto may execute this Amendment by signing any such counterpart and each of such counterparts shall for all purposes be deemed to be an original. Delivery of executed counterparts of this Amendment by telecopy or by e-mail transmission of an Adobe portable document format file (also known as a "PDF" file) shall be effective as an original. This Amendment shall be governed by the internal laws of the State of Illinois.

[SIGNATURE PAGES TO FOLLOW]

This Tenth Amendment to Amended and Restated Credit Agreement is entered into as of the date and year first above written.

INTL FCSTONE FINANCIAL INC., as the Borrower

By /s/ William J. Dunaway Name William J. Dunaway

Title CFO

INTL FCSTONE, INC., as the Guarantor

By /s/ Bruce Fields Name Bruce Fields Title Group Treasurer

By /s/ William J. Dunaway Name William J. Dunaway

Title CFO

Accepted and agreed to.

BANK OF MONTREAL, as Administrative Agent

By /s/ Nicholas Buckingham Name Nicholas Buckingham

Title Director

BMO HARRIS FINANCING, INC., as a Lender

By /s/ Nicholas Buckingham Name Nicholas Buckingham

Title Director

[Signature Page to Tenth Amendment to Amended and Restated Credit Agreement]

ELEVENTH AMENDMENT TO AMENDED AND RESTATED CREDIT AGREEMENT

This Eleventh Amendment to Amended and Restated Credit Agreement (herein, the "Amendment") is entered into as of September 13, 2017, by and among INTL FCStone Financial Inc., a Florida corporation ("Borrower"), the Guarantors party to this Amendment, the financial institutions party to this Amendment, as lenders (the "Lenders"), and Bank of Montreal, as administrative agent (the "Administrative Agent").

PRELIMINARY STATEMENTS

- A. The Borrower, the Guarantors, the Lenders and the Administrative Agent entered into a certain Amended and Restated Credit Agreement dated as of June 21, 2010, as amended (the "Credit Agreement"). All capitalized terms used herein without definition shall have the same meanings herein as such terms have in the Credit Agreement.
- B. The Borrower has requested that the Lenders amend the Credit Agreement, and the Lenders are willing to do so under the terms and conditions set forth in this Amendment.

NOW, THEREFORE, for good and valuable consideration, the receipt and sufficiency of which is hereby acknowledged, the parties hereto agree as follows:

SECTION 1. AMENDMENT.

Subject to the satisfaction of the conditions precedent set forth in Section 2 below, the Credit Agreement shall be and hereby is amended as follows:

- 1.1 Section 8.7(g) of the Credit Agreement shall be amended and restated to read in its entirety as follows:
- (g) (i) Indebtedness of the Borrower owing to Bank of New York Mellon Corporation ("BONY") so long as such Indebtedness is repaid within one Business Day and the amount outstanding of such Indebtedness shall not exceed \$30,000,000 in the aggregate at any one time, and (ii) Indebtedness of the Borrower owing to BONY in connection with the financing of securities and other financial instruments bought or sold in the normal day to day conduct of the Borrower's or any Subsidiary's business, including but not limited to any margin facility or other margin-related Indebtedness incurred to finance such securities or instruments:
 - 1.2. Section 8.8(e) of the Credit Agreement shall be amended and restated to read in its entirety as follows:
- (e) (i) Liens created solely for the purpose of securing indebtedness permitted by Section 8.7(f) hereof; and (ii) Liens securing Indebtedness permitted under Section 8.8(g)(ii); provided, that no such Lien shall extend to or cover other Property of the Borrower or any Subsidiary other than the securities and other financial instruments being financed by such Indebtedness;

SECTION 2. CONDITIONS PRECEDENT.

This Amendment shall become effective upon satisfaction of all of the following conditions precedent:

- 2.1. The Borrower, the Guarantors, the Lenders and the Administrative Agent shall have executed and delivered this Amendment.
- 2.2. Legal matters incident to the execution and delivery of this Amendment shall be satisfactory to the Administrative Agent and its counsel.

SECTION 3. REPRESENTATIONS.

In order to induce the Administrative Agent and the Lenders to execute and deliver this Amendment, the Borrower hereby represents to the Administrative Agent and the Lenders that as of the date hereof (a) the representations and warranties set forth in Section 6 of the Credit Agreement are and shall be and remain true and correct in all material respects (except to the extent that such representations and warranties relate to an earlier date) and (b) it is in compliance with the terms and conditions of the Credit Agreement and no Default or Event of Default has occurred and is continuing under the Credit Agreement or shall result after giving effect to this Amendment.

SECTION 4. MISCELLANEOUS.

- 4.1. Except as specifically amended herein, the Credit Agreement, including without limitation the Guarantees set forth in Section 11 thereof and the Notes issued pursuant to Section 1.9 thereof, shall continue in full force and effect in accordance with its original terms. Reference to this specific Amendment need not be made in the Credit Agreement, the Notes, or any other instrument or document executed in connection therewith, or in any certificate, letter or communication issued or made pursuant to or with respect to the Credit Agreement, any reference in any of such items to the Credit Agreement being sufficient to refer to the Credit Agreement as amended hereby.
- 4.2. The Borrower agrees to pay on demand all out of pocket costs and expenses of or incurred by the Administrative Agent in connection with the negotiation, preparation, execution and delivery of this Amendment, including the fees and expenses of counsel for the Administrative Agent.
- 4.3. This Amendment may be executed in any number of counterparts, and by the different parties on different counterpart signature pages, all of which taken together shall constitute one and the same agreement. Any of the parties hereto may execute this Amendment by signing any such counterpart and each of such counterparts shall for all purposes be deemed to be an original. Delivery of executed counterparts of this Amendment by telecopy or by e-mail transmission of an Adobe portable document format file (also known as a "PDF" file) shall be effective as an original. This Amendment shall be governed by the internal laws of the State of Illinois.

[SIGNATURE PAGES TO FOLLOW]

This Eleventh Amendment to Amended and Restated Credit Agreement is entered into as of the date and year first above written.

INTL FCSTONE FINANCIAL INC., as the Borrower

By /s/ William J. Dunaway Name William J. Dunaway

Title CFO

INTL FCSTONE, INC., as the Guarantor

By /s/ Bruce Fields Name Bruce Fields Title Group Treasurer

By /s/ William J. Dunaway Name William J. Dunaway

Title CFO

Accepted and agreed to.

BANK OF MONTREAL, as Administrative Agent

By /s/ Adam Tarr Name Adam Tarr Title Director

BMO HARRIS FINANCING, INC., as a Lender

By /s/ Adam Tarr Name Adam Tarr Title Director

[Signature Page to Eleventh Amendment to Amended and Restated Credit Agreement]

TWELFTH AMENDMENT TO AMENDED AND RESTATED CREDIT AGREEMENT

This Twelfth Amendment to Amended and Restated Credit Agreement (herein, the "Amendment") is entered into as of December 13, 2017, by and among INTL FCStone Financial Inc., a Florida corporation ("Borrower"), the Guarantors party to this Amendment, the financial institutions party to this Amendment, as lenders (the "Lenders"), and Bank of Montreal, as administrative agent (the "Administrative Agent").

PRELIMINARY STATEMENTS

- A. The Borrower, the Guarantors, the Lenders and the Administrative Agent entered into a certain Amended and Restated Credit Agreement dated as of June 21, 2010, as amended (the "Credit Agreement"). All capitalized terms used herein without definition shall have the same meanings herein as such terms have in the Credit Agreement.
- B. The Borrower has requested that the Lenders amend the Credit Agreement, and the Lenders are willing to do so under the terms and conditions set forth in this Amendment.

NOW, THEREFORE, for good and valuable consideration, the receipt and sufficiency of which is hereby acknowledged, the parties hereto agree as follows:

SECTION 1. AMENDMENT.

Subject to the satisfaction of the conditions precedent set forth in Section 2 below, the defined term "Holdings' Credit Facility" appearing in Section 5.1 of the Credit Agreement shall be amended and restated to read in its entirety as follows:

"Holdings' Credit Facility" means any secured revolving credit facility made available to Holdings and guaranteed by certain Subsidiaries of Holdings (whether by a guaranty delivered by the Subsidiaries and/or through a pledge of the Subsidiaries' assets), which such credit facility shall not exceed \$312 million in the aggregate at any one time.

SECTION 2. CONDITIONS PRECEDENT.

This Amendment shall become effective upon satisfaction of all of the following conditions precedent:

- 2.1. The Borrower, the Guarantors, the Lenders and the Administrative Agent shall have executed and delivered this Amendment.
- 2.2. Legal matters incident to the execution and delivery of this Amendment shall be satisfactory to the Administrative Agent and its counsel.

SECTION 3. REPRESENTATIONS.

In order to induce the Administrative Agent and the Lenders to execute and deliver this Amendment, the Borrower hereby represents to the Administrative Agent and the Lenders that as of the date hereof (a) the representations and warranties set forth in Section 6 of the Credit Agreement are and shall be and remain true and correct in all material respects (except to the extent that such representations and warranties relate to an earlier date) and (b) it is in compliance with the terms and conditions of the Credit Agreement and no Default or Event of Default has occurred and is continuing under the Credit Agreement or shall result after giving effect to this Amendment.

SECTION 4. MISCELLANEOUS.

- 4.1. Except as specifically amended herein, the Credit Agreement, including without limitation the Guarantees set forth in Section 11 thereof and the Notes issued pursuant to Section 1.9 thereof, shall continue in full force and effect in accordance with its original terms. Reference to this specific Amendment need not be made in the Credit Agreement, the Notes, or any other instrument or document executed in connection therewith, or in any certificate, letter or communication issued or made pursuant to or with respect to the Credit Agreement, any reference in any of such items to the Credit Agreement being sufficient to refer to the Credit Agreement as amended hereby.
- 4.2. The Borrower agrees to pay on demand all out of pocket costs and expenses of or incurred by the Administrative Agent in connection with the negotiation, preparation, execution and delivery of this Amendment, including the fees and expenses of counsel for the Administrative Agent.
- 4.3. This Amendment may be executed in any number of counterparts, and by the different parties on different counterpart signature pages, all of which taken together shall constitute one and the same agreement. Any of the parties hereto may execute this Amendment by signing any such counterpart and each of such counterparts shall for all purposes be deemed to be an original. Delivery of executed counterparts of this Amendment by telecopy or by e-mail transmission of an Adobe portable document format file (also known as a "PDF" file) shall be effective as an original. This Amendment shall be governed by the internal laws of the State of Illinois.

[SIGNATURE PAGES TO FOLLOW]

This Twelfth Amendment to Amended and Restated Credit Agreement is entered into as of the date and year first above written.

INTL FCSTONE FINANCIAL INC., as the Borrower

By /s/ William J. Dunaway Name William J. Dunaway

Title CFO

INTL FCSTONE, INC., as the Guarantor

By /s/ Sean O'Connor Name Sean O'Connor

Title CEO

By /s/ Bruce Fields Name Bruce Fields Title Group Treasurer

Accepted and agreed to.

BANK OF MONTREAL, as Administrative Agent

By /s/ Krupa Tantuwaya Name Krupa Tantuwaya Title Vice President

BMO HARRIS FINANCING, INC., as a Lender

By /s/ Krupa Tantuwaya Name Krupa Tantuwaya Title Vice President

[Signature Page to Twelfth Amendment to Amended and Restated Credit Agreement]

THIRD AMENDMENT TO AMENDED AND RESTATED CREDIT AGREEMENT

This Third Amendment to Amended and Restated Credit Agreement (herein, the "Amendment"), dated as of May 19, 2017 among FCSTONE MERCHANT SERVICES, LLC, a Delaware limited liability company (the "Borrower"), INTL FCSTONE INC., a Delaware corporation (the "Guarantor"), the financial institutions party hereto, as Lenders, and BANK OF MONTREAL, a Canadian chartered bank acting through its Chicago branch, as Administrative Agent for the Lenders (the "Administrative Agent").

PRELIMINARY STATEMENTS

- A. The Borrower, the Guarantor, the Lenders and the Administrative Agent entered into an Amended and Restated Credit Agreement dated as of March 15, 2016, as amended (the "Credit Agreement"). All capitalized terms used herein without definition shall have the same meanings herein as such terms have in the Credit Agreement.
- B. The Borrower has requested that the Lenders make certain amendments to the Credit Agreement, and the Lenders are willing to do so under the terms and conditions set forth in this Amendment.

NOW, THEREFORE, for good and valuable consideration, the receipt and sufficiency of which is hereby acknowledged, the parties hereto agree as follows:

SECTION 1. AMENDMENT.

Subject to the satisfaction of the conditions precedent set forth in Section 2 below, the Credit Agreement shall be and hereby is amended to incorporate the changes reflected on Exhibit A hereto.

SECTION 2. CONDITIONS.

- 2.1. Conditions Precedent. The effectiveness of this Amendment is subject to the satisfaction of all of the following conditions precedent:
- (a). Receipt by the Administrative Agent this Amendment duly executed by the Borrower, the Guarantor, and the Lenders;
- (b) if requested by any Lender, receipt by the Administrative Agent of Notes for such Lender duly executed by the Borrower dated the date hereof and otherwise in compliance with the provisions of Section 1.8 of the Credit Agreement;
- (c) receipt by the Administrative Agent of evidence satisfactory to it that Borrower has received at least \$30,000,000 in Holdings Subordinated Debt together with a subordination agreement relating to the Holdings Subordinated Debt duly executed by the Guarantor in form and substance acceptable to the Administrative Agent;
- (d) receipt by the Administrative Agent of resolutions of the Borrower's Board of Directors (or similar governing body) authorizing the execution, delivery and performance of this Amendment and the consummation of the transactions contemplated hereby, together with specimen signatures of the persons authorized to execute such documents on the behalf, all certified in each instance by its Secretary or Assistant Secretary;

- (e) receipt by the Administrative Agent of copies of the certificates of good standing for the Borrower and the Guarantor (dated no earlier than 30 days prior to the date hereof) from the office of the secretary of the state of its incorporation or organization and of each state in which it is qualified to do business as a foreign corporation or organization;
- (f) receipt by the Administrative Agent of financing statement, tax, and judgment lien search results against the Property of the Borrower and the Guarantor evidencing the absence of Liens on its Property except as permitted by the Credit Agreement;
- (g) receipt by the Administrative Agent of the favorable written opinion of counsel to the Borrower and the Guarantor, in form and substance satisfactory to the Administrative Agent;
- (h) no material adverse change in the business, condition (financial or otherwise), operations, performance, or Properties of the Borrower or the Guarantor shall have occurred since September 30, 2016;
- (i) receipt by the Administrative Agent of an upfront fee, for the ratable benefit of the Lenders, equal to .125% of the Commitments after giving effect to this Amendment; and
- (j) receipt by the Administrative Agent of such other agreements, instruments, documents, certificates, and opinions as the Administrative Agent may reasonably request.
- 2.2. Conditions Subsequent. Not later than 90 days after the effective date of this Amendment, the Borrower shall permit the Administrative Agent and its duly authorized representatives to conduct an audit on the Collateral in accordance with Section 8.6 of the Credit Agreement.

SECTION 3. REPRESENTATIONS.

- 3.1. In order to induce the Administrative Agent and the Lenders to execute and deliver this Amendment, the Borrower and the Guarantor hereby represents to the Administrative Agent and to the Lenders that as of the date hereof (a) the representations and warranties set forth in Section 6 of the Credit Agreement are and shall be and remain true and correct in all material respects (except to the extent that such representations and warranties relate to an earlier date) and (b) they are in compliance with the terms and conditions of the Credit Agreement and no Default or Event of Default has occurred and is continuing under the Credit Agreement or shall result after giving effect to this Amendment.
- 3.2. Since March 15, 2016, there has been no amendment, modification, supplement or restatement to the organizational documents (e.g., charter, certificate or articles of incorporation and by-laws, certificate or articles of association and operating agreement, partnership agreement, or other similar organizational documents) of the Borrower and the Guarantor, and such organizational documents are in full force and effect as of the date hereof.
- 3.2. The resolutions adopted by the Board of Director of the Guarantor by unanimous written consent effective as of February 8, 2016 in connection with the Credit Agreement has not been amended, modified, supplemented or revoked, and such consent remains in full force and effect on the date hereof.

SECTION 4. NEW LENDER.

- 4.1. Upon the effectiveness of this Amendment, HSBC Bank U.S.A., National Association (the "New Lender") (i) shall be deemed automatically to have become a party to the Credit Agreement and have all the rights and obligations of a "Lender" under the Credit Agreement as if it were an original signatory thereto and (ii) agrees to be bound by the terms and conditions set forth in the Credit Agreement as if it were an original signatory thereto.
- 4.2. The New Lender hereby confirms that it has received a copy of the Credit Agreement and the other Loan Documents and the exhibits related thereto, together with copies of the documents which were

required to be delivered under the Credit Agreement as a condition to the making of the Loans and other extensions of credit thereunder. The New Lender acknowledges and agrees that it has made and will continue to make, independently and without reliance upon the Administrative Agent or any other Lender and based on such documents and information as it has deemed appropriate, its own credit analysis and decisions relating to the Credit Agreement. The New Lender further acknowledges and agrees that the Administrative Agent has not made any representations or warranties about the credit worthiness of any Loan Party or any of its Subsidiaries or any other party to the Credit Agreement or any other Loan Document or with respect to the legality, validity, sufficiency or enforceability of the Credit Agreement or any other Loan Document or the value of any security therefor.

4.3. The New Lender has delivered to the Administrative Agent a completed

Administrative Questionnaire.

4.4. The New Lender has delivered to the Borrower and the Administrative Agent (or is delivering to the Borrower and the Administrative Agent concurrently herewith), as required, the tax forms referred to in Section 12.1 of the Credit Agreement.

SECTION 5. MISCELLANEOUS.

- 5.1. Except as specifically amended herein, the Credit Agreement shall continue in full force and effect in accordance with its original terms. Reference to this specific Amendment need not be made in the Credit Agreement, the Notes, or any other instrument or document executed in connection therewith, or in any certificate, letter or communication issued or made pursuant to or with respect to the Credit Agreement, any reference in any of such items to the Credit Agreement being sufficient to refer to the Credit Agreement, as amended by this Amendment.
- 5.2. The Borrower agrees to pay on demand all costs and expenses of or incurred by the Administrative Agent in connection with the negotiation, preparation, execution and delivery of this Amendment, including the fees and expenses of counsel for the Administrative Agent.
- 5.3. The Guarantor hereby agrees and confirms that its guaranty set forth in Section 11 of the Credit Agreement, and all obligations of the Guarantor thereunder, remains in full force and effect.
- 5.4. This Amendment may be executed in any number of counterparts, and by the different parties on different counterpart signature pages, all of which taken together shall constitute one and the same agreement. Any of the parties hereto may execute this Amendment by signing any such counterpart and each of such counterparts shall for all purposes be deemed to be an original. Delivery of a counterpart hereof by facsimile transmission or by e-mail transmission of an Adobe portable document format file (also known as a "PDF" file) shall be effective as delivery of a manually executed counterpart hereof. This Amendment shall be governed by, and construed in accordance with, the internal laws of the State of Illinois.

[SIGNATURE PAGE TO FOLLOW]

This Amendment to Credit Agreement is entered into as of the date and year first above written.

"BORROWER"

FCSTONE MERCHANT SERVICES, LLC

By /s/ William J. Dunaway Name William J. Dunaway

Title Treasurer

By /s/ Bruce Fields
Name Bruce Fields

Title Group Treasurer, INTL FCStone Inc.

"GUARANTOR"

INTL FCSTONE INC.

By /s/ William J. Dunaway Name William J. Dunaway

Title CFO

By /s/ Bruce Fields
Name Bruce Fields
Title Group Treasurer

By /s/ William J. Dunaway

Name William J. Dunaway

Title CFO

Accepted and agreed to.

BANK OF MONTREAL, CHICAGO BRANCH, as Administrative Agent, L/C Issuer and a Lender

By /s/ Krupa Tantuwaya Name Krupa Tantuwaya Title Vice President

COBANK, ACB, as a Lender

By /s/ Deino Sather Name Deino Sather

Title Regional Vice President

THE HUNTINGTON NATIONAL BANK, as a Lender

By /s/ John Weathers Name John Weathers

Title SVP, Portfolio Manager

HSBC BANK U.S.A. NATIONAL ASSOCIATION, as a Lender

By /s/ Sarah McClintock Name Sarah McClintock Title Senior Vice President

[Signature Page to Third Amendment to Credit Agreement]

FIFTH AMENDMENT TO CREDIT AGREEMENT

This FIFTH AMENDMENT TO CREDIT AGREEMENT (this "Amendment"), dated as of November 7, 2017 (the "Amendment Effective Date"), is by and among INTL FCSTONE LTD., a company formed under the laws of England and Wales with a registration number of 5616586 (the "Borrower"), the Guarantors party hereto, the Lenders party hereto and BANK OF AMERICA, N.A., as administrative agent (in such capacity, the "Administrative Agent"). Capitalized terms used herein and not otherwise defined herein shall have the meanings ascribed thereto in the Credit Agreement.

WITNESSETH

WHEREAS, the Borrower, the Subsidiary Guarantors of the Borrower from time to time party thereto, certain banks and financial institutions from time to time party thereto (the "Lenders") and the Administrative Agent are parties to that certain Credit Agreement dated as of November 15, 2013 (as amended, modified, extended, restated, replaced, or supplemented from time to time, the "Credit Agreement");

WHEREAS, the Borrower has requested that the Lenders amend certain provisions of and grant certain consents under the Credit Agreement; and

WHEREAS, the Lenders are willing to make such amendments to and grant such consents under the Credit Agreement, in accordance with and subject to the terms and conditions set forth herein.

NOW, THEREFORE, in consideration of the agreements hereinafter set forth, and for other good and valuable consideration, the receipt and adequacy of which are hereby acknowledged, the parties hereto agree as follows:

ARTICLE I

AMENDMENTS TO AND CONSENTS UNDER CREDIT AGREEMENT

1.1 The following definitions set forth in Section 1.01 of the Credit Agreement are hereby amended and restated in their entirety to read as follows:

"Arranger" means Merrill Lynch, Pierce, Fenner & Smith Incorporated (or any other registered broker-dealer wholly-owned by Bank of America Corporation to which all or substantially all of Bank of America Corporation's or any of its subsidiaries' investment banking, commercial lending services or related businesses may be transferred following the date of this Agreement), in its capacity as sole lead arranger and sole bookrunner.

"Loan Notice" means a notice of Borrowing which shall be substantially in the form of Exhibit E or such other form as may be approved by the Administrative Agent (including any form on an electronic platform or electronic transmission system as shall be approved by the Administrative Agent), appropriately completed and signed by a Responsible Officer of the Borrower.

"Responsible Officer" means, with respect to any Loan Party or the Parent, as the case may be, the chief executive officer, president, chief financial officer, treasurer, assistant treasurer or controller of such Loan Party and solely for purposes of the delivery of incumbency certificates pursuant to Section 4.01, the secretary or any assistant secretary of such Loan Party and, solely for purposes of notices given pursuant to Article II, any other officer or employee of the applicable Loan Party or the Parent so designated by any of the foregoing officers in a notice to the

Administrative Agent or any other officer or employee of the applicable Loan Party or the Parent designated in or pursuant to an agreement between the applicable Loan Party or the Parent, as applicable, and the Administrative Agent. Any document delivered hereunder that is signed by a Responsible Officer of a Loan Party or the Parent shall be conclusively presumed to have been authorized by all necessary corporate, partnership and/or other action on the part of such Loan Party or the Parent and such Responsible Officer shall be conclusively presumed to have acted on behalf of such Loan Party or the Parent. To the extent requested by the Administrative Agent, each Responsible Officer will provide an incumbency certificate, in form and substance satisfactory to the Administrative Agent.

- 1.2 The definition of "Maturity Date" set forth in Section 1.01 of the Credit Agreement is hereby amended to change the date referenced therein from "October 17, 2017" to "November 7, 2018".
- 1.3 The following definition of "Notice of Loan Prepayment" is hereby added to Section 1.01 of the Credit Agreement in the appropriate alphabetical order to read as follows:

"Notice of Loan Prepayment" means a notice of prepayment with respect to a Loan, which shall be substantially in the form of Exhibit I or such other form as may be approved by the Administrative Agent (including any form on an electronic platform or electronic transmission system as shall be approved by the Administrative Agent), appropriately completed and signed by a Responsible Officer of the Borrower.

- 1.4 Section 2.02(a) of the Credit Agreement is hereby amended and restated in its entirety to read as follows:
- (a) Notice of Borrowing. Each Borrowing shall be made upon the Borrower's irrevocable notice to the Administrative Agent, which may be given by telephone, electronic mail or Loan Notice; provided that any telephonic or electronic mail notice must be confirmed promptly by delivery to the Administrative Agent of a Loan Notice. Each such notice must be received by the Administrative Agent between 8:00 a.m. and 6:00 p.m. (London, England time) on the requested date of any Borrowing. Each Borrowing shall be in a principal amount of \$500,000 or a whole multiple of \$100,000 in excess thereof. Each Loan Notice shall specify (A) the requested date of the Borrowing (which shall be a Business Day in London, England) and (B) the principal amount of Loans to be borrowed.
- 1.5 The first sentence in Section 2.03(a) of the Credit Agreement is hereby amended and restated in its entirety to read as follows:

The Borrower may, upon notice to the Administrative Agent pursuant to delivery to the Administrative Agent of a Notice of Loan Prepayment, at any time or from time to time voluntarily prepay the Loans in whole or in part without premium or penalty; provided that (A) such notice must be received by the Administrative Agent not later than 1 1:00 a.m. on the date of prepayment and (B) any prepayment shall be in a principal amount of \$500,000 or a whole multiple of \$100,000 in excess thereof or, in each case, if less, the entire principal amount thereof then outstanding.

- 1.6 A new Section 5.25 is hereby added to the Credit Agreement to read as follows:
- 5.25 No Plan Assets. The Borrower represents that, as of November 7, 2017 and throughout the term of this Agreement, no Borrower or Guarantor is (1) an employee benefit plan subject to Title I of ERISA, (2) a plan or account subject to Section 4975 of the Code; (3) an entity deemed to hold "plan assets" of any such plans or accounts for purposes of ERISA or the Code; or (4) a "governmental plan" within the meaning of ERISA.

- 1.7 Section 7.16 of the Credit Agreement is hereby amended and restated in its entirety to read as follows:
 - 7.16 Consolidated Tangible Net Worth.

The Consolidated Tangible Net Worth be less than \$125,000,000 at any time, as reported on each Compliance Certificate in accordance with Section 6.02(a).

- 1.8 Section 11.17 of the Credit Agreement is hereby amended and restated in its entirety to read as follows:
- 11.17 Electronic Execution.

The words "delivery," "execute," "execution," "signed," "signature," and words of like import in any Loan Document or any other document executed in connection herewith shall be deemed to include electronic signatures, the electronic matching of assignment terms and contract formations on electronic platforms approved by the Administrative Agent, or the keeping of records in electronic form, each of which shall be of the same legal effect, validity or enforceability as a manually executed signature, physical delivery thereof or the use of a paper-based recordkeeping system, as the case may be, to the extent and as provided for in any applicable Law, including the Federal Electronic Signatures in Global and National Commerce Act, the New York State Electronic Signatures and Records Act, or any other similar state laws based on the Uniform Electronic Transactions Act; provided that notwithstanding anything contained herein to the contrary the Administrative Agent is under no obligation to agree to accept electronic signatures in any form or in any format unless expressly agreed to by the Administrative Agent pursuant to procedures approved by it; provided further without limiting the foregoing, upon the request of the Administrative Agent, any electronic signature shall be promptly followed by such manually executed counterpart.

1.8 A new Exhibit I is hereby added to the Credit Agreement in the form of Exhibit I attached hereto.

ARTICLE II

CONDITIONS TO EFFECTIVENESS

- 2.1 Closing Conditions. This Amendment shall become effective on the date hereof upon the Administrative Agent receiving the following:
- (a) a copy of this Amendment duly executed by each of the Loan Parties and the Parent, the Lenders and the Administrative Agent; and
 - (b) for the account of the Lenders, the upfront fee equal to 0.30% per annum of the Aggregate Commitments as required by Section 2.07(a) of the Credit Agreement.

ARTICLE III

MISCELLANEOUS

3.1 Amended Terms. On and after the Amendment Effective Date, all references to the Credit Agreement in each of the Loan Documents shall hereafter mean the Credit Agreement as amended by this Amendment. Except as specifically amended hereby or otherwise agreed, the Credit Agreement is hereby ratified and confirmed and shall remain in full force and effect according to its terms.

- 3.2 Representations and Warranties of Loan Parties. Each of the Loan Parties and the Parent represents and warrants as follows:
 - (a) It has taken all necessary action to authorize the execution, delivery and performance of this Amendment.
 - (b) This Amendment has been duly executed and delivered by such Person and constitutes such Person's legal, valid and binding obligation, enforceable in accordance with its terms, except as such enforceability may be subject to (i) bankruptcy, insolvency, reorganization, fraudulent conveyance or transfer, moratorium or similar laws affecting creditors' rights generally and (ii) general principles of equity (regardless of whether such enforceability is considered in a proceeding at law or in equity).
 - (c) No consent, approval, authorization or order of, or filing, registration or qualification with, any court or governmental authority or third party is required in connection with the execution, delivery or performance by such Person of this Amendment.
 - (d) The representations and warranties set forth in Article V of the Credit Agreement and in any other Loan Document are true and correct as of the date hereof (with all applicable materiality standards and except for those which expressly relate to an earlier date).
 - (e) After giving effect to this Amendment, no event has occurred and is continuing which constitutes a Default or an Event of Default.
 - (f) The Obligations are not reduced or modified by this Amendment and are not subject to any offsets, defenses or counterclaims.
- 3.3 Reaffirmation of Obligations. Each Loan Party and the Parent hereby ratifies the Credit Agreement and each other Loan Document to which they are party and acknowledges and reaffirms (a) that it is bound by all terms of the Credit Agreement and the other Loan Documents applicable to it and (b) that it is responsible for the observance and full performance of its respective Obligations.
 - 3.4 Loan Document. This Amendment shall constitute a Loan Document under the terms of the Credit Agreement.
- 3.5 Expenses. The Borrower agrees to pay all reasonable costs and expenses of the Administrative Agent in connection with the preparation, execution and delivery of this Amendment, including without limitation the reasonable fees and expenses of the Administrative Agent's legal counsel.
- 3.6 Further Assurances. The Loan Parties and the Parent agree to promptly take such action, upon the request of the Administrative Agent, as is necessary to carry out the intent of this Amendment.
- 3.7 Entirety. This Amendment and the other Loan Documents embody the entire agreement among the parties hereto and supersede all prior agreements and understandings, oral or written, if any, relating to the subject matter hereof.
- 3.8 Counterparts; Telecom. This Amendment may be executed in any number of counterparts, each of which when so executed and delivered shall be an original, but all of which shall constitute one and the same instrument. Delivery of an executed counterpart of a signature page of this Amendment or any other document required to be delivered hereunder, by fax transmission or e-mail transmission (e.g. "pdf" or "tif") shall be effective as delivery of a manually executed counterpart of this Agreement. Without limiting the foregoing, upon the request of any party, such fax transmission or e-mail transmission shall be promptly followed by such manually executed counterpart.
- 3.9 No Actions, Claims, Etc. As of the date hereof, each of the Loan Parties and the Parent hereby acknowledges and confirms that it has no knowledge of any actions, causes of action, claims, demands, damages and liabilities of whatever kind or nature, in law or in equity, against the Administrative Agent, the

Lenders, or the Administrative Agent's or the Lenders' respective officers, employees, representatives, agents, counsel or directors arising from any action by such Persons, or failure of such Persons to act under the Credit Agreement on or prior to the date hereof.

- 3.10 GOVERNING LAW. THIS AMENDMENT SHALL BE GOVERNED BY, AND SHALL BE CONSTRUED AND ENFORCED IN ACCORDANCE WITH THE LAWS OF THE STATE OF NEW YORK.
- 3.11 Successors and Assigns. This Amendment shall be binding upon and inure to the benefit of the parties hereto and their respective successors and assigns.
- 3.12 Consent to Jurisdiction; Service of Process; Waiver of Jury Trial. The jurisdiction, service of process and waiver of jury trial provisions set forth in Sections 11.14 and 11.15 of the Credit Agreement are hereby incorporated by reference, mutatis mutandis.

[REMAINDER OF PAGE INTENTIONALLY LEFT BLANK]

Each of the parties hereto has caused a counterpart of this Agreement to be duly executed and delivered as of the date first above written.

BORROWER: INTL FCSTONE LTD.,

a company formed under the laws of England and Wales with a registration number of

5616586

By: /s/ Stephen Bailey
Name: Stephen Bailey
Title Chick Fit and Officers

Title: Chief Financial Officer

By: /s/ Catherine Odigie Name: Catherine Odigie Title: Company Secretary

GUARANTORS: INTL FCSTONE INC.,

a Delaware corporation

By: /s/ Bruce Fields
Name: Bruce Fields
Title: Group Treasurer

By: /s/ William J. Dunaway Name: William J. Dunaway

Title: CFO

ADMINISTRATIVE AGENT: BANK OF AMERICA, N.A.,

in its capacity as Administrative Agent

By: /s/ Michael Brannan Name: Michael Brannan Title: Sr. Vice President

LENDER: BANK OF AMERICA, N.A.,

in its capacity as Lender

By: /s/ Michael Brannan Name: Michael Brannan Title: Sr. Vice President

Iowa, US

SUBSIDIARIES OF THE REGISTRANT

Name	Place of Incorporation
FCC Futures, Inc.	Iowa, US
FCStone Commodity Services (Europe) Ltd	Ireland
FCStone do Brazil Ltda.	Brazil
FCStone Group, Inc.	Delaware
FCStone Merchant Services, LLC	Delaware, US
FCStone Paraguay S.R.L.	Paraguay
Gainvest Asset Management Ltd.	British Virgin Islands
Gainvest Uruguay Asset Management S.A.	Uruguay
INTL Advisory Consultants Inc.	Delaware, US
INTL Asia Pte. Ltd.	Singapore
INTL Capital S.A.	Argentina
INTL CIBSA S.A.	Argentina
INTL Custody & Clearing Solutions Inc.	Delaware, US
INTL FCStone Assets, Inc.	Florida, US
INTL FCStone Banco de Cambio S.A.	Brazil
INTL FCStone (BVI) Limited	British Virgin Islands
INTL FCStone Capital Assessoria Financeira Ltda.	Brazil
INTL FCStone Commodities DMCC	Dubai, United Arab Emirates
INTL FCStone de Mexico, S. de R.L. de C.V.	Mexico
INTL FCStone DTVM Ltda.	Brazil
INTL FCStone Financial Inc.	Florida, US
INTL FCStone (HK) Ltd.	Hong Kong
INTL FCStone Ltd	United Kingdom
INTL FCStone Markets, LLC	Iowa, US
INTL FCStone (Netherlands) B.V.	The Netherlands
INTL FCStone Nigeria Ltd	Nigeria
INTL FCStone Pte. Ltd.	Singapore
INTL FCStone Pty Ltd	Australia
INTL FCStone S.A.	Argentina
INTL FCStone (Shanghai) Trading Co., Ltd	China
INTL Gainvest S.A.	Argentina
INTL Netherlands B.V.	The Netherlands
INTL Participacoes Ltda.	Brazil
SA Stone Investment Advisors Inc.	Delaware, US
SA Stone Wealth Management Inc.	Delaware, US

Westown Commodities, LLC

Consent of Independent Registered Public Accounting Firm

The Board of Directors INTL FCStone Inc.:

We consent to the incorporation by reference in the registration statements (Nos. 333-117544, 333-137992, 333-144719, 333-152461, 333-186704, and 333-209912 on Form S-3 and Nos. 333-108332, 333-142262, 333-196413, 333-197773, and 333-216538 on Form S-8) of INTL FCStone Inc. of our reports dated December 14, 2017, with respect to the consolidated balance sheets of INTL FCStone Inc. and subsidiaries as of September 30, 2017 and 2016, and the related consolidated statements of income, comprehensive income, cash flows, and stockholders' equity for each of the years in the three-year period ended September 30, 2017, and the related financial statement schedule, and the effectiveness of internal control over financial reporting as of September 30, 2017, which reports appear in the September 30, 2017 annual report on Form 10-K of INTL FCStone Inc.

Our report dated December 14, 2017, on the effectiveness of internal control over financial reporting as of September 30, 2017, expresses our opinion that INTL FCStone Inc. did not maintain effective internal control over financial reporting as of September 30, 2017 because of the effect of material weaknesses on the achievement of the objectives of the control criteria and contains an explanatory paragraph that states management concluded that there were material weaknesses that were identified and included in management's assessment as INTL FCStone Inc. did not:

- Design, conduct, and document an effective continuous risk assessment process related to new business lines, specifically at one of INTL FCStone Inc.'s Singapore subsidiaries, to identify, analyze and monitor risks impacting financial reporting, and implement business process level controls and monitoring activities that are responsive to those risks.
- Design and operate effective process level controls related to physical coal trading activities in INTL FCStone Inc.'s Singapore subsidiary, INTL Asia Pte. Ltd., specifically, INTL FCStone Inc. did not:
 - Design and operate controls over the existence of physical commodities inventory.
 - Design and operate controls over the completeness, existence, accuracy, and valuation of amounts due to be reimbursed by an INTL Asia
 Pte. Ltd. supplier, including demurrage and other fees related to physical coal business activities, which are recorded within deposits with and receivables from broker-dealers, clearing organizations and counterparties, net.
 - Establish appropriate segregation of duties within the purchasing, accounts payable and cash disbursements process.

/s/ KPMG LLP

Kansas City, Missouri December 14, 2017

SECTION 302 CERTIFICATION

I, Sean M. O'Connor, certify that:

- 1. I have reviewed this Annual Report on Form 10-K of INTL FCStone Inc.;
- Based on my knowledge, this report does not contain any untrue statement of a material fact or omit to state a material fact necessary to make the statements made, in light of the circumstances under which such statements were made, not misleading with respect to the period covered by this report;
- 3. Based on my knowledge, the financial statements, and other financial information included in this report, fairly present in all material respects the financial condition, results of operations and cash flows of the registrant as of, and for, the periods presented in this report;
- 4. The registrant's other certifying officer and I are responsible for establishing and maintaining disclosure controls and procedures (as defined in Exchange Act Rules 13a-15(e) and 15d-15(e)) and internal control over financial reporting (as defined in Exchange Act Rules 13a-15(f) and 15d-15(f)) for the registrant and have:
 - (a) Designed such disclosure controls and procedures, or caused such disclosure controls and procedures to be designed under our supervision, to ensure that material information relating to the registrant, including its consolidated subsidiaries, is made known to us by others within those entities, particularly during the period in which this report is being prepared;
 - (b) Designed such internal control over financial reporting, or caused such internal control over financial reporting to be designed under our supervision, to provide reasonable assurance regarding the reliability of financial reporting and the preparation of financial statements for external purposes in accordance with generally accepted accounting principles;
 - (c) Evaluated the effectiveness of the registrant's disclosure controls and procedures and presented in this report our conclusions about the effectiveness of the disclosure controls and procedures, as of the end of the period covered by this report based on such evaluation; and
 - (d) Disclosed in this report any change in the registrant's internal control over financial reporting that occurred during the registrant's most recent fiscal quarter that has materially affected, or is reasonably likely to materially affect, the registrant's internal control over financial reporting; and
- 5. The registrant's other certifying officer and I have disclosed, based on our most recent evaluation of internal control over financial reporting, to the registrant's auditors and the audit committee of the registrant's board of directors (or persons performing the equivalent functions):
 - (a) All significant deficiencies and material weaknesses in the design or operation of internal control over financial reporting which are reasonably likely to adversely affect the registrant's ability to record, process, summarize and report financial information; and
 - (b) Any fraud, whether or not material, that involves management or other employees who have a significant role in the registrant's internal control over financial reporting.

Date: December 14, 2017

/s/ SEAN M. O'CONNOR

Sean M. O'Connor Chief Executive Officer

SECTION 302 CERTIFICATION

I, William J. Dunaway certify that:

- 1. I have reviewed this Annual Report on Form 10-K of INTL FCStone Inc.;
- 2. Based on my knowledge, this report does not contain any untrue statement of a material fact or omit to state a material fact necessary to make the statements made, in light of the circumstances under which such statements were made, not misleading with respect to the period covered by this report;
- 3. Based on my knowledge, the financial statements, and other financial information included in this report, fairly present in all material respects the financial condition, results of operations and cash flows of the registrant as of, and for, the periods presented in this report;
- 4. The registrant's other certifying officer and I are responsible for establishing and maintaining disclosure controls and procedures (as defined in Exchange Act Rules 13a-15(e) and 15d-15(e)) and internal control over financial reporting (as defined in Exchange Act Rules 13a-15(f) and 15d-15(f)) for the registrant and have:
 - (a) Designed such disclosure controls and procedures, or caused such disclosure controls and procedures to be designed under our supervision, to ensure that material information relating to the registrant, including its consolidated subsidiaries, is made known to us by others within those entities, particularly during the period in which this report is being prepared;
 - (b) Designed such internal control over financial reporting, or caused such internal control over financial reporting to be designed under our supervision, to provide reasonable assurance regarding the reliability of financial reporting and the preparation of financial statements for external purposes in accordance with generally accepted accounting principles;
 - (c) Evaluated the effectiveness of the registrant's disclosure controls and procedures and presented in this report our conclusions about the effectiveness of the disclosure controls and procedures, as of the end of the period covered by this report based on such evaluation; and
 - (d) Disclosed in this report any change in the registrant's internal control over financial reporting that occurred during the registrant's most recent fiscal quarter that has materially affected, or is reasonably likely to materially affect, the registrant's internal control over financial reporting; and
- 5. The registrant's other certifying officer and I have disclosed, based on our most recent evaluation of internal control over financial reporting, to the registrant's auditors and the audit committee of the registrant's board of directors (or persons performing the equivalent functions):
 - (a) All significant deficiencies and material weaknesses in the design or operation of internal control over financial reporting which are reasonably likely to adversely affect the registrant's ability to record, process, summarize and report financial information; and
 - (b) Any fraud, whether or not material, that involves management or other employees who have a significant role in the registrant's internal control over financial reporting.

Date: December 14, 2017

/s/ WILLIAM J. DUNAWAY

William J. Dunaway Chief Financial Officer

CERTIFICATION PURSUANT TO 18 U.S.C. SECTION 1350, AS ADOPTED PURSUANT TO SECTION 906 OF THE SARBANES-OXLEY ACT OF 2002

In connection with the Annual Report of INTL FCStone Inc. (the Company) on Form 10-K for the period ended September 30, 2017 as filed with the Securities and Exchange Commission on the date hereof (the Report), I, Sean M. O'Connor, Chief Executive Officer of the Company, certify, pursuant to 18 U.S.C. § 1350, as adopted pursuant to § 906 of the Sarbanes-Oxley Act of 2002, that to the best of my knowledge:

- (1) The Report fully complies with the requirements of section 13(a) or 15(d) of the Securities Exchange Act of 1934; and
- (2) The information contained in the Report fairly presents, in all material respects, the financial condition and results of operations of the Company.

Dated: December 14, 2017

/s/ SEAN M. O'CONNOR

Sean M. O'Connor

Chief Executive Officer

A signed original of this written statement required by Section 906 or other document authenticating, acknowledging or otherwise adopting the signature that appears in typed form within the electronic version of this written statement required by Section 906, has been provided to INTL FCStone Inc. and will be retained by INTL FCStone Inc. and furnished to the Securities and Exchange Commission or its staff upon request.

CERTIFICATION PURSUANT TO 18 U.S.C. SECTION 1350, AS ADOPTED PURSUANT TO SECTION 906 OF THE SARBANES-OXLEY ACT OF 2002

In connection with the Annual Report of INTL FCStone Inc. (the Company) on Form 10-K for the period ended September 30, 2017 as filed with the Securities and Exchange Commission on the date hereof (the Report), I, William J. Dunaway, Chief Financial Officer of the Company, certify, pursuant to 18 U.S.C. § 1350, as adopted pursuant to § 906 of the Sarbanes-Oxley Act of 2002, that to the best of my knowledge:

- (1) The Report fully complies with the requirements of section 13(a) or 15(d) of the Securities Exchange Act of 1934; and
- (2) The information contained in the Report fairly presents, in all material respects, the financial condition and results of operations of the Company.

Dated: December 14, 2017

/s/ WILLIAM J. DUNAWAY

William J. Dunaway

Chief Financial Officer

A signed original of this written statement required by Section 906 or other document authenticating, acknowledging or otherwise adopting the signature that appears in typed form within the electronic version of this written statement required by Section 906, has been provided to INTL FCStone Inc. and will be retained by INTL FCStone Inc. and furnished to the Securities and Exchange Commission or its staff upon request.